

# PERSON COUNTY COMMUNITY HEALTH ASSESSMENT March 2023



# **TABLE OF CONTENTS**

Acknowledgments	6
Executive Summary	7
Vision Statement	7
Leadership	7
Collaborators	7
Contracted Services	8
Theoretical Framework/Model	8
Collaborative Process Summary	8
Key Findings	9
Person County Populations at Risk for Poor Health Outcomes	11
Person County Health Priorities	11
Next Steps	
The Community Health Assessment Process	13
Overview	13
Process	14
Data Collection Process	14
General Demographics	17
County Description and History	17
Demographics	18
Other Populations of Note	20
Economic Stability	21
Income	21
Employment	21
Living Wage	22
Poverty	23
Housing	24
Housing Adequacy	25
Community Health Survey: Income and Housing	25
Internet Access	26
Education Access & Quality	26
Educational Attainment	26

Early Childhood	26
Primary and Secondary Education	26
Social and Community Context	28
Crime and Safety	28
Juvenile Crime	28
Sexual Assault and Domestic Violence	29
Child Maltreatment	29
Community Health Survey: Adverse Childhood Experiences	30
Family and Social Support	31
Environmental Context	31
Air Quality Index	31
Toxic Chemical Releases	31
Drinking Water Systems	32
Solid Waste Disposal	32
Access to Healthy Food & Places	32
Transportation	33
Health Status	34
Maternal and Infant Health	34
Pregnancy Rates	34
Pregnancy Risk Factors	35
Birth Outcomes	36
Life Expectancy and Leading Causes of Death	37
Life Expectancy	37
Leading Causes of Death	38
Cancer	42
Morbidity and Chronic Disease	44
Diabetes	44
Overweight and Obesity	44
Chronic Diseases	45
Physical Activity	46
Tobacco Use	46
Communicable Diseases	46
Mental Health	46

Substance Use	47
COVID-19 Pandemic	49
Health Resources	51
Health Insurance	51
Health Care Providers	52
Health Care Facilities	53
Hospital	53
Emergency Department Utilization	53
PMH Inpatient Hospitalization Utilization	54
Health Department	55
Federally Qualified Health Center	55
Emergency Medical Services	55
School Health	56
Long-Term Care Facilities	56
Home Care, Home Health and Hospice Services	56
Mental Health Services Providers and Service Facilities	56
Other Healthcare Resources	57
2-1-1 Calls	57
Person County Progress toward Healthy NC 2030 Goals	60
Community Priorities	61
Priority Selection Process	61
Priorities	63
Priority 1: Overweight/Obesity	63
Health Indicators	63
Specific Populations at Risk	64
Health Resources Available Addressing Overweight/Obesity	65
Priority 2: Substance Abuse	66
Health Indicators	66
Specific Populations at Risk	67
Health Resources Available Addressing Substance Abuse	68
Health Resources Needed to Address Priorities	69
Next Steps	69
References	71

2022 Person Count	y CHA Appendices	79
Appendix 1:	Glossary of Abbreviations and Health Data Definitions	
Appendix 2:	Community Health Survey Instrument	
Appendix 3:	Consultant's Presentation	
Appendix 4:	Priority Setting Survey	

# ACKNOWLEDGMENTS

This document would not have been possible without the cooperation of the Person County Community Health Assessment Team. This team assisted with the development, distribution, and collection of the community health survey. They also assisted with the collection of additional local data. Team members served as liaisons to other community partners. Their input and expertise were also provided throughout other phases of the community health assessment process. Members of the 2022 Person County Community Health Assessment Team included:

- Jennifer Brown (Family & Consumer Science Agent, NC Cooperative Extension)
- Froncello Bumpass (Public Housing Manager, Roxboro Housing Authority)
- Elliot Clark (Regional Director of Community Relations, Vaya Health)
- Janet Clayton (Health Director, Person County Health Department)
- LeighAnn Creson (Quality Assurance Specialist, Person County Health Department)
- Jennifer Daye (Outreach/Marketing Coordinator, Person Family Medical Center, Inc.)
- Kelly Foti (Executive Director, Person County Partnership for Children)
- Ollie Jeffers (Community Volunteer)
- Richard Johnson (Public Health Educator, Person County Health Department)
- Beverly Murphy (Vice President of Administrative Services/CFO, Piedmont Community College)
- Ed Priestaf (Pastor, Long Memorial United Methodist Church)
- Tracy Scruggs (Director of Teacher Support & Public Information, Person County Schools)
- Paola Stone (Foreign Language Interpreter, Person County Health Department)
- Tammy Tuck (Director, Growth & Outreach, Person Memorial Hospital)

Thank you also to our community for completing surveys and contributing information in other ways.

Independent public health consultant Annika Pfaender provided secondary data collection and analysis, primary data analysis, and report development services for this CHA process.

The community health assessment process, source document, and final report were made possible by financial contributions from the Person County Health Department.

# **EXECUTIVE SUMMARY**

### VISION STATEMENT

To assess where we are, to know where we need to be, and to meet the needs of our community.

### **LEADERSHIP**

The Person County Health Department coordinated the 2022 Community Health Assessment (CHA) process with a CHA Team and support from an independent consultant. In larger counties, where community partners are more plentiful and not as frequently exhausted by service on multiple committees, it may be more feasible to establish both an advisory group and a work group for the CHA process. However, this is not reality for most small, rural counties such as Person County. Therefore, one CHA Team was formed that served simultaneously in advisory and working capacities.

CHA Team Members (members of Healthy Personians marked with an asterisk)			
Name	Agency		
Jennifer Brown*	NC Cooperative Extension, Family & Consumer Science Agent		
Froncello Bumpass	Roxboro Housing Authority, Public Housing Manager		
Elliot Clark	Vaya Health, Regional Director of Community Relations		
Janet Clayton*	Person County Health Department, Health Director		
LeighAnn Creson*	Person County Health Department, Quality Assurance Specialist		
Jennifer Daye*	Person Family Medical Center, Inc, Outreach/Marketing Coordinator		
Kelly Foti*	Person County Partnership for Children, Executive Director		
Ollie Jeffers*	Community Volunteer		
Richard Johnson*	Person County Health Department, Public Health Educator		
Beverly Murphy*	Piedmont Community College, Vice President of Administrative Services/CFO		
Ed Priestaf	Long Memorial United Methodist Church, Pastor		
Tracy Scruggs	Person County Schools, Director of Teacher Support & Public Information		
Paola Stone*	Person County Health Department, Foreign Language Interpreter		
Tammy Tuck*	Person Memorial Hospital, Director, Growth & Outreach		

# COLLABORATORS

Collaboration between Person County Health Department, the Public Health Consultant, and local partners made this assessment possible. Many partners spent numerous hours attending team meetings, collecting local data, promoting, and distributing both the initial community health survey and then later the priority setting survey, and assisting LeighAnn Creson, the Project Facilitator, in various ways. A collective list of the key partners in the 2022 CHA process in Person County includes:

Collaborating Agencies	Number of Partners
Public Health Agency	4
Hospital/Health Care-related agencies	2

Behavioral Health services (including substance abuse)	1
Dental Health Providers	0
EMS Provider	0
Educational (including public school system)	2
Public Housing Authority	1
Faith Organizations	1
Community Organization (advocacy, senior center, food banks,	2
transportation etc.)	
Social Services	0
Local government	0
Food banks	0
NC Cooperative Extension	1
Public Safety	0
Public Library	0
Chamber of Commerce	0

## **CONTRACTED SERVICES**

Our county received support from Annika Pfaender, independent public health consultant, for the 2022 CHA. In partnership with staff from the Person County Health Department, she assisted in the development of a community health survey instrument and conducted the survey analysis; gathered secondary data from public domain sources; compiled data provided by local sources; analyzed de-identified data provided by the local hospital; prepared a summary presentation of secondary and primary data findings to be disseminated as part of the prioritization process; and prepared this document.

# THEORETICAL FRAMEWORK/MODEL

The Ecological Model was used as a framework throughout the process of developing the 2022 Person County Community Health Assessment. The Ecological Model addresses the interaction between, and interdependence of, factors within and across all levels of a health issue. This model recognizes multiple levels of influence on health behaviors, including individual factors, interpersonal factors, institutional and organizational factors, community factors, and public policy factors all across the continuum of care.

# COLLABORATIVE PROCESS SUMMARY

Locally, our approach to the community health needs assessment process is community-wide and multi-faceted. Our county included community input and engagement through: (1) Partnership in conducting the CHA process; (2) Through primary data (survey) collection efforts; (3) Through secondary data collected from community partners; (4) In the identification and prioritization of health issues. Community engagement will remain a focus as we move forward to the collaborative action planning phase of the community health improvement process. Partners and

stakeholders with current efforts or interests related to priority health issues will continue to be engaged. We also plan to collaborate with our partners to help assure programs and strategies in our community are developed and implemented with community members and partners.

The collaborative process began in March 2022 with the development of the community health survey. The CHA Team met through June and resumed meeting in October. The prioritization process took place in November and December 2022 and this CHA report will be available to community partners and the public after March 6, 2023.

### **KEY FINDINGS**

Person County is a land-locked county located in the Piedmont Region of north-central NC and is part of the Durham-Chapel Hill Metropolitan Statistical Area. As part of the metropolitan area, it is home to workers who often commute to lucrative jobs in Durham, Orange, and Wake counties. It was home to an estimated 39,500 people in 2020 and is diverse in proportions similar to the state as a whole: 67% white, 25% black/African American, and 4% Hispanic.

A noteworthy aspect of the Person County population is its age. The median age in the county is 43.6 years, nearly five years "older" than the population of NC as a whole. The population of citizens over the age of 65 is projected to grow 23% by 2050 while the total population of the county is projected to remain level. It will be critical for the community to monitor the growth of this population to address its needs, since this segment of the population tends to consume health and human services at higher rates.

Although the economy of Person County includes a variety of jobs in electrical, textile, administrative, manufacturing, aerodynamics, food processing, aluminum, and paper products, 18% of the county's workers are employed in retail trade, a low-paying sector with many part-time employees and limited benefits. The average weekly wage across all sectors in 2021 was \$930, \$350 lower than the state average. Despite the relatively lower weekly wages, median family and household incomes rose steadily between 2015 and 2020. While unemployment increased abruptly in 2020 due to the Coronavirus (COVID-19) it had fallen to 4.1 by June 2022. The impacts of inflation, supply chain disruptions, and nationally rising housing prices are not yet reflected in the economic data examined as part of this CHA.

Despite an economy that is improving nationally and locally, poverty remains significant in Person County, especially among minorities and children. The overall 100% poverty rate in Person County in 2020 was 16.3%, higher than in NC as a whole. However, 23% of African American's were living in poverty, the rate among American Indian/Alaska Natives was 38.4%, and the rate among Hispanic/Latinos was even

higher at 58.4%. Among children in the county under the age of 5, the poverty rate was 33% in 2020.

Poverty can diminish all aspects of quality of life including health. The population in poverty is even more at risk for poor health outcomes if its members do not have health insurance. In 2020, an estimated 12% of the Person County population between ages 0-64 lacked health insurance of any kind. Children ages 0-18 fared better, with only 6% uninsured, due largely to increasing numbers of individuals enrolling in Medicaid and NC Health Choice.

Even with health insurance coverage, the cost of healthcare remains a leading concern among Person County residents. High costs and inadequate insurance coverage were the most common barriers reported by community health survey respondents who could not get needed dental care or prescription medications in the past year. With healthcare provider-to-population ratios that are lower compared to NC, it is not surprising that the most common reason respondents couldn't access necessary medical care was that it took too long to get an appointment. The aging of the healthcare workforce will only exacerbate access issues: 23% of physicians and 40% of dentists in Person County were over the age of 65 in 2021.

# Health in Person County

Life expectancy in Person County has not changed much in 30 years. For a person born in 2018-2020, the overall life expectancy was 75.9 years, compared to 75.5 years for a person born in 1990-1992. The most significant improvement occurred among males, for whom life expectancy improved from 70.6 years in 1990-1992 to 72.9 years in 2018-2020. Unfortunately, life expectancy for females decreased from 80.4 years in 1990-1992 to 79.0 years in 2018-2020.

Comparison of Person County CHA health data over the past two decades has identified significant improvement in certain health parameters, such as the leading causes of death. Since 2001-2005, mortality rates in the county have declined overall for seven leading causes of death. However, mortality rates rose for unintentional injuries, diabetes, Alzheimer's disease, kidney diseases, septicemia, and chronic liver disease and cirrhosis. Among these causes of death, diabetes and kidney diseases are disproportionately fatal in the Person County African American community, where the 2016-2020 mortality rates were more than double the mortality rate for whites. Despite the long-term decreases in mortality rates for heart disease, cancer, chronic lower respiratory diseases, suicide, and motor vehicle injuries, Person County mortality rates for those causes of death remained higher than the comparable state rates in 2016-2020.

Among the lifestyle factors contributing to chronic diseases like heart disease, diabetes, and kidney diseases, overweight and obesity are perhaps the most

important. According to the CDC, average prevalence of adult obesity in the county from 2006 through 2019 was 25%. This prevalence of adult overweight/obesity was corroborated by local data. More than half (52%) of respondents to the 2022 Person County Community Health Survey self-reported having received a medical diagnosis of overweight/obesity, a higher proportion compared to the 2014 and 2018 surveys. Respondents identified obesity/overweight as the sixth most important community health problem in 2022. They also recognized lack of exercise and poor eating habits as important unhealthy behaviors in the Person County community.

Between 2001-2005 and 2016-2020, cancer mortality rates in Person County decreased for the four most common site-specific cancers: lung, colorectal, prostate and breast. Between 2001-2005 and 2016-2020 incidence rates decreased for lung, prostate, and colorectal cancer and increased for breast cancer. Among respondents to the 2022 Community Health Survey, cancer ranked first on the list of leading health concerns, with more than two-thirds of respondents selecting it from a list of 20 health problems.

While some measures of maternal and infant health in Person County have improved over time, such as the teen pregnancy rate, disparities remain an issue, and the county tends to fare poorly compared with North Carolina. While the pregnancy rate for teens (girls ages 15 through 19) fell by 64% between 2005 and 2020, the rate remains higher compared to the state average. The frequency of high parity, short-interval, low-weight, and pre-term births in the county exceeded the state averages in 2020. Utilization of early prenatal care in Person County (68.5%) remains lower than the state average (73.1%) and has not improved significantly over time. Just over 11% of births in 2020 were to mothers who smoked during pregnancy, higher than the state average of 7%. The overall infant mortality rate in Person County increased from 7.4 deaths per 1,000 live births in 2012-2016 to 9.5 in 2016-2020. Most infant deaths in Person County occur among Black non-Hispanic residents.

# PERSON COUNTY POPULATIONS AT RISK FOR POOR HEALTH OUTCOMES

The poor, the uninsured, minorities, and males in Person County are at greater risk for poor health outcomes than their wealthy, insured, white, and female counterparts. Other vulnerable populations include people living in the rural parts of the county, especially those with limited transportation options. At-risk populations associated specifically with the priority health problems selected in Person County will be discussed separately.

# PERSON COUNTY HEALTH PRIORITIES

The Person County CHA Team used the results of extensive secondary data collection and analysis and a community health survey to establish community health priorities. The contracted consultant presented the results, from both information gathering activities, to an invited audience of CHA Team members in October 2022. The

presentation was shared with collaborating team members at partner agencies, who then voted individually on their preferred, evidence-based priorities. The CHA Team tabulated the results.

The following were established as Person County's health priorities for the next four years 2023-2026):

- 1. Overweight & Obesity
- 2. Substance Abuse

# **NEXT STEPS**

Within six months of the completion of Person County's CHA, a workgroup consisting of community partners will collaborate to develop a Community Health Improvement Plan (CHIP) for each of the two selected health priorities. CHIPs will focus on meeting the unmet needs of at-risk groups and will be aligned with Healthy North Carolina 2030 focus areas, as well as standards set forth by NC Local Health Department Accreditation and the Department of Health and Human Services/Division of Public Health Consolidated Agreement. They will include evidence-based multilevel interventions targeting health behavior, the physical environment, social and economic factors, and/or clinical care and be both short-term and long-term in nature.

Copies of this CHA report will be made available on the Person County Health Department website: go to <a href="www.personcountync.gov">www.personcountync.gov</a> and find the Health Department under the Government tab/alphabetical listing. Hard copies will be available upon request by calling the Person County Health Department at 336-597-2204.

# THE COMMUNITY HEALTH ASSESSMENT PROCESS

### **OVERVIEW**

Local public health agencies in North Carolina (NC) are required to conduct a Comprehensive Community Health Assessment (CHA) at least once every three or four years. The CHA is a requirement in the consolidated agreement between the NC Division of Public Health (NCDPH) and the local public health agency. Furthermore, a CHA is required for local public health department accreditation through the NC Local Health Department Accreditation Board (G.S. § 130A-34.1).

In communities where there is an active Healthy Carolinians coalition, the CHA partnership also usually includes that entity. Healthy Carolinians is "a network of public-private partnerships across North Carolina that shares the common goal of helping all North Carolinians to be healthy." The members of local coalitions are representatives of the agencies and organizations that serve the health and human service needs of the local population, as well as representatives from businesses, communities of faith, schools, and civic groups. In Person County, the local Healthy Carolinians coalition is *Healthy Personians* (HP).

The community health assessment, which is both a process and a document, investigates and describes the current health status of the community, what has changed since the last assessment, and what still needs to change to improve the health of the community. The *process* involves the collection and analysis of a wide range of data, including demographic, socioeconomic and health statistics, environmental data, and professional and public opinion. The *document* is a summary of all the available evidence and is a useful data resource until the next assessment. The completed assessment serves as the basis for prioritizing the community's health needs and culminates in planning to meet those needs.

The CHA Project Facilitator worked with an independent public health consultant to develop a multi-phase plan for conducting the assessment. The phases included: (1) a secondary data research phase to identify, collect and analyze secondary demographic, socioeconomic, health, hospital, and environmental data; (2) a primary data research phase to analyze data collected via a community health survey, available online and in hard copy in English and Spanish; (3) a data synthesis and analysis phase; (4) a period of data reporting and discussion among the project partners; and (5) a prioritization and decision-making phase. Upon completion of this work, the assessment partners and the community have the tools they need to develop plans and activities that will improve the health and well-being of the people living in Person County. The consultant provided direct technical assistance for phases 1, 2, 3 and 4. To assure project compliance with NCDPH guidelines and requirements, the CHA coordinator and the consultant utilized supporting tools available on the website, <a href="https://publichealth.nc.gov/lhd/">https://publichealth.nc.gov/lhd/</a>.

### **PROCESS**

Health department staff recruited members for a team to guide the CHA process. In larger counties where community partners are more plentiful and not as frequently exhausted by service on multiple committees it may be more feasible to establish both an advisory group and work group for the Community Health Assessment (CHA) process. However, this is not the reality for most small, rural counties such as Person County. Therefore, one CHA Team was formed that served simultaneously in advisory and working capacities. Efforts of the CHA Team were coordinated by a Project Facilitator, who was the Person County Health Department's Quality Assurance Specialist. Factors taken into consideration when assembling partners included: (1) diversity and having a representation of county demographics, (2) previous involvement in the CHA process, (3) a vested interest in public health, (4) expertise in various fields that can impact health, (5) representation from community members, (6) involvement in the Healthy Personians Partnership, (7) partner reputation and reliability, and (8) partner connections within the community.

The initial CHA Team meeting/orientation was held in March 2022. Attendees were provided a brief history of the CHA in Person County, oriented about the phases of the process along with a timeline for each phase and made aware of the expectations of team members. At the conclusion of the meeting, team members began work on editing a draft of the community health survey as prepared by the facilitator and the consultant. Team meetings were held as needed with communication in the interim via email and phone. The CHA Team worked to promote the community health survey from May 2022 until July 2022.

By mid-July 2022, 749 community health surveys had been collected and the public health consultant analyzed the survey results. In October 2022, the consultant provided a summary of secondary data findings and results from the community health survey; that presentation was also distributed electronically to the CHA Team. A priority setting survey was conducted by the CHA Team in November and December 2022 and the results of that survey were tabulated to establish health priorities for the next four years.

## **DATA COLLECTION PROCESS**

The consultant's primary tasks were to identify, collect and analyze secondary data, and to analyze the results of primary data collection activities conducted by the Person County CHA Team.

Because in any community health assessment it is instructive to relate local data to similar data in other jurisdictions, Person County data is compared to like data describing the state of NC, as well as data from Bladen County, NC. In some cases, Person County data is compared to US-level data or other standardized measures.

Where appropriate, trend data was used to show changes in indicators over time, at least since the previous Person County CHA in 2018, but often further back than that. Throughout the data collection process, attention was given to identifying at-risk and vulnerable populations when the data was disaggregated according to age, gender, or race/ethnicity. The consultant made every effort to obtain the most current data available at the time.

In order to learn about the specific factors affecting the health and quality of life of Person County residents, the consultant tapped numerous readily available secondary data sources. For data on demographic, economic and social characteristics, sources included: the US Census Bureau; NC Office of State Budget and Management; NC Department of Commerce; NC Department of Public Instruction; NC Department of Justice; NC Department of Administration; NC Department of Transportation; NC Medicaid Division of Health Benefits; NC Division of Child Development; NC State Board of Elections; NC Division of Health Services Regulation; and the Cecil B. Sheps Center for Health Services Research.

The main source of secondary health data was the NC State Center for Health Statistics (NC SCHS), including its County Health Data Books, Vital Statistics, and Cancer Registry. Other health data sources included: NC Division of Public Health (NCDPH); NC Division of Mental Health, Developmental Disabilities and Substance Abuse Services; and the NC Institute of Medicine, among other public domain sources. Other important local health data sources included the Person County Health Department and the Person County Department of Social Services. Definitions of the health statistics terminology used in this report are included in 2022 Person County CHA Appendix 1: Glossary of Abbreviations and Health Data Definitions.

The hospital in Person County–Person Memorial Hospital–provided de-identified data detailing demographic characteristics and ICD- and DRG-coded diagnoses of the patient population discharged in calendar years 2019, 2020, and 2021 from the emergency department and from inpatient hospitalization. The consultant worked with the hospital to assure that the data provided preserved the confidentiality of individual patients.

Secondary environmental data were gathered from public domain sources including the US Environmental Protection Agency, NC Department of Environmental Quality, and the Section of Environmental Health in the NC Division of Public Health (NCDPH).

It should be noted that as is typical in all time-limited activities such as community health assessment, all secondary data were mined at points in time in the recent past and may not represent present conditions. Numbers, entity names, program titles, web addresses, etc. that appear in the consultant's report may no longer be current.

The community health survey was conducted primarily via Survey Monkey™ but was supplemented by hard copy surveys distributed to some population groups that could not easily access the Internet. In the summer of 2022, 749 surveys were collected and analyzed by the public health consultant. Since the survey was collected via convenience sampling, some groups are typically over- or under-represented. For example, the 2022 survey sample was overwhelmingly female, older, more highly educated, and wealthier than the general population. While the unique primary data collected via the survey remains an important part of the CHA process, results should be interpreted with an awareness that the survey sample does not represent the full population of Person County. Survey results are interspersed throughout this report. The survey instrument used is included as 2022 Person County CHA Appendix 2: Community Health Survey Instrument.

The consultant's PowerPoint presentation, containing an abridged summary of the secondary data and community health survey is attached as 2022 Person County CHA Appendix 3: Consultant's Presentation. The priority setting survey distributed among the community to help determine the priorities is also provided as 2022 Person County CHA Appendix 4. Priority Setting Survey.

All secondary data, including indicators that are not discussed in full in this report, as well as summary results from the 2022 Person County Community Health Survey and a summary of hospital data were compiled into a robust Data Workbook by the Public Health Consultant. That workbook can be made available to members of the CHA Team or other partners upon request in order to support their efforts in the community.

All charts and tables presented in this report were generated by the Public Health Consultant, based on the data compiled in the fall of 2022 and cited in the Data Workbook. All charts and tables display data that is discussed, and cited as endnotes, in the narrative with references listed at the end of the report. The source of any maps, which were not generated by the consultant, are provided beneath each image.

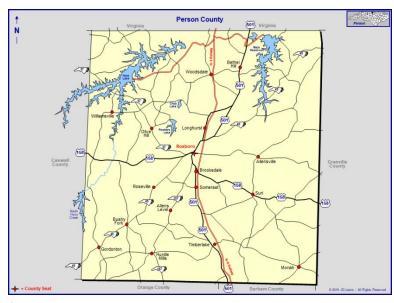
# **GENERAL DEMOGRAPHICS**

### COUNTY DESCRIPTION AND HISTORY

Person County is a land-locked county located in the Piedmont Region of north-central

NC. It is bordered to the west by Caswell County, NC, to the east by Granville County, NC, to the south-southeast by Durham County, NC, and to the south-southwest by Orange County, NC. Virginia (specifically Halifax County, VA) lies along the county's northern border.

Person County encompasses a land area of approximately 392 square miles and a water area of 12 square miles. Most of the county is rolling hills divided by farmland and forest. The county is divided geopolitically into nine township districts: Allensville,



Source:

https://www.carolana.com/NC/Counties/person\_county\_nc.html

Bushy Fork, Cunningham, Flat River, Holloway, Mount Tirzah, Olive Grove, Roxboro, and Woodsdale Townships. The City of Roxboro is the county seat and is the only incorporated municipality in the county. Hyco Lake and Mayo Reservoir, both located in the northern part of the county, are used to support commercial electricity generation as well as for recreation. Lake Roxboro, located near the county's western border with Caswell County, serves as a source of community drinking water.

Person County's primary ground transportation routes are two US Highways (501 and 158) and three NC Highways (157, 57, and 49). No Interstate highways traverse the county, but I-85 is located approximately 30 miles to the east. Rail service consists primarily of switching services for the Norfolk Southern Railroad along its Roxboro-South Boston (VA) route. No passenger air services are available in the county; two regional airports (Raleigh/Durham International Airport, 45 miles to the southeast) and Piedmont/Triad International Airport in Greensboro, 60 miles to the southwest) meet most residents' air travel needs. Business and general aviation needs are met locally at the Raleigh Regional Airport at Person County, where a corporate hangar has recently been added.¹ The county has no regularly scheduled long-distance passenger bus service. The nearest commercial bus stations are Greyhound Terminals in Durham, NC and Danville, VA. Person Area Transportation System (PATS) is a public transportation service that operates as a branch of the Person County Government. PATS provides transportation for various human service agencies, the elderly, people

with disabilities and the general public of Person County to anywhere in Person County for a fee.<sup>2</sup>

Residential growth in the county today is located primarily in the lakes region in the north, and in the southern portion of the county (where growth is at least partly due to proximity to the employment mecca of the Research Triangle Park in Durham and Wake Counties. The present-day economy of Person County is dominated by electrical, textile, administrative, manufacturing, aerodynamics, food processing, automotive, aluminum and paper products. Diversification from traditional flue cured tobacco to include other modes of agriculture is underway.<sup>3</sup>

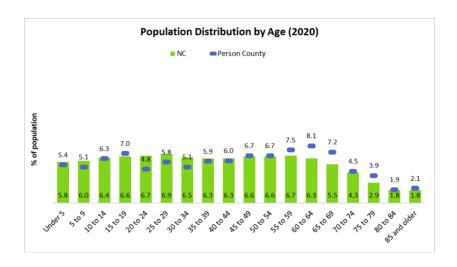
### **DEMOGRAPHICS**

According to the 2020 Decennial Census count, Person County is home to 39,097 people, slightly lower than the 2020 American Community Survey (ACS) estimate of 39,561. With a projected population of 39,334 by 2050, the size of the county is expected to remain level over the next three decades.<sup>4</sup> Population change is a combination of births, deaths, and geographic mobility. The birth rate in Person County has remained relatively steady at around 10.6 since 2009-2013; on average, 420 births occur each year in Person County. Less than 4% of the county population had moved there from another county, state, or country in 2020.

The Person County population is similarly diverse compared to the NC population overall: 67% white, 26% Black/African American, and 4% Hispanic/Latino; the comparable percentages for NC are 68% white, 21% African American, and 10% Hispanic/Latino.<sup>5</sup>

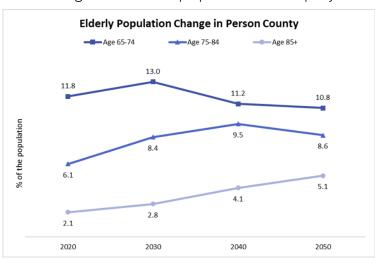
Racial Distribution as a % of the Total Population (2020)	White	Black	AIAN	Asian	Other Race	Multiple Races	Hispanic/ Latino
Person County	67.0	25.5	0.6	0.5	2.3	4.1	4.4
Bladen County	57.9	34.7	2.6	0.2	4.0	0.6	7.6
North Carolina	67.6	21.4	1.2	3.1	3.2	3.6	9.5

In 2020 the median age in the county was 43.6 years, nearly five years "older" than the median age of the population of NC as a whole (38.9). As the graph provided below demonstrates, compared to NC, the Person County population has higher percentages of residents over the age of 55 and lower percentages of residents in the 20-40-year-old age groups.<sup>6</sup>



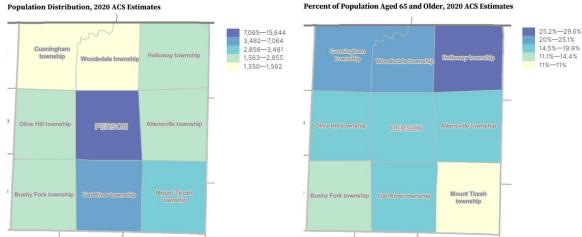
Exacerbating current concern about older segments of the population is the projected

growth in the population over the age of 65. According to figures from the NC Office of State Budget and Management, the population of persons aged 65 and older in Person County could grow by 23% over the coming decades, from approximately 7,800 in 2020 to 9,650 by 2050. More specifically, while the population age 65-74 is projected to decrease by 8%, the population age 75-84 is projected to



increase by 41% and the population over age 85 by 143%.<sup>7</sup> The oldest adults can face unique challenges such as increased risk of falls, different patterns of heath care utilization, more demanding and complicated long-term care needs, as well as transportation and mobility issues.

When looking at Person County townships, the population of the county is concentrated in the Roxboro (appears as PERSON on the Census Bureau-derived map) and Flat River townships. The population aged 65 and older is more dispersed, with the highest proportion of elderly residents living in the county's northern townships.



Source: US Census Bureau, 2020 ACS 5-Year Estimates. Created at data.census.gov.

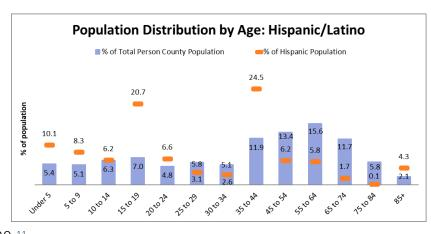
### OTHER POPULATIONS OF NOTE

Approximately 4% of Person County households, around 600, spoke a language other than English in 2020. Spanish was the most common language spoken and less than 1% of the non-English speakers in Person County would be considered linguistically isolated, meaning they speak English "less than very well".<sup>8</sup>

Person County was home to 2,555 veterans in 2020; 46% were over the age of 65 and 32% were aged 35-54, a higher proportion compared to Bladen County (19%), the state of NC (26%) and the US (23%).<sup>9</sup>

According to the 2020 ACS, 20% of the Person County population (or 7,836 individuals) was living with a disability, higher than North Carolina (13.4%) and Bladen County (18.0%). Ambulatory difficulties were most common (10% of the population) followed by cognitive or independent living difficulties (each 9%). Approximately 4% of the county population had a hearing difficulty, 4% had a vision difficulty, and 4% had a self-care difficulty.<sup>10</sup>

Although those identifying as Hispanic/Latino comprise less than 5% of the Person County population, it is important to note the Hispanic/Latino population skews significantly younger compared to the total population, While 24% of the Person County population is under the age of 20, 45% of the Hispanic population is younger than 20.11



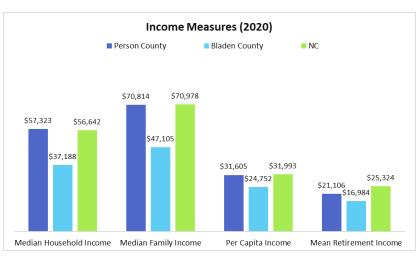
# **ECONOMIC STABILITY**

The NC Department of Commerce annually ranks the state's 100 counties based on economic well-being and assigns a Tier Designation, where the 40 most distressed counties are Tier 1, the next 40 are Tier 2, and the 20 least distressed are Tier 3. Unemployment rate, median household income, population growth, and poverty rate are the primary measures used to calculate the rankings. In 2022, Person County had a Tier 2 designation, and they were given that same ranking in 2023. With this designation, Person County is eligible for different economic incentives to prospective businesses compared to its Tier 1 peer Bladen County.

### INCOME

Person County income measures, as presented in the chart below, are similar compared to the state and higher than in Bladen County. The *median household* 

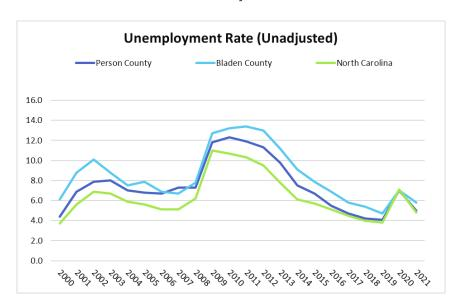
income increased from \$42,105 in 2015 to \$57,323 in 2020. The median family income rose from \$51,122 in 2015 to \$70,814 in 2020. The estimated 2020 per capita personal income in Person County increased from \$21,148 in 2015 to \$31,605 in 2020. Mean retirement income rose by \$4,400 between 2015 and 2020, though it was \$4,000 lower than NC for 2020. 13



### **EMPLOYMENT**

In 2021, the sector in Person County that employed the largest percentage of the workforce (18%) was Retail Trade, with an average weekly wage of \$533; statewide, the average weekly wage in this sector was \$680. The retail trade sector typically includes many part-time workers, and many employers do not provide health benefits. The second-largest proportion of the workforce was employed in the Manufacturing sector (15%) at an average weekly wage of \$1,131, lower compared to the NC average wage of \$1,267. The third largest sector was Health Care and Social Assistance, employing 12% of the Person County workforce and paying a weekly wage of \$963, lower than the NC average of \$1,135. In 2021, the average weekly wage across all employment sectors was \$930 in Person County, \$352 less than the average weekly wage per worker statewide (\$1,282).<sup>14</sup>

The unemployment rate in Person County follows the same general pattern as Bladen County and the state. In 2021, the Person County unemployment rate was 5.0, higher than NC (4.8) and lower than Bladen County (5.8). The abrupt rise in the unemployment rate in 2020 is due to the COVID-19 pandemic. The unemployment rate continued to decrease through the spring of 2022 and by June 2022 the unemployment rate was 4.1 in Person County and across the state.<sup>15</sup>

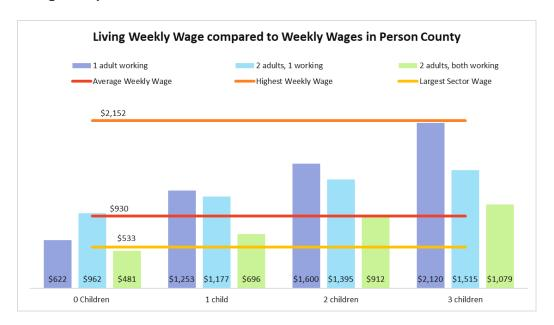


# Living Wage

A researcher in the Department of Urban Studies and Planning at the Massachusetts Institute of Technology has produced a Living Wage Calculator. "The living wage is the minimum income standard that, if met, draws a very fine line between the financial independence of the working poor and the need to seek out public assistance or suffer consistent and severe housing and food insecurity. In light of this fact, the living wage is perhaps better defined as a minimum subsistence wage for persons living in the United States." <sup>16</sup>

The bars in the chart below represent the estimated living wage for Person County, based on the number of adults bringing in income and the number of children in the family. The blue bars indicate what one working adult would need to make per week to earn what would be considered a living wage. The aqua bars are what two adults in a household, with only one working, would need to earn. And in green is what a household with two working adults, each earning the amount stated, would need to earn. The red line in the chart represents the average weekly wage earned by Person County employees in 2021 and the orange line is the highest weekly wage (earned by the 3% who are in the utilities sector) in 2021.

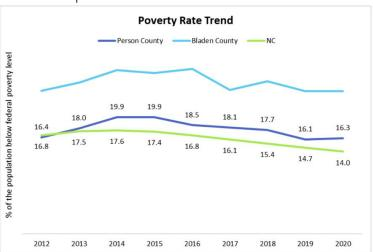
The average weekly wage earned by a Person County employee in 2021 (\$930) would be considered a living wage only for an individual with no children or a dual-income couple with only one or two children. It would not be enough for a single parent with one or more children, families with one working parent and 1 or more children, or a dual-earning family with three or more children.<sup>17</sup>



### **POVERTY**

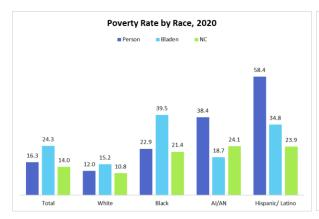
Poverty can diminish all aspects of quality of life including health. The population in poverty is even more at risk for poor health outcomes if its members do not have health insurance. The uninsured population in Person County will be discussed more fully in the Health Resources section of this report.

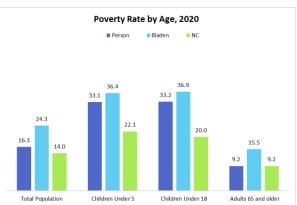
While poverty rates have decreased over time in all three jurisdictions presented in the chart, Person County demonstrated a higher poverty rate compared to NC since 2013. In 2020, 16.3% of the Person County population (an estimated 6,300 individuals) lived below the federal poverty line.<sup>18</sup>



Hispanics and African Americans endure poverty at higher rates than their white counterparts. In 2020, the poverty rate among Hispanics in Person County (58.4) was

more than three times the rate among white residents (12.0). Youth under the age of 18 also have higher poverty rates: double the rate among the overall population.<sup>19</sup>



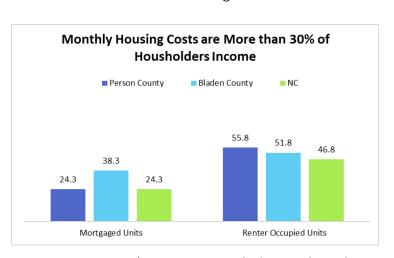


### Housing

In 2020, Person County residents were more likely to be homeowners compared to NC: 78% of housing units in Person County were owned and 22% were rented. Statewide, 34% of housing units were rented in 2020.

Housing is often the largest expense for a household. A benchmark often used to compare housing expense among communities is to cite the proportion of household units spending 30% or more of total household income on housing.

The estimated monthly mortgage cost increased in Person County, from \$1,075 in 2016 to \$1,143 in 2020, still well below the NC average of \$1,328. The percentage of owned housing units costing more than 30% of the owners' income decreased from 34% in 2016 to 24% in 2020, similar to NC and lower than Bladen County.



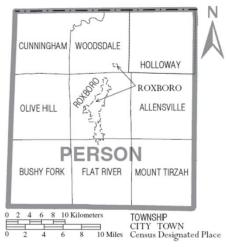
In 2020, the average gross rent in Person County was \$709 per month, lower than the NC average of \$932. Among rented units in Person County, 56% cost more than 30% of the renter's monthly income in 2020, the same as in 2016.<sup>20</sup>

# Housing Adequacy

Across Person County, 22% of occupied housing units both owned and rented, were mobile homes in 2020, nearly double the proportion statewide (12%). Twenty percent of housing units had been built before 1959 and 5% were heated with fuel oil, kerosene, coal, coke, or other fuels. Only one housing unit in the county had no heating source, fewer than 10 lacked complete kitchen or plumbing facilities, and 189 had no telephone service.<sup>21</sup>

When examining housing adequacy at the township level:

- Allensville township had the highest proportion of mobile homes (38%).
- Roxboro township had the highest proportion of older housing (30%).
- Cunningham township had the highest proportion of housing lacking telephone services (5%).
- Holloway township had the only units without complete plumbing facilities and Flat River township had the only housing units lacking complete kitchen facilities.
- Allensville township had the highest proportion of housing units using fuel oil, kerosene, coal, coke, or other fuels (14%).<sup>22</sup>



Source: I, Ruhrfisch, Public domain, via *Wikimedia Commons* 

# Community Health Survey: Income and Housing

The 2022 Person County Community Health Survey asked respondents to select the top five Social Issues that had an impact on quality of life in Person County (see *Appendix 2: Community Health Survey Instrument*). Low income/ poverty ranked first on the list, as identified by 78% of respondents. Unemployment/ under-employment ranked third on the list, with 57% of respondents selecting it. When asked to identify the five service issues that had the greatest impact on life in Person County, the affordability of housing ranked first, as selected by 58% of respondents.

Homelessness is of increasing concern among Person County survey respondents: while 10% selected homelessness as an important social issue in 2018, 28% selected it in 2022. And the lack of emergency housing shelters was identified as a service gap by 31% of respondents in 2022.<sup>23</sup> It is worth noting that this survey was conducted amidst an influx of news reports about rising rent, housing prices, and general inflation in the summer of 2022.

### Internet Access

Nearly 11% of Person County households did not have a computer in 2020, which is higher than the NC proportion (9%) and lower compared to Bladen County (14%). Almost 19% of Person County households did not have an internet subscription, higher than NC (16%) and lower than Bladen County (23%) in 2020. Approximately 11% of Person County households relied on a smartphone as their only computing device in 2020; 9% used only their cellular data plan for internet access, lower compared to NC (10%) and Bladen County (16%).<sup>24</sup>

# **EDUCATION ACCESS & QUALITY**

### **EDUCATIONAL ATTAINMENT**

According to 2020 ACS estimates, 12% of the Person County population over age 25 had less than a high school education, the same proportion as NC as a whole. Compared to the state rate of 26%, Person County had a higher proportion of residents who graduated from high school and sought no further education (36%). While 32% of the state population has a bachelor's degree or higher, 16% of the Person County population had attained at least a college degree.<sup>25</sup>

According to data on adult literacy and numeracy from the National Center for Education Statistics, Person County adults are more likely to struggle with more complicated reading and mathematical tasks compared to NC and the US. An estimated 25% of Person County adults are at or below the lowest level of literacy, which requires adults to recognize basic vocabulary and determine meaning in order to locate a single, simple piece of information in a short text; 21% of NC and 22% of the US are at the same literacy level. Nearly 39% of Person County adults are at or below the lowest level of numeracy, which requires basic mathematical processes in concrete contexts, such as simple arithmetic, percentages, and special or graphical representations. Approximately one-third of NC and the US are at the same numeracy level.<sup>26</sup>

### EARLY CHILDHOOD

As of July 2022, 19 licensed child care centers and 15 licensed family child care homes were operational in Person County. Among the 1,333 licensed slots in child care centers, 716 children were enrolled; no licensed slots are available during 2<sup>nd</sup> or 3<sup>rd</sup> shifts. As of July 2022, 96 children were enrolled among 256 total licensed slots in family child care homes, which do offer some 2<sup>nd</sup> and 3<sup>rd</sup> shift slots.<sup>27</sup>

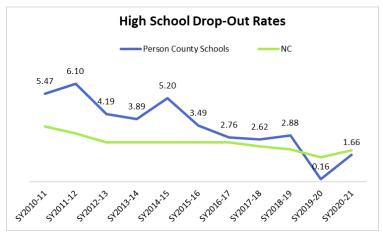
### PRIMARY AND SECONDARY EDUCATION

There were 11 public schools in the Person County school district: 7 elementary schools, 2 middle schools, and 2 high schools (including Person Early College for

Innovation and Leadership) serving 4,400 students in School Year (SY) 2020-2021. Enrollment in Person County Schools has decreased steadily from a high of 5,812 in SY2006-07. There are two charter schools in the county, with 1,086 students enrolled in SY2020-21.<sup>28</sup> There are also two private schools in the county, both of them religiously affiliated, with approximately 110 students enrolled.<sup>29</sup>

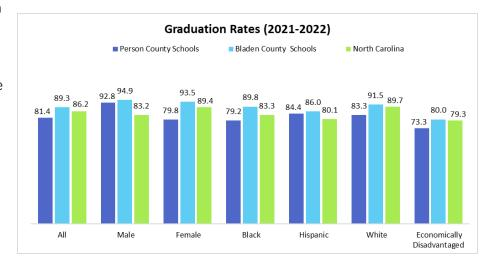
According to the NC Department of Public Instruction, a "drop-out" is any student who leaves school for any reason before graduation or completion of a program of studies

without transferring to another elementary or secondary school. Despite some variability on a yearly basis, the Person County high school drop-out rate has demonstrated a general decline over the past decade, though it was higher compared to NC over most of the period shown. Note that the 2019-2020 school year was impacted by COVID-19 related school closures in March 2020.<sup>30</sup>



Some educators prefer to use graduation rate rather than drop-rate when discussing the proportion of students who finish/do not finish school, since it emphasizes success rather than failure. The four-year cohort graduation rates for subpopulations of

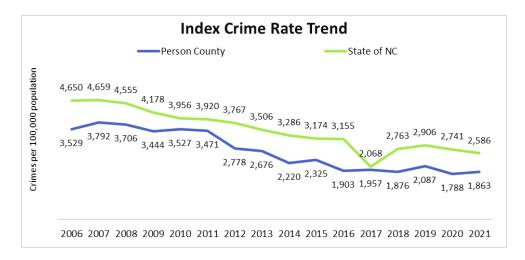
students are shown in the following chart, which illustrates that the Person County graduation rates were higher compared to the state among males and Hispanic students and were lower for all other groups.<sup>31</sup>



# SOCIAL AND COMMUNITY CONTEXT

### CRIME AND SAFETY

The NC Department of Justice catalogs data on *index crime*. Index crime is composed of *violent crime* and *property crime*. Violent crime includes murder, forcible rape, robbery, and aggravated assault; property crime includes burglary, larceny, arson, and motor vehicle theft and tends to account for a higher proportion of all crimes. The index crime rate in Person County has decreased steadily since 2007 and was lower than the comparable state rate throughout the period shown below. Due to the source's migration to a new crime reporting system, more recent detailed statistics are not available.<sup>32</sup> In Person County, the most common violent crime reported tends to be aggravated assault, and the predominant property crime reported in every year cited was larceny (theft of property without the use of force).<sup>33</sup>

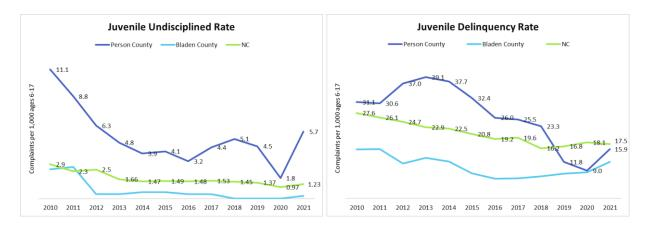


In 2017, the most recent year for which statistics are available, there were 191 arrests related to the sale/manufacture or possession of drugs in Person County. Among those arrests, 26% involved opium or cocaine, 61% involved marijuana, and 6% involved synthetic or other drugs. Statewide, 84% of drug-related arrests in the same period involved marijuana. There were 119 arrests for driving under the influence in Person County in 2017.<sup>34</sup> According to the NC State Bureau of Investigation, there were no methamphetamine drug lab busts in Person County in 2005 through 2021.<sup>35</sup>

### Juvenile Crime

Between 2010 and 2021, an average of 164 complaints of juvenile offenses were processed each year by the Juvenile Crime Prevention Council in Person County. The juvenile undisciplined rate in Person County increased in 2021 after a period of steady decline, though it was higher compared to NC over the entire period shown, below. Person County's juvenile delinquency rate increased in 2021 after steadily decreasing since 2014; it has also been higher than NC since 2010. A juvenile is determined to

be undisciplined if they committed offenses that would not be crimes if committed by adults (truancy, running away from home, ungovernable, or is regularly found where it is unlawful for juveniles to be). A juvenile delinquent is any juvenile between 6 and 15 who commits an offense that would be a crime under state or local law if committed by an adult.<sup>36</sup>



According to data provided by the local JCPC program, 46 juveniles were seen by court counselors as part of the intake process in Fiscal Year (FY) 20-21. Among the Person County juveniles assessed in the last half of 2020, 48% had moderate or serious school behavior problems in the prior school year; more than 95% were functioning at grade-level. Nearly two-thirds of the juveniles assessed had prior court referrals and the same proportion had no known substance use. Sixteen percent of the juveniles were involved in a gang.<sup>37</sup>

### Sexual Assault and Domestic Violence

The Domestic Violence Commission of the NC Council for Women publishes data pertaining to both sexual assault and domestic violence, provided by local agencies that receive funding from them. In FY2020-21 that local agency was Safe Haven of Person County with whom 39 individuals filed domestic violence complaints and were provided a wide range of services, the most frequent of which were information, advocacy, and referrals. The local domestic violence shelter was full on 265 days of the 2020-21 fiscal year. In FY2020-21, five individuals filed sexual assault complaints. The most common type of offender was an acquaintance, and the most common type of assault was rape.<sup>38</sup> Between 2015 and 2021 there were three domestic violence-related homicides in Person County.<sup>39</sup>

### Child Maltreatment

The responsibility for identifying and reporting cases of child abuse, neglect, and exploitation falls to the child protective services program within a county's department of social services. Between FY2004-05 and FY2020-21, an average of 245 reports of

child abuse, neglect or dependency were investigated in Person County each year and an average of 36 (15%) were substantiated. Neglect was the most common substantiated finding, accounting for an average of 81% of substantiated cases between FY2004-05 and FY2020-21. In FY2020-21 there were 12 substantiated findings: four cases of abuse and neglect, two cases of abuse, and six cases of neglect. Among the substantiated cases in FY2020-21, 83% were white, 50% were female and 50% were male; 33% were under age 6, 17% were aged 6-12, and 50% were aged 13-17.

Among 2022 Person County Community Health Survey respondents, 58% identified crime as one of the five most important local social issues, 43% selected gang activity, 42% chose neglect and abuse as an important issue, and 20% named unsafe schools as a social issue impacting quality of life in Person County.<sup>23</sup>

# Community Health Survey: Adverse Childhood Experiences

Adverse Childhood Experiences (ACEs) are potentially traumatic events, such as experiencing violence, neglect, or abuse, witnessing violence in the home, or having a family member attempt or die by suicide. Growing up in a household that includes substance use problems, mental health problems, or instability due to parental separation or incarceration can undermine a child's sense of safety and stability. According to the CDC, "ACEs are linked to chronic health problems, mental illness, and substance use problems in adolescence and adulthood. ACEs can also negatively impact education, job opportunities, and earning potential".<sup>41</sup>

After discussion among the CHA Team and with the public health consultant, an ACEs module following the Behavioral Risk Factor Surveillance System (BRFSS) language was added to the 2022 Person County Community Health Survey (see *Appendix 2: Community Health Survey Instrument.*) Responses were analyzed by the consultant to determine the total number of adverse childhood experiences reported by each individual. While 44% of respondents reported no adverse childhood experiences, nearly 40% of respondents reported between 1 and 3 adverse childhood experiences, and 16.5% reported 4 or more ACEs. The most commonly reported adverse childhood experiences were: living with a problem drinker or alcoholic (28%), experiencing verbal abuse at home more than once (27%), parents being separated or divorced (26%), and living with a depressed, mentally ill, or suicidal person (23%).<sup>23</sup>

Total Number of ACEs	2022	
(Experienced before the age of 18)	#	%
No ACEs	266	43.9%
1 to 3 ACEs	240	39.6%
4 or more ACEs	100	16.5%
Total Responses	606	

# FAMILY AND SOCIAL SUPPORT

According to 2020 ACS estimates, 29% of Person County householders were living alone and 14% of householders living alone were over the age of 65. Nearly 14% of Person County households are comprised of married couples with minor children, 8% are single mothers of minor children, and almost 2% are single fathers of minor children.<sup>42</sup>

In 2020, an estimated 965 grandparents in Person County were living with minor grandchildren; 30% of those grandparents were responsible for the grandchildren, meaning they are financially responsible for the basic needs of the grandchild, including food, clothing, and day care. Compared to NC, a higher proportion of the Person County grandparents responsible for grandchildren were disabled (31.5%), lived below the poverty level (33%), and had no parent of the grandchildren present (47%).<sup>43</sup>

# **ENVIRONMENTAL CONTEXT**

### **AIR QUALITY INDEX**

The US Environmental Protection Agency (EPA) maintains air quality monitoring stations throughout the country to continuously measure the air pollutants that most affect the health and well-being of the public including: carbon monoxide, nitrous oxide, sulfates, ozone, and particulate matter. These stations tend to be in populous areas or along highway routes that carry significant traffic loads. The Person County station measured air quality on 245 days in 2021: 220 were good, 25 were moderate, and none were unhealthy. The primary air pollutant was ozone.<sup>44</sup>

### TOXIC CHEMICAL RELEASES

The US Toxic Releases Inventory (TRI) program is the tool the EPA uses to track industrial releases of toxic chemicals to land, air, and water. Approximately 20,000 industrial facilities are required to report estimates of their environmental releases and waste generation annually to the TRI program office. Note that these reports do *not* cover all toxic chemicals, and they omit pollution from motor vehicles and small businesses.

According to the 2020 TRI Annual Summary for NC, Person County had the 7<sup>th</sup> highest level of TRI releases among the 84 reporting counties in NC with 3,306,376 pounds of releases. For context, Bladen County, ranking 1<sup>st</sup>, released more than 5.3 million pounds of TRI chemicals in 2020. The primary releasing industry in Person County was power generation utilities, and the primary releasing facilities were CPI USA and Duke Energy. The primary TRI chemical released (more than 1.7 million pounds in 2021) in Person County was zinc compounds.<sup>45</sup> Zinc compounds can enter the body through the digestive tract when you eat food or drink water containing it and it can also enter

through inhalation of zinc dust or fumes. Little is known about the long-term effects of exposure through inhalation, though metal flume fever, a short-term, flu-like condition, can result from regular exposure.<sup>46</sup>

### **DRINKING WATER SYSTEMS**

Public water systems provide drinking water to most Americans, and they must abide by established and enforced safety standards. The most common non-public source of water is private wells, the safety of which must be maintained by the homeowner. The EPA's Safe Drinking Water Information System (SDWIS) contains information about public water systems and their violations of EPA's drinking water regulations, as reported to EPA by the states. The EPA establishes maximum contaminant levels, treatment techniques, and monitoring and reporting requirements to ensure that water systems provide safe water to their customers.

As of September 2022, less than 30% of the Person County population, around 12,000 residents, were served by community water systems. The primary water system, serving the town of Roxboro, had no health-based violations (a contaminant exceeded the safety standard or water was not treated properly) in the past 10 years. The remaining 70% of the county population get their water from private wells or other sources and are at greatest risk for environmental contamination of their water source.<sup>47</sup>

### SOLID WASTE DISPOSAL

In FY2020-21, the county handled 61,395 tons of municipal solid waste (MSW), a rate of 1.3 tons per capita, which is a 62% decrease from the per capita rate for FY1991-92 (the period customarily used for the base rate). The overall state per capita solid waste management rate was 1.32, 23% higher than the FY1991-92 base per capita rate.<sup>48</sup>

Almost all (99%) of the solid waste generated in Person County is landfilled at the Upper Piedmont Regional Landfill, located in Rougemont, NC.<sup>49</sup> According to a state report for FY2020-21 the landfill had enough capacity estimated to last for nearly 38 years.<sup>50</sup>

# **ACCESS TO HEALTHY FOOD & PLACES**

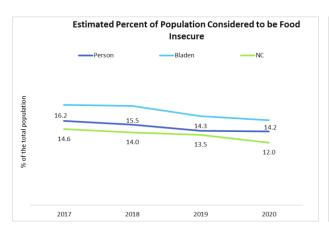
As of January 2022, nearly 4,000 households comprised of more than 7,600 individuals (36.5% of them under the age of 18) were receiving Food and Nutrition Services (FNS) benefits, an increase from 3,510 households and 6,756 individuals in January 2021.<sup>51</sup>

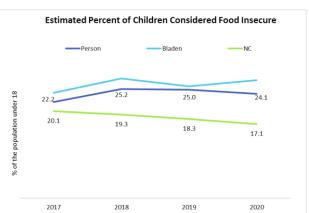
Meals provided by local school systems are an important source of nutrition, particularly in rural counties. School children who are determined to be "needy" (usually referred to by school systems as Economically Disadvantaged) qualify to receive free- and reduced-cost school meals. In Person County, 71% of students in

SY19-20 were determined to be needy, higher than NC (57.7%) and lower than Bladen County (>90%). More recent data is unavailable due to a statewide policy that all school meals were provided to all children for free in SY20-21 and SY21-22.<sup>52</sup>

Food security, as defined by the United Nations' Committee on World Food Security, exists when all people, at all times, have physical, social, and economic access to sufficient, safe, and nutritious food to meet their dietary needs and food preferences for an active and healthy life.

According to Feeding America's estimates, 14% of the overall Person County population was food insecure in 2020; 24% of children were food insecure. While data is only available to describe a few years, Person County estimates were higher compared to NC and lower than Bladen County estimates for the four years shown. Food insecurity tends to be higher among children compared to the total population.<sup>53</sup>





Among respondents to the 2022 Community Health Surveys, 54% identified "poor eating habits" as an unhealthy behavior having a large impact on quality of life in Person County. The availability of healthy food choices in grocery stores and restaurants was selected by 37.5% of respondents when asked what service issues had an impact on life in Person County.<sup>23</sup>

# Transportation

According to 2020 ACS estimates, 5.3% (838) of Person County housing units had no vehicle available, a lower proportion compared to Bladen County (8.2%) and similar to NC (5.6%). Rented units were more likely than owned units to have no vehicle available: 18.7% of renter-occupied units lacked vehicle access while 1.4% of owner-occupied units did not have a vehicle. Person County householders over the age of 65 were more likely than middle-aged or younger residents to lack vehicle access: 51% of the households with no vehicle access had householders aged 65 and older.

Statewide and in Bladen County, higher proportions of middle aged householders lack vehicle access.<sup>54</sup>

Among workers aged 16 and older, 44% traveled outside of Person County for work in 2020; an additional 2.3% travel outside of NC for work. The majority of those individuals drove alone to work; 8% carpooled, 3% walked, used a taxi, motorcycle, or other form of transportation, and 6% worked from home.<sup>55</sup>

The lack of transportation options was identified as an important service issue impacting quality of life in Person County by 30% of survey respondents in 2022. Unsafe, unmaintained roads were identified as an issue by 15% of respondents.<sup>23</sup>

# **HEALTH STATUS**

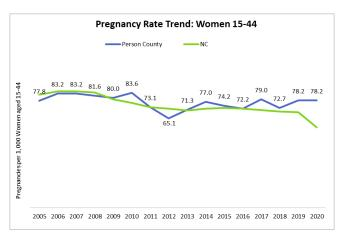
For clarity regarding abbreviations and terminology used in this section, see *Appendix* 1: Glossary of Abbreviations and Health Data Definitions.

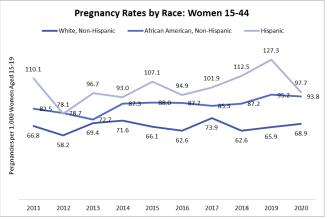
### MATERNAL AND INFANT HEALTH

# **Pregnancy Rates**

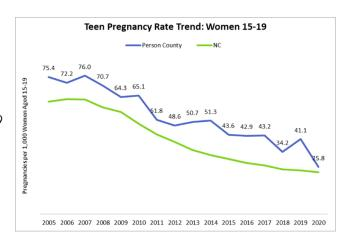
While the *overall* pregnancy rate for women of childbearing age (15-44) has declined statewide, the Person County rate has increased overall from a low of 65.1 in 2012 to 78.2 in 2020. The 2020 Person County pregnancy rate was higher compared to NC and Bladen County.

The pregnancy rate among African American women has risen gradually over the past decade and the pregnancy rate among Hispanic women, typically the highest, decreased in 2020 after rising steadily for four years.<sup>56</sup>





Pregnancy rates among teens (ages 15-19) in Person County, Bladen County, and North Carolina decreased by more than 60% between 2005 and 2020. In 2020, the teen pregnancy rate in Person County was 25.8, *higher* than the state rate of 22.9 and lower than the Bladen County rate of 33.9.<sup>57</sup> In terms of numbers rather than rates, teen pregnancies in Person County fell from a high of 93 in 2009 to a low of 38 in 2019 and rose to 44 in 2020.<sup>58</sup>



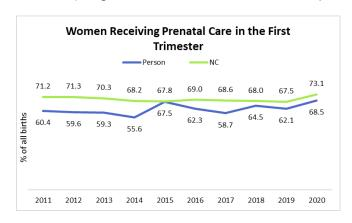
# **Pregnancy Risk Factors**

A birth is considered *high parity* if the mother has had five or more pregnancies lasting to at least 20 weeks gestation. A *short-interval* birth involves a conception occurring less than six months since the last birth. High-parity and short-interval pregnancies can be a physical strain on the mother and sometimes contribute to complicated pregnancies and/or poor birth outcomes.

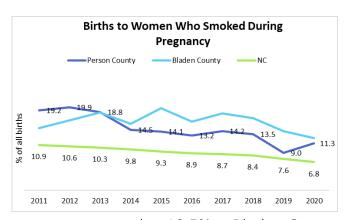
Person County mothers were more likely than NC mothers to have high parity and short-interval births in 2016-2020. Approximately 15% of births to mothers under 30 and 25% of births to mothers over age 30 were high parity in Person County in 2016-2020 compared to 13% and 23% in NC, respectively. In Person County, 14% of births were short-interval compared to 13% in NC.<sup>59</sup>

Good pre-conception health and early prenatal care can help assure women the healthiest pregnancies possible. The percent of pregnant women in Person County

who received early prenatal care (in the first three months of their pregnancies) was lower compared to NC between 2011 and 2020. However, the trend is hopefully demonstrating improvement: the percentage increased from 62% in 2019 to 68.5% in 2020. Statewide in 2020, 73% of women received prenatal care in the first trimester.<sup>60</sup>



Smoking during pregnancy is an unhealthy behavior that may have negative effects on both the mother and the fetus. Smoking can lead to fetal and newborn death and contribute to low birth weight and preterm delivery. The percent of births to mothers who smoked during pregnancy was higher in Person County than in NC between 2011 and 2020. In 2020, 11.3% of births were to

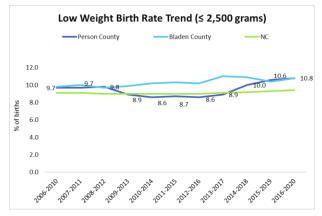


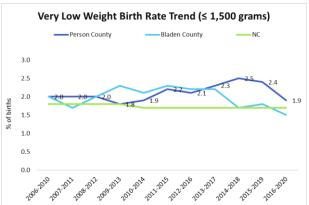
mothers who reported smoking while pregnant, compared to 12.5% in Bladen County and 6.8% statewide.<sup>61</sup>

### Birth Outcomes

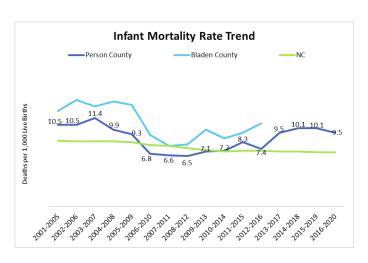
Low birth weight can result in serious health problems in newborns (e.g., respiratory distress, bleeding in the brain and heart, intestinal and eye problems) and cause lasting disabilities (developmental delays, cerebral palsy, and vision and hearing loss) or even death.<sup>62</sup>

Low weight births have become more common in Person County since 2012-2016 and in 2016-2020, 10.8% of births were low weight (less than 5.5 pounds), the same as in Bladen County and higher compared to 9.4% statewide. Very low-weight births (less than 3.3 pounds) decreased in the most recent two periods but remained slightly higher than both NC (1.7%) and Bladen County (1.5%).<sup>63</sup>





The infant mortality rate is the number of deaths of infants under one year of age per 1,000 live births. The infant mortality rate in Person County decreased between 2003-2007 and 2008-2012 but then rose in almost every period until 2015-2019. In 2016-2020, the overall infant mortality rate in Person County was 9.5, higher than the comparable state rate of 7.0. Between 2001-2005 and 2016-2020 an average of 19 infant deaths occurred each year.<sup>64</sup>

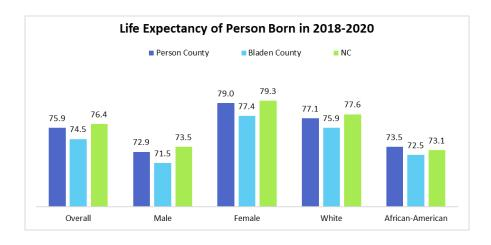


There are too few incidents of infant death among minorities in Person County to calculate stable infant mortality rates, but it is apparent from statewide data that infant mortality rates among African American non-Hispanics far exceed the comparable rates for white non-Hispanics. Statewide in 2016-2020, the infant mortality rate among African American non-Hispanics was 12.7, much higher than the overall rate (7.0) and more than double the comparable rate among white non-Hispanics (4.9).<sup>65</sup>

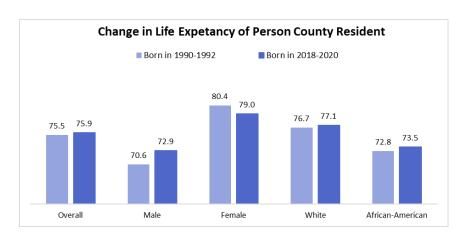
### LIFE EXPECTANCY AND LEADING CAUSES OF DEATH

# Life Expectancy

A person born in Person County in 2018-2020 has an average life expectancy of 75.5 years. Females tend to live longer than males, with the average male in Person County living to be 70.6 years old and the average female living to be 80.3. African Americans in Person County have shorter life expectancies than white individuals: 72.8 compared to 76.7.



Life expectancy in Person County has demonstrated only slight changes in the past several decades. Compared to someone born in Person County in 1990-1992, someone born in 2018-2020 only lives a fraction of a year longer. Life expectancy has increased the most for males and improved a little for white and African American residents. Life expectancy for females, however, has decreased.<sup>66</sup>



# Leading Causes of Death

Two tables are provided below the following narrative, displaying the mortality rates and the changes that are discussed. The first table provides the rates for Person County, Bladen County, and North Carolina. The second table provides the calculated rate changes since 2001-2005, since 2012-2016 (the data presented in the 2018 Person County CHA), and the differences between Person County and the comparators used. <sup>67</sup>

- 1. **Heart disease** was the leading cause of death in Person County in 2016-2020, and the mortality rate due to heart disease decreased 28% since 2001-2005 and increased 3% since 2012-2016. The heart disease mortality rate was 16% lower in Person County compared to Bladen County and 10% higher compared to NC in 2016-2020.
- 2. Cancer was the second leading cause of death in Person County, with a 2016-2020 mortality rate that was 11% higher compared to NC and very similar to Bladen County. The cancer mortality rate in Person County decreased 21% overall since 2001-2005 and decreased 12% since 2012-2016. Further discussion of the most common site-specific cancers is included in later sections of this report.
- 3. Unintentional injuries (which include death without purposeful intent due to poisoning, falls, burns, choking, animal bites, drowning, and occupational or recreational injuries) were the third most common cause of death in Person County in 2016-2020. The county mortality rate was 7% lower than Bladen

County and 11% higher compared to NC. Since 2001-2005, unintentional injury mortality rose 62% in Person County; the rate increased 85% since 2012-2016. It should be noted that overdose deaths (often classified as unintentional poisonings) fall under the category of unintentional injury deaths.

- 4. Chronic lower respiratory diseases (CLRD) were the fourth leading cause of death in Person County, and the 2016-2020 mortality rate was 14% higher than the Bladen County rate and 8% higher compared to NC. The CLRD mortality rate in Person County decreased 17% since 2001-2005 and increased 14% since 2012-2016.
- 5. **Cerebrovascular disease (stroke)** was the fifth leading cause of death in Person County, with a 2016-2020 mortality rate 6% lower compared to Bladen County and 22% lower compared to NC. The Person County stroke mortality rate has decreased over time: 67% since 2001-2005 and 31% since 2012-2016.
- 6. **Diabetes** was the sixth leading cause of death in Person County, and in 2016-2020, the mortality rate was 15% lower compared to Bladen County and 25% higher compared to NC. Person County diabetes mortality increased 12% overall since 2001-2005 and decreased just 4% since 2012-2016.
- 7. Alzheimer's disease ranked as the seventh leading cause of death in Person County in 2016-2020, with the county mortality rate falling 34% below the state average and 33% lower than Bladen County's rate. The Person County Alzheimer's disease mortality rate rose 70% since 2001-2005 and rose 6% since 2012-2016.
- 8. **Kidney diseases (Nephritis, Nephrotic Syndrome, and Nephrosis)** were the eighth leading cause of death in Person County, with a 2016-2020 county mortality rate 5% lower than the Bladen County rate but 38% higher than the NC rate. The Person County kidney disease mortality rate increased over time: 10% since 2001-2005 and 58% since 2012-2016.
- 9. **Septicemia** was the ninth leading cause of death in Person County in 2016-2020. The county mortality rate was 32% higher compared to Bladen County and 60% higher compared to NC. The 2016-2020 Person County mortality rate was 20% higher than it was in 2001-2005 and 27% higher compared to 2012-2016.
- 10. **Suicide** was the tenth leading cause of death in Person County, and the 2016-2020 mortality rate was 65% higher than the Bladen County rate and 25% higher compared to NC. The suicide mortality rate fell 6% since 2001-2005 but rose 13% since 2012-2016.

- 11. Unintentional motor vehicle injuries (UMVI) are the eleventh leading cause of death in Person County. The 2016-2020 mortality rate was 64% lower compared to Bladen County and 8% higher compared to NC. The Person County UMVI mortality rate decreased over time: 41% since 2001-2005 and 26% since 2012-2016.
- 12. **Pneumonia and influenza** ranked as the twelfth leading cause of death in Person County, with the 2016-2020 county mortality rate falling 20% below the state rate and 26% lower than Bladen County. The Person County pneumonia/influenza mortality rate was 52% lower than it was in 2001-2005, and it was 41% lower than it was in 2012-2016.
- 13. Chronic liver disease and cirrhosis were the thirteenth leading cause of death in Person County; the 2016-2020 liver disease mortality rate was 48% higher compared to Bladen County and 12% higher compared to NC. The Person County rate has increased over time: the 2016-2020 rate was 6% higher compared to 2001-2005 and 20% higher compared to 2012-2016.
- 14. **COVID-19** was the fourteenth leading cause of death in Person County, with a 2016-2020 mortality rate that was 26% lower compared to Bladen County and 32% lower than NC. Due to the newness of the condition, trend data is not available currently.
- 15. **Homicide** was the fifteenth leading cause of death in Person County, with many of the mortality rates based on less than 20 deaths per 5-year aggregate, with subsequently unstable rates. Person County tends to demonstrate lower homicide mortality rates compared to Bladen County.
- 16. AIDS deaths are also rare in Person County. Many aggregate periods examined for the purpose of this report reflect fewer than five deaths, and rates are variable from period to period.<sup>68</sup>

Mortality Rates for	Person County	Person County	Person County	Bladen County	NC
Leading Causes of Death	2001-2005	2012-2016	2016-2020	2016-2020	2016-2020
Diseases of the Heart	237.7	166.9	172.0	205.5	156.1
Cancer	217.0	195.8	171.6	169.4	154.6
All Other Unintentional Injuries	29.5	25.8	47.8	51.5	43.2
Chronic Lower Respiratory Disease	55.3	40.6	46.1	40.3	42.5
Cerebrovascular Disease	99.8	48.0	33.2	35.3	42.7
Diabetes Melllitus	27.4	31.9	30.7	36.3	24.5
Alzheimer's disease	14.5	23.1	24.6	36.7	37.4
Nephritis, Nephrotic Syndrome and Nephrosis	20.6	14.4	22.7	23.9	16.4
Septicemia	16.7	15.7	20.0	15.1	12.5
Suicide	17.8	14.8	16.7	10.1	13.4
Unintentional Motor Vehicle Injuries	27.7	21.9	16.3	45.3	15.1
Pneumonia and Influenza	25.9	21.2	12.5	16.9	15.7
Chronic Liver Disease and Cirrhosis	11.7	10.3	12.4	8.4	11.1
COVID-19	n/a	n/a	8.7	11.7	12.8
Homicide	6.4	4.8	9.3	18.0	7.3
Acquired Immune Deficiency Syndrome	3.8	2.6	1.1	1.1	1.6

Rates based on fewer than 20 cases (indicated by N/A) are unstable and have been presented in bold.

Comparisons and Changes	% Change since	% Change since	% Difference from Bladen	% Difference from NC
Leading Causes of Death	2001-2005	2012-2016	2016-2020	2016-2020
Diseases of the Heart	-28%	3%	-16%	10%
Cancer	-21%	-12%	1%	11%
All Other Unintentional Injuries	62%	85%	-7%	11%
Chronic Lower Respiratory Disease	-17%	14%	14%	9%
Cerebrovascular Disease	-68%	-31%	-6%	-22%
Diabetes Mellitus	12%	-4%	-15%	25%
Alzheimer's disease	70%	7%	-33%	-34%
Nephritis, Nephrotic Syndrome & Nephrosis	10%	58%	-5%	38%
Septicemia	20%	27%	32%	60%
Suicide	-6%	13%	65%	25%
Unintentional Motor Vehicle Injuries	-41%	-26%	-64%	8%
Pneumonia and Influenza	-52%	-41%	-26%	-20%
Chronic Liver Disease and Cirrhosis	6%	20%	48%	12%
COVID-19	n/a	n/a	-26%	-32%
Homicide	n/a	n/a	-48%	n/a
Acquired Immune Deficiency Syndrome	n/a	n/a	0%	n/a

Although complete analysis of disaggregated data in the following table is hampered by suppressed unstable rates, from the stable rates available, it appears that Person County males disproportionately suffer mortality from many leading causes of death. African Americans in Person County suffer disproportionate mortality due particularly to diabetes and kidney diseases.<sup>69</sup>

Gender and Racial Disparities Leading Causes of Death	% Difference Male and Female Rates 2016-2020	% Difference Between African American and White Rates 2016-2020
Diseases of the Heart	75%	31%
Cancer	45%	11%
All Other Unintentional Injuries	110%	-37%
Chronic Lower Respiratory Disease	34%	
Cerebrovascular Disease	20%	13%
Diabetes Mellitus	48%	181%
Alzheimer's disease		59%
Nephritis, Nephrotic Syndrome, & Nephrosis	67%	240%
Septicemia	6%	
Suicide		
Unintentional Motor Vehicle Injuries		
Pneumonia and Influenza		
Chronic Liver Disease and Cirrhosis		
COVID-19		
Homicide		
Acquired Immune Deficiency Syndrome	<del></del>	

Each age group tends to have its own leading causes of death. Note that for this purpose, it is important to use *non-age-adjusted* death rates. In the period 2016-2020, the leading cause(s) of death in each of the age groups in Person County were as follows:<sup>70</sup>

- Age Group 00-19: Conditions originating in the perinatal period
- Age Group 20-39: All other unintentional injuries (non-motor vehicle injuries)
- Age Group 40-64: Cancer all sites
- Age Group 65-84: Cancer all sites
- Age Group 85+: Diseases of the heart

#### Cancer

Total cancer was the second leading cause of death in Person County in 2016-2020. Examining incidence and mortality rate trends for site-specific cancers can help clarify the problem of cancer in the community. The tables below summarize trends in the

incidence and mortality rates for the four most common site-specific cancers: lung cancer, prostate cancer, breast cancer, and colorectal cancer.<sup>71</sup> It is important to remember that screening activities impact incidence rates by discovering cancer cases that might otherwise go unnoticed. A rise in incidence connected to screening is not necessarily bad, since the resulting figure may include numerous cases that were caught early and treated.

Cancer Mortality and Incidence Rates		Person County	Person County	Person County	NC
Rates		2001-2005	2012-2016	2016-2020	2016-2020
Total Cancer	Mortality	217.0	195.8	171.6	154.6
	Incidence	498.4	469.6	488.4	464.3
Lung Cancer	Mortality	60.5	57.1	39.3	40.1
	Incidence	68.9	70.5	61.2	60.8
Colorectal Cancer	Mortality	21.6	21.6	19.0	12.9
	Incidence	43.6	45.1	35.7	33.9
Breast Cancer	Mortality	18.6	21.0	17.8	20.1
	Incidence	146.8	156.9	176.4	162.8
Prostate Cancer	Mortality	45.1	16.6	18.4	19.5
	Incidence	195.9	93.9	100.7	118.0

Comparisons and Changes in Cancer Mortality and Incidence		% Change since	% Change since	% Difference from NC
		2001-2005	2012-2016	2016-2020
Total Cancer	Mortality	-21%	-12%	11%
	Incidence	-2%	4%	5%
Lung Cancer	Mortality	-35%	-31%	-2%
	Incidence	-11%	-13%	1%
Colorectal Cancer	Mortality	-12%	-12%	49%
	Incidence	-18%	-21%	5%
Breast Cancer	Mortality	-4%	-15%	-11%
	Incidence	20%	12%	8%
Prostate Cancer	Mortality	-59%	11%	-6%
	Incidence	-49%	7%	-15%

Mortality for all four site-specific cancers has fallen in the long term; only prostate cancer mortality rates have risen in the short term. Compared to NC in 2016-2020, Person County demonstrated higher mortality rates for total cancer and colorectal cancer.

Breast cancer incidence rates were higher in 2016-2020 compared to both 2001-2005 and 2012-2016 and remain 8% higher compared to the state. Prostate cancer

incidence has also risen since 2012-2016, though the rate remains lower compared to NC. Colorectal cancer incidence rates decreased in Person County in the long- and short-term, but they were higher than the comparable state rate in 2016-2020.<sup>72</sup>

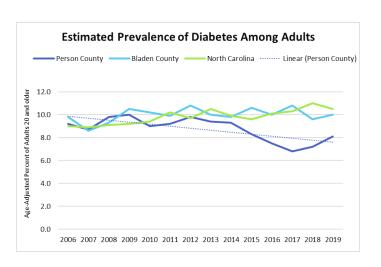
### MORBIDITY AND CHRONIC DISEASE

#### **Diabetes**

As noted previously, diabetes was the sixth leading cause of death overall in Person County in 2016-2020. In that period, the county diabetes mortality rate exceeded the state rate by 25%, and it decreased by only 4% since the 2012-2016 period.

Approximately 16% of the respondents to the 2022 Person County Community Health Survey reported having received a medical diagnosis of diabetes, and 25% had been diagnosed with pre- or borderline diabetes. Diabetes ranked as the third most important health problem impacting quality of life in Person County, as selected by 60% of respondents.<sup>23</sup>

Data from the Centers for Disease Control and Prevention (CDC), based on estimates derived from self-reported responses to the BRFSS, describes the estimated prevalence of diagnosed diabetes among adults aged 20 and older at the county level. According to this data, the prevalence of adult diabetes in Person County was 8.1% in 2019, an increase from 6.8% in 2017 but still below the NC rate of 10.5% in 2019.<sup>73</sup>

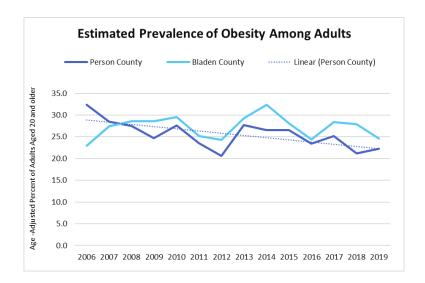


According to data provided by Person Memorial Hospital for 2019-2021, an average of 154 Person County residents were discharged annually from the emergency department (ED) with a diagnosis of diabetes. The facility discharged an average of 37 people annually from inpatient hospitalization with a diabetes diagnosis over the same period.

# Overweight and Obesity

Overweight and obesity are well-recognized as precursors to many health problems, including diabetes. As with diabetes, the CDC describes the estimated prevalence of diagnosed obesity in adults aged 20 and older at the county level. According to this data (also derived from the BRFSS), the prevalence of diagnosed obesity in Person

County was 22.3% in 2019, lower compared to 24.6% in Bladen County. Similar state-level data is not available from the source.<sup>74</sup>



According to results from the 2022 Person County Community Health Survey, 52% of respondents reported that they had been diagnosed by a doctor, nurse, or other health professional as either overweight or obese. Obesity/overweight ranked as the sixth most important health problem in Person County, with 51% of respondents choosing it from the list of options.<sup>23</sup>

While data on childhood obesity is just as sparse as data on adult obesity, the existing data appears to indicate that overweight and obesity are pervasive among toddlers. According to 2018 data from North Carolina Pediatric Nutrition and Epidemiology Surveillance System (NCPedNESS), 12% of 2 to 4-year-olds in the NCPedNESS program in Person County were overweight, and 17.2% were obese. For comparison, in Bladen County, 17.2% of 2 to 4-year-old participants were overweight, 17.9% were obese, and statewide 14.4% were overweight, and 15.9% were obese.

#### Chronic Diseases

Complications from overweight and obesity include not only diabetes but also heart disease, high cholesterol, and high blood pressure. Each of these conditions is prevalent in the Person County community, as indicated by results of the 2022 Person County Community Health Survey. In this survey, 8% of the respondents reported they had been diagnosed with angina or heart disease, 46% reported they had been diagnosed with high blood pressure, and 41% had received a diagnosis of high cholesterol.<sup>23</sup>

In CY2019-CY2021, Person Memorial Hospital saw 988 discharges from the ED and 308 inpatient discharges due to heart diseases, averaging 329 and 103, respectively, per year.

# **Physical Activity**

The 2022 Person County Community Health Survey asked whether respondents got least 150 minutes of moderate physical activity a week or 75 minutes of vigorous physical activity a week. Less than half of respondents (48%) got the recommended amount of weekly physical activity. Lack of exercise/poor physical fitness was the third most commonly identified unhealthy behavior, as selected by 57% of respondents.<sup>23</sup>

#### Tobacco Use

As noted earlier, chronic lower respiratory disease was the fourth leading cause of death, rates rose since the last CHA, and the 2016-2020 county mortality rate was 8% higher compared to the state. Approximately 12% of 2022 community health survey respondents had been diagnosed with a lung disease (including asthma). More than 1,000 emergency department discharges and 100 inpatient discharges from Person Memorial Hospital in CY2019 through CY2021 had a CLRD diagnosis (an average of 354 and 34 a year, respectively). Tobacco use is a critical risk factor for CLRD and Chronic Obstructive Pulmonary Disease (COPD). As discussed in the Maternal Health section, 11% of Person County births in 2020 were to mothers who smoked during pregnancy, higher than the state rate of 6.8%. Among 2022 Person County survey respondents, 11% reported smoking tobacco either every day (7.4%) or some days (3.9%); 7% reported current e-cigarette use (3.3% every day and 3.5% some days); and 3% used smokeless tobacco (1.2% every day and 2% some days).<sup>23</sup>

### Communicable Diseases

Sexually transmitted infections (STIs) are the most common communicable diseases in Person County, comprising more than 90% of all reportable communicable diseases in the county between 2015 and 2021.<sup>76</sup> Chlamydia is the most prevalent STI, followed by gonorrhea. While Person County incidence rates for both chlamydia and gonorrhea were lower than comparable rates for the state from 2009 through 2020, rates have demonstrated an overall increase. In 2020, the Person County incidence rate for chlamydia infection was 601 new cases per 100,000 population, close to the state rate of 607.<sup>77</sup> In 2020, the gonorrhea incidence rate in Person County was 173 new cases per 100,000 population, lower than the state rate of 264.<sup>78</sup> HIV incidence is highly variable in Person County and is typically based on fewer than five cases per year; Person County HIV incidence rates were lower compared to NC between 2009 and 2020.<sup>79</sup>

### Mental Health

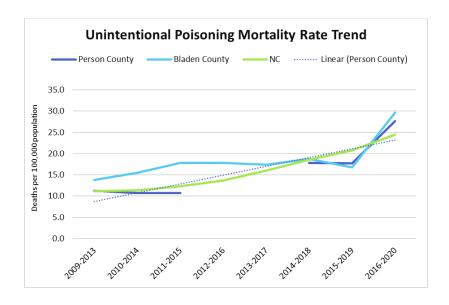
According to data from the NC Division of Mental Health/Developmental Disabilities/Substance Abuse Services (MH/DD/SAS), the number of Person County residents served by the Area Mental Health Program (currently VAYA) averaged 1,424 per year between SFY2016 and SFY2020.80 According to de-identified ED discharge data provided to the consultant by Person Memorial Hospital, 1,150 individuals were

seen in the emergency department for mental, behavioral, and neurodevelopmental disorders in CY2019-CY2021, an average of 386 per year and comprising 3% of all ED discharges. Over that same period, the hospital had 86 ED discharges due to suicidal ideation. According to data supplied by Person County EMS for FY19 through FY22, emergency responders managed an average of 71 calls a year related to "psychiatric" issues.<sup>81</sup>

On the 2022 Person County Community Health Survey, 35% of respondents self-reported a personal diagnosis of depression or anxiety. Mental health was the second most commonly identified health problem impacting quality of life in Person County, with 61% of respondents choosing it.<sup>23</sup>

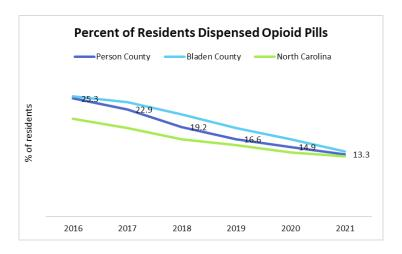
#### Substance Use

While some data is suppressed at the source due to low numbers, the Person County unintentional poisoning mortality rate has demonstrated a clear increase since data were first published in 2009-2013. In 2016-2020, the Person County unintentional poisoning mortality rate was 27.6, compared to 29.7 in Bladen County and 24.5 in NC.<sup>82</sup>



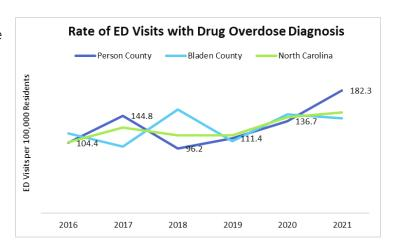
According to unintentional poisoning-related data from the Injury and Violence Prevention Branch at NC Division of Public Health, between 2011 and 2020, there were 63 deaths, 238 hospitalizations, and 971 ED visits due to unintentional poisoning in Person County. Opioids were the most common substance contributing to these ED visits, hospitalizations, and deaths in Person County. Stimulants and benzodiazepines were the other most common substances. Note that a reported hospital encounter or death may involve multiple substances and that alcohol is not included in this data.<sup>83</sup>

The NC Opioid and Substance Use Action Plan established a data dashboard in 2017, and while the metrics presented have changed over time, the dashboard remains a unique source of substance-use data. The number and percentage of Person County residents who were dispensed opioid pills has decreased steadily since 2016, but the Person County rate exceed the state rate over the entire period shown, below.



Between 2016 and 2020, the were a total of 306 emergency department visits with a drug overdose diagnosis among Person County residents, an average of 50 per year.

Community-administered naloxone reversals were rare in Person County, with a total of 5 being reported between 2013 and 2021.



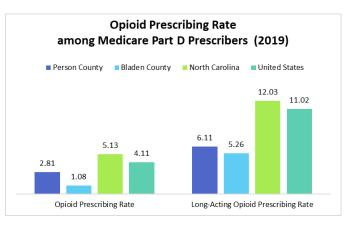
An increasing percentage of opioid deaths in Person County, Bladen County, and the state involved illicit opioids such as heroin, fentanyl, and fentanyl-analogues. In 2020, more than 50% of overdose deaths in Person County involved illicit opioids; in Bladen County and NC, more than 75% of overdose deaths involved heroin or fentanyl.

On average between 2015 and 2021, 60% of children in foster care in Person County were there due to parental substance use, higher compared to Bladen County (34%) and the state (42%).

Buprenorphine is the primary medication used in medication-assisted treatment of opioid dependence. In Person County, the number of buprenorphine prescriptions dispensed has increased, from 350 in 2016 to 427 in 2021, indicating expanded

treatment access and/or increasing need for treatment. The number of Medicaid beneficiaries and uninsured individuals served by opioid use disorder treatment programs increased from 132 in 2013 to 232 in 2021. The rate of individuals served by treatment programs was higher in Person County (587.5) compared to NC (463.7) and lower than Bladen County (861.8) in 2021.<sup>84</sup>

The Centers for Medicare and Medicaid track the prescribing rates of physicians participating in the Medicare Part D plan. In 2019, there were 79 Part D prescribers in Person County, and 57 of them (72%) prescribed opioids. Those 57 providers filed 4,373 opioid claims and 267 long-acting opioid claims. Person County demonstrated a higher opioid prescribing rate (2.82)



compared to Bladen County (1.08), but lower compared to NC (5.13) and the US (4.11). The opioid prescribing rate is the percentage of a prescribers total Part D claims that were for opioids. The long-acting opioid prescribing rate (6.11) was also higher compared to Bladen County (5.26) but lower than NC (12.03) and the nation (11.02). The long-acting prescribing rate is the percentage of a prescribers Part D opioid claims that were for long-acting opioids. Since 2014, there were 2.6% fewer opioid claims, and 5% fewer long-acting opioid claims filed in Person County.<sup>85</sup>

Drug abuse ranked as the most important unhealthy behavior impacting well-being among respondents (81%) to the 2022 Person County Community Health Survey, followed by alcohol abuse (67%). It is worth noting that 19% of respondents, who skewed female, well-educated, and with higher incomes, reported binge drinking one or more times in the past month. Thirteen percent of respondents reported that they or someone they know used an illegal drug or took a prescription drug that was not prescribed to them.<sup>23</sup>

# **COVID-19 PANDEMIC**

On March 16, 2020, Person County Government issued a Declaration of Emergency and increased its Emergency Operations Center (EOC) to "operations level" to respond to the new Coronavirus (COVID-19) in the United States and State of North Carolina. Local public health response efforts began even prior to this declaration.

Person County Government and local public health operations were considerably impacted by the pandemic. Local government operations were altered through building closures; employees transitioning to teleworking or altered schedules; providing some services virtually and limiting in-person services; providing COVID-19 leave to employees; adapting physical environments to protect employees and the

people served; instituting screenings before allowing entry into county buildings; following state orders in regard to face coverings, gathering limits, and social distancing; etc. Person County Health Department (PCHD) established a Joint Information Center with community partners to communicate information to each other as well as the public. Many partnerships were established for local response efforts. PCHD contracted with the NC Public Health Alliance and Community Care of NC to hire staff to help with case investigation, contact tracing, call center operations, and numerous vaccination efforts. Person County Medical Reserve Corps (PCMRC) volunteers as well as spontaneous volunteers were utilized to help with the call center and various vaccination efforts. Additionally, Person County was impacted by COVID-19 through school closures (virtual and hybrid learning); the cancellation of various functions; church closures and that of many other organizations; business closures and restrictions; etc.

Person County's first confirmed case of COVID-19 was reported on March 24, 2020. The County's first death occurred on April 27, 2020. In March 2020, PCHD set up a COVID-19 phone line. From March through December 2020, this line received 1,171 calls. In January 2021, a call center was established, utilizing numerous staff and volunteers, to respond to vaccine inquiries as well as to schedule vaccine appointments. From January through April 2021, over 11,000 calls were fielded through the call center. The first local COVID-19 vaccination clinic was held on December 31, 2020. On January 13-14, 2021, a mass drive through vaccination clinic occurred in the parking lot of a local multiplex entertainment facility. Over 1,200 people were vaccinated at this event. In order to vaccinate a greater number of individuals at a time, the majority of clinics were held off-site at larger facilities. Vaccination clinics required collaboration with many partners, both traditional and non-traditional to public health.

In 2021, Person County's local COVID-19 response efforts continued to focus on case investigation, contact tracing, testing, media/messaging campaigns around preventive measures, and providing guidance to community partners. While all of these efforts were extremely important, the priority for the year was providing vaccinations to anyone eligible. Planning, preparing for, and operating vaccination clinics was very labor intensive for public health staff and community partners. It was necessary to seek assistance from Community Care of North Carolina, PCMRC, the Green Rural Renewal Organization, and other community volunteers. With the emergence of the Delta variant, the demand for testing drastically increased. Person Memorial Hospital's Emergency Department was overwhelmed with individuals seeking COVID-19 testing. In efforts to reserve ED services for true emergencies, PCHD collaborated with the North Carolina Department of Health and Human Services, OptumServe, and Person Memorial Hospital to establish a community-testing site. Shortly after the closure of the testing site in September 2022, PCHD began to make available COVID-19 At-Home Test Kits free of charge to the public.

By 2022, most of the COVID-19 vaccination clinics were moved back to the Person County Human Services facility or within the Health Department. Later in the year, there were some community-based clinics held in response to the release of the bivalent vaccine.

COVID-19 had clear and continuing impacts on many elements of daily life, including the ability to access medical care. COVID-19 did not seem to be a significant barrier to receiving preventive healthcare like routine checkups or cancer screenings, with less than 4% of community health survey respondents delaying blood pressure checks, mammograms, or dental visits due to COVID-19. However, among respondents who did not get needed medical care at some point in the past year, COVID-19 was cited as an access issue by 22%.<sup>23</sup>

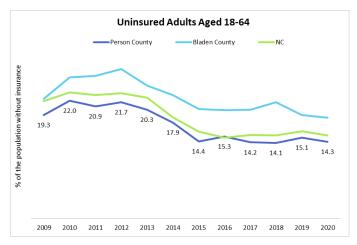
# **HEALTH RESOURCES**

Access to and utilization of healthcare is affected by a range of variables including the availability of health insurance coverage, availability of medical and dental professionals, transportation, cultural expectations, and other factors.

### **HEALTH INSURANCE**

In most communities, citizens' utilization of healthcare services is related to their ability to pay for those services, either directly or through private or government health insurance plans and programs. People without health insurance are often the segment of the population least likely to seek and/or to be able to access necessary health care.

The proportion of the working age population (18-64) without health insurance in Person County decreased from a high point of 22.0% in 2010 to 14.3% (approximately 3,300 individuals) in 2020. Historically, Person County tends to demonstrate lower rates of uninsured adults compared to NC and Bladen County. The percent of children who are uninsured is *lower* than the percent of adults: in 2020

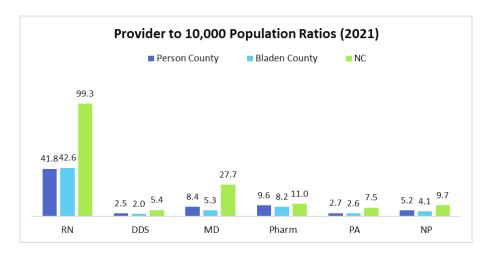


an estimated 6% of Person County's population under age 19 did not have health insurance; statewide, 5.3% of children under 19 are uninsured.<sup>86</sup>

In SFY2021, approximately 26% of the Person County population, more than 10,700 individuals, was eligible for Medicaid. By September of 2022, 11,300 individuals were enrolled in Medicaid programs in Person County. The largest Medicaid program in the county was Temporary Aid to Need Families/Aid to Families with Dependent Children (TANF/AFDC) with 3,328 people enrolled, followed by Infants and Children (1,755 eligibles), and Disabled (1,470 eligibles). A total of 1,233 children were eligible for Children's Health Improvement Program (CHIP) or its expansion program Medicaid-Children's Health Improvement Program (MCHIP) in FY2021, higher than any of the previous six years. By September 2022, that number had increased to 1,268.87

### **HEALTH CARE PROVIDERS**

According to NC Health Workforce data from the Cecil B. Sheps Center for Health Services Research, there were 34 physicians, 10 dentists, 169 registered nurses, 11 physician assistants, 39 pharmacists, and 21 nurse practitioners active in Person County in 2021. In 2021, Person County had lower ratios of providers to population for major groups of health care professionals compared to NC, indicating that there are fewer licensed, active providers available to serve the population compared to the average county.<sup>88</sup>



As the workforce of health professionals ages and providers approach retirement, office hours often shorten, and providers may be less likely to accept new patients. Rural areas tend to face the challenge of attracting new, younger providers to replace the retiring physicians. In 2021, 40% of Person County's dentists, 24% of physicians, and 15% of pharmacists were over the age of 65.89

More than 73% of respondents to the 2022 Community Health Survey seek care from a doctor's office when they are sick; 11% go to an urgent care facility when sick. Just over 5% reported that they do not usually get healthcare when sick. Approximately 32% reported that they usually seek healthcare services outside the county. When

asked if there was a time in the past year when they needed but could not get healthcare, 24% reported not being able to get medical care, 23% could not get needed dental care, and 17% could not get a necessary prescription filled. Among those who could not get needed medical care, the primary barrier was that it took too long to get an appointment (25%) followed by not being able to afford care (21.5%). High cost of care was also cited as the primary reason for not getting dental care or a medically necessary prescription. When asked to identify the five service issues they felt had the greatest overall impact on quality of life in Person County, the affordability of health services ranked third, with 50% of respondents selecting it. A third of respondents chose lack of health insurance, and a quarter of respondents chose lack of health care providers.<sup>23</sup>

### **HEALTH CARE FACILITIES**

# Hospital

The town of Roxboro is home to Person Memorial Hospital, a Duke LifePoint Hospital, which offers comprehensive health services and focuses on "Caring, Kindness and Compassion". The facility is licensed for 98 beds, including 38 acute care beds and 60 extended care (skilled nursing facility) beds. The hospital provides both inpatient and outpatient services, including an emergency department, a newly renovated intensive care unit, and an acute care unit of private rooms. Surgical services for all ages include general, gastrointestinal, orthopedic, eye, and ear, nose, and throat surgeries and utilize four, fully digital operating rooms. They do not currently offer labor and delivery services, so pregnant women need to travel out of the county to give birth. 90

### **Emergency Department Utilization**

According to de-identified data provided by Person Memorial Hospital, a total of 43,193 patients were discharged from the emergency department (ED) in 2019 through 2021, 36,544 of which were Person County residents. Only discharges of Person County residents will be described in the next section.

Over the three years presented below, males utilized the ED in slightly lower proportion compared to the overall population: males comprised 42% of ED discharges and 48% of the 2020 county population. Approximately 58% of ED discharges were female, while females comprised 52% of the Person County population in 2020. Pediatric patients (under 18) comprised 14% of ED discharges, and 21% of the county was under the age of 18 in 2020. Adults (age 18-64) comprised 63% of ED discharges and 59% of the county population. Seniors (aged 65 and older) accounted for 23% of ED discharges in 2019-2021 and 20% of the Person County population in 2020.

ED Discharges from PMH, by Gender and Age Group						
Year	Females	Males	Under 18	18-64	Over 65	Total Annual Discharges
2019	7,768	5,530	2,255	8,288	2,758	13,301
2020	6,627	4,813	1,336	7,387	2,717	11,440
2021	6,653	5,150	1,551	7,353	2,899	11,803
Total	21,048	15,493	5,142	23,028	8,374	36,544
Average	7,016	5,164	1,714	7,676	2,791	12,181

#### PMH Inpatient Hospitalization Utilization

As displayed in the table below, Person Memorial Hospital sees many fewer inpatient (IP) hospitalizations compared to ED discharges: in 2019 through 2021, a total of 2,705 people were discharged from inpatient care, 2,248 of which were Person County Residents. Only discharges of Person County residents will be described in the next section.

While not as pronounced a disparity as with ED utilization, males also comprised a lower proportion of IP discharges compared to the composition of the total population of Person County in 2020. Approximately 45% of IP discharges were male, compared to 48% of the county. Females comprised a higher proportion of IP discharges: 55% of discharges and 52% of the 2020 county population.

When stratified by age, IP hospitalizations in 2019-2021 look starkly different compared to the total Person County population. No pediatric IP hospitalizations occurred in the years presented. Seniors comprised 20% of the county population in 2020 and 58% of IP discharges in 2019-2021. While 60% of the population was an adult (18-64), 42% of IP discharges occurred among this age group.

IP Discharges from PMH, by Gender and Age Group							
Year	Females	Males	Under 18	18-64	Over 65	Total Annual Discharges	
2019	437	336	0	331	445	776	
2020	474	368	0	329	513	842	
2021	332	298	0	287	343	630	
Total	1,243	1,002	0	947	1,301	2,248	
Average	622	501	0	474	651	1,124	

# Health Department

Person County has provided public health services since 1929. The current facility in Roxboro opened in 2005, and is co-located with the Department of Social Services and Freedom House Recovery Center. The Environmental Health Section is housed in a different building. The Health Department offers a wide variety of services including: family planning, care management for at risk children and high risk pregnancies, immunizations, maternal health, health education, diabetes prevention, newborn home visits, communicable disease services, STI services, emergency preparedness, and the Special Supplemental Nutrition Program for Women, Infants, and Children (WIC) programs, as well as environmental health services such as well water testing, septic and waste water services, and restaurant inspections.<sup>91</sup>

# Federally Qualified Health Center

Person Family Medical Center, Inc. is located in Roxboro and is a designated FQHC. The facility provides comprehensive primary and preventive care to people of all ages, regardless of their ability to pay. They accept private insurance, Medicare, and Medicaid, as well as the uninsured, and offer a sliding scale discount program for patients. Services include well-visits for adults and children, prostate cancer screening and mammograms, vision and hearing screenings, sports physicals, worker's compensation evaluations, and behavioral health (including via tele-health). Dental services range from basic services like cleanings, x-rays, sealants and fillings to extractions, dentures, crowns, and oral cancer screenings.<sup>92</sup>

In 2021, the Person Family Medical Center, Inc. served 7,522 patients, including 3,345 dental patients, 1,687 mental health patients, and 440 substance use disorder patients. Adults aged 18-64 comprise 59% of their patients, with pediatric patients (14%) and seniors (26%) accounting for the rest. Approximately 48% were of Black/African American and 6% were Hispanic or Latino. More than three quarters of patients fell below the 200% Federal poverty guideline and 62% fell below the 100% poverty line. Approximately 47% of the patients seen in 2021 were uninsured, 21% were Medicaid or CHIP patients, and 12% were Medicare patients.<sup>93</sup>

# **Emergency Medical Services**

Established more than 40 years ago, the Person County Emergency Medical Services (EMS) division is a county government-owned-and-operated medical service. Bases located strategically around the county deploy advanced life support paramedic units. According to call response summaries provided by Person County EMS for FY2018-19 through FY21-22, the agency responded to more than 26,000 calls over the four-year period, an average of more than 6,500 per year. The most frequent types of calls tend to be: "sick person" (24.6%), falls (22.9%), and breathing problems (19.5%). 95

#### School Health

As of the 2019-2020 school year, Person County's school nurse-to-student ratio was at or below the recommended standard of 1 nurse to 750 regular education students. According to the Person County Schools nurse contact list, 8 school nurses were listed with the county as of 2022. Student's needs range from first aid for cuts, acute illness nursing, and hygiene counseling to chronic disease management, grief counseling, and suicide prevention. In SY2018-19, the most common health conditions addressed by school nurses was asthma (348 students served), followed by Attention Deficit Disorder/Attention Deficit Hyperactivity Disorder (ADD/ADHD) (243 students seen), and severe allergies (151 students served).

### Long-Term Care Facilities

As of September 2022, there was one state-licensed nursing home offering 140 skilled nursing beds and five adult care home beds. Person Memorial Hospital maintains an additional 60 licensed skilled nursing beds. Three adult care homes offer 214 beds between them, and eight family care homes are licensed for a total of 43 beds. Only one facility (a 6-bed family care home) is located outside of Roxboro. According to the 2022 State Medical Facilities Plan, with the in-county nursing home facilities projected to operate at 78.5% capacity, there is no need for additional beds by 2025.

### Home Care, Home Health, and Hospice Services

An alternative to institutional care preferred by many disabled and senior citizens is to remain at home and use community in-home health and/or home aide services. As of September 2022, there were 6 licensed home care, home health or hospice agencies in Person County, all of them located in Roxboro, providing a range of services, from companions, sitters, and respite caregivers to infusion nursing care, medical social services, occupational, physical and speech therapy, and hospice home services. This report prefers to cite only those in-home health and/or home aide services that are licensed by the state of NC. Note that there may be additional providers in Person County that refer to themselves as "home health service (or care) providers" that are *not* licensed by North Carolina.

### Mental Health Services Providers and Service Facilities

At the time this report was prepared, the local management entity/managed mental health care organization (LME/MCO) for Person County was Vaya Health, which consolidated with Cardinal Innovations Healthcare and now serves a total of 31 counties in NC. There is a toll-free 24/7 Behavioral Health Crisis phone line, a downloadable Provider Director, and an online search tool the public can use to look for services and support for mental health, developmental disabilities, and substance abuse in their community. While Vaya operates walk-in centers for medication

management, individual and group therapy, and other services, they do not currently have one located in Person County.<sup>102</sup>

As of September 2022, there were 31 state-licensed mental health facilities in Person County offering a range of services, including supervised living and vocational programs for developmentally disabled adults, supervised living, and psychosocial rehabilitation for adults with mental illness, and community respite services. Two of the listed facilities are licensed by the state to provide substance abuse services, including outpatient and inpatient programs.<sup>103</sup>

Respondents to the 2022 Person County Community Health Survey were asked where they would refer friends or family members with mental health or substance use concerns. More than 40% would recommend crisis hotlines or a doctor, 35% a private counselor or therapist, and 33% a minister or religious official. Approximately 27% would refer someone to Freedom House Recovery Center and 25% would suggest Person Family Medical Center, Inc.'s Behavioral Health group. The lack of counseling, mental health services, and support groups ranked as the second most critical service issue in Person County, with 54% of respondents choosing it from the list of options.<sup>23</sup>

#### Other Healthcare Resources

As of September 2022, there were no independent, free-standing ambulatory surgical facilities in Person County.<sup>104</sup> There is only one Medicare-approved dialysis facility in the county (operated by Davita, a for-profit company), with 37 hemodialysis stations.<sup>105</sup> As noted previously in this document, with kidney disease mortality rates rising in Person County, diabetes prevalence remaining an issue, and high blood pressure continuing to be prevalent among the population, the need for life-saving kidney dialysis could be expected to increase.

# 2-1-1 CALLS

Local public health, behavioral health, and social service agencies, as well as local providers, refer clients to 2-1-1. 2-1-1 can be an important resource for counties because it is an easy to remember, three-digit telephone number that connects people with important community services to meet every day needs and the immediate needs of people in crisis. It is free, confidential, and available 24 hours a day, through the internet or calling toll-free from any landline or cell phone.

Examining the types of calls received by 2-1-1 can help identify resources gaps in a community. Among Person County residents, housing and shelter, utility, food, and employment and income related calls tend to be the most common.

Between 2018 and 2021, rent assistance and information about low-cost housing were the most common housing related requests. Assistance with electric utilities was the

most common type of Utilities request. Within the Food category, information about food pantries and help buying food were the most frequent requests, Among those calling for help with employment income, the most common request was for financial assistance.<sup>106</sup>

Top 2-1-1 Request Categories	2018	2019	2020	2021	Total
Housing & Shelter	55	59	126	269	509
Shelters	14	12	11	39	76
Low-cost housing	17	15	21	75	128
Home repair/maintenance	10	6	6	5	27
Rent assistance	25	18	80	140	263
Mortgage assistance		7	6	4	17
Landlord/tenant issues			2	6	8
Food	17	6	41	10	74
Help buying food	3		18	2	23
Food pantries	12	6	23	7	48
Soup kitchens and meals to go	1				1
Feeding children					0
Home-delivered meals	1			1	2
Utilities	36	34	89	125	284
Electric	29	26	68	82	205
Gas	3	5	1	7	16
Water	2	1	5	11	19
Heating Fuel	1		1	3	5
Phone/Internet		1	1	1	3
Other	1		13	17	31
Healthcare (including COVID)	8	6	23	20	57
Health insurance	1		1	3	5
Medical expense assistance	2	1	1	3	7
Medical providers	2		3	0	5
Dental & eye care	2		0	2	4
Prescription medications		2	1	3	6
Nursing home & Adult Care		4		6	10
Death related					0
Public Health & Safety			3		3
COVID related			12	3	15
Contact information					0
Other	1		2		3
Mental Health & Addictions	4	3	11	3	21
Employment & Income	8	5	27	26	66
Job search	1	1	0	1	3
Job development			1		1
Unemployment benefits			5	2	7
Tax preparation			1	3	4
Financial Assistance	7	4	20	18	49
Other				2	2

Clothing & Household	3	8	1	2	14
Child Care & Parenting	1	1	0	0	2
Government & Legal	4	2	15	9	30
Transportation Assistance	1	6	3	8	18
Education	0	0	0	2	2
Disaster	8	1	29	1	39
Other	13	21	20	19	73
Total for top requests	169	152	385	494	1,200

# PERSON COUNTY PROGRESS TOWARD HEALTHY NC 2030 GOALS

Health Indicator	Person	Year	2030 Target	Initial NC (Year)
Individuals Below 200% Federal Poverty Level	30.2%	2020	27.0%	31.3% (2021)
Unemployment disparity ratio	2.9 Black/White ratio 0 AIAN/White ratio	2020	reduce disparity ratio to <1.7	2.1 Black/white 1.8 AIAN/white (2017)
Short term suspensions per 10 students	0.13	SY20-21	0.80	1.39 (SY17-18)
Incarceration Rate per 100,000 population	349.5	2021	150	286.6 (2020)
Adverse Childhood Experiences (2 or more among children)	not available at co	unty level	18.0%	23.6% (2016-17)
Third Grade Reading Level Proficiency	41.00%	SY20-21	80.0%	56.8% (SY18-19)
Access to Exercise Opportunities	33%	2022	92%	68% (2022)
Limited Access to Healthy Food	not available at co	unty level	5%	7% (2015)
Severe Housing Problems	15.0%	2021	14.0%	15.0% (2021)
Drug Overdose Deaths per 100,000 population	27.6	2016-2020	18.0	39.8 (2021)
Tobacco Use - Youth	not available at county level		9.0%	19.8% (2017)
Tobacco Use - Adult	not available at county level		15.0%	22.6% (2020)
Excessive Drinking	not available at co	not available at county level		15.6% (2020)
Sugar-Sweetened Beverage Consumption - Youth	not available at co	unty level	17.0%	33.6% (2017)
Sugar-Sweetened Beverage Consumption - Adult	not available at co	unty level	20.0%	35.4% (2019)
HIV Diagnosis per 100,000 population	8.8	2020	6.0	15.6 (2019)
Teen (age 15-19) Birth Rate per 1,000 population	not available at co	unty level	10.0	18.7 (2018)
Uninsured (Under age 65)	12.2%	2020	8.0%	10.4% (2021)
Early Prenatal Care	68.5%	2020	80.0%	73.8% (2021)
Suicide Mortality Rate per 100,000 population	16.7	2016-2020	11.10	13.3 (2021)
Infant Mortality per 1,000 births	9.5	2016-2020	6.0	6.9 (2020)
Life Expectancy in Years	75.9	2018-2020	82.0	78.1 (2019)
Primary Care Clinicians (Number of Counties with less than 1,500 population per Primary Care Clinician)	1 to 427 ratio	2021	25% decrease for counties above 1:1500	62:1 (2017)

Source: North Carolina Institute of Medicine. Healthy North Carolina 2030 Scorecard. Available at <a href="https://schs.dph.ncdhhs.gov/units/ldas/hnc.htm">https://schs.dph.ncdhhs.gov/units/ldas/hnc.htm</a>

# **COMMUNITY PRIORITIES**

### PRIORITY SELECTION PROCESS

In October 2022, the Public Health Consultant provided the CHA Planning Team a presentation of summary data findings, which included secondary data and community health survey results. The presentation of summary data findings can be found in *Appendix 3: Consultant's Presentation*. The team met four times face-to-face in November and December 2022 to work on establishing priorities. The importance of broad community involvement from the public, stakeholders, partners, and diverse populations was emphasized. It was concluded that the most feasible way to achieve this was to use a priority setting survey. The intent was that the survey would serve a dual purpose. It would be used as a means to reveal some of the CHA data as well as to gather further input that could be used towards determining priorities.

Survey Monkey was the tool used to create the survey, collect data, and analyze the responses. The survey was made available electronically and via hard copy through various websites, Facebook pages, email distribution lists, in-person meetings, and community events. Hard copies were placed at several sites and were available by calling the Health Department. The survey was conducted via interview style with non-English speaking Hispanic/Latino/Spanish individuals at a community event sponsored by Person County Partnership for Children. Information was published in the local newspaper about where readers could access a hard copy of the survey or the survey link. To access the priority setting survey instrument, see *Appendix 4: Priority Setting Survey*.

The team made efforts towards obtaining survey responses from demographics that mirrored that of the county. This was a challenge as the turnaround time for survey completion was relatively short. There were a little over 450 surveys completed, which was an increase from responses collected in 2018. The survey generated responses from both elected and appointed county officials. Most responses were from females. The Hispanic/Latino/Spanish community was well represented, as was the Native American population. Both of these successes are attributed to partners within the Hispanic/Latin/Spanish and Native American communities. Underrepresented age groups included the 18-19 category as well as those 60 and over. Additionally, the African American population was underrepresented in this survey.

In late November 2022, the CHA Planning Team met to review existing data from a data workbook generated by the Public Health Consultant. The team also reviewed the presentation of summary data findings provided in *Appendix 3: Consultant's Presentation*. That which was reviewed and discussed at length included:

 County mortality and morbidity data and how it compared to a peer county (Bladen County) and the state

- County rates compared to the previous assessment to identify disparities and any trends
- Community health survey data from earlier in 2022 and how it compared to previous CHA surveys

Prioritization methods used by the team included adaptations of a Multi-voting Technique and the Hanlon Method. A Multi-voting Technique is typically used when a long list of health issues/problems must be narrowed down to a top few. The Hanlon Method takes into consideration defined criteria and feasibility factors.

An initial list of issues/problems was established by the group from which to work: overweight/obesity, infant mortality, lack of parenting skills, lack of physical activity, lack of physical activity facilities, smoking/tobacco use, diabetes, education (disease prevention), teen pregnancy, healthy eating, access to healthy foods, mental health, substance abuse, ACEs, suicide, neglect and abuse, violent/angry behavior, housing, income, child care, broadband, transportation, alcohol abuse, issues in school, chronic diseases (diabetes, stroke, heart disease, cancer), and Alzheimer's disease. That lengthy list was then narrowed down to the following 11 issues:

- 1. Overweight/obesity
- 2. Lack of physical activities/facilities
- 3. Substance abuse (drug abuse, alcohol abuse, smoking/tobaccouse)
- 4. Alzheimer's disease
- 5. Diabetes
- 6. Stroke

- 7. Heart disease
- 8. Cancer
- 9. Teen pregnancy
- 10. Healthy eating/access to healthy foods
- Mental health (suicide, neglect and abuse, violent and angry behavior, ACEs)

A Problem Importance Worksheet was useful in helping the group rate each issue/problem based on the following criteria:

- 1. **Magnitude**: How many persons does the issue/problem affect, either actual or potential?
- 2. **Seriousness of Consequences**: What degree of disability or premature death occurs because of the issue/problem? What are the potential burdens to the community if the issue/problem is not addressed?
- 3. Feasibility of Correcting: Is the issue/problem amendable to interventions? What resources of equipment, expertise, personnel, partnerships, funding, community support, etc. are necessary to address the issue/problem? Are those resources available or can they reasonably be acquired?

Other factors taken into consideration by the team when rating problems included:

- Does the issue/problem fall in line with any of the Healthy North Carolina 2030 indicators?
- What keeps recurring in the primary and secondary data?
- What evidence-based strategies, programs, or initiatives might address the issue/problem?
- What is the county's capacity to address the issue/problem?
  - Availability of personnel (professional or volunteer)
  - Availability of expertise
  - Commitment of partners
  - Availability of time
  - Availability of technology, equipment, or supplies
  - Availability of funding (direct or in-kind)
  - Community support

#### **PRIORITIES**

Once the priority setting survey closed, the CHA Planning Team reviewed the results. Due to the underrepresentation of some county demographics in the survey, the results were cautiously considered when factoring them into the ratings and identifying priorities. More consideration was given to the secondary data. After lengthy discussion and careful consideration, the Team concluded that the priorities for the next four years would be **Overweight/Obesity** and **Substance Abuse**.

### PRIORITY 1: OVERWEIGHT/OBESITY

#### Health Indicators

Obesity and overweight are precursors to chronic diseases like diabetes, heart disease and kidney disease, several of which are prevalent in Person County where they result in high mortality rates and numerous hospital admissions. It is a condition that complicates many other diseases and was discovered to be a critical risk factor for poor outcomes with COVID-19 infections.

As cited previously in this report, according to CDC data, the prevalence of diagnosed obesity in Person County was 22.3% in 2019 and averaged 25.5% over the period from 2006 through 2019. Results from the 2022 Person County Community Health Survey showed that 52% of respondents reported that they had been diagnosed as either overweight or obese. Among Person County women who gave birth in 2020, 65% had pre-pregnancy BMIs in the overweight or obese range. In 2016, 2017 and 2018, approximately 30% of 2-to-4-year old children served in WIC and Child Health Clinics were assessed to be overweight or obese.

Obesity/Overweight has been a consistent theme among survey respondents asked to consider the issues facing residents of Person County. More than 50% of survey respondents over the past five survey samples identified it as a leading healthy problem in the county. Lack of exercise and poor eating habits are seen as critical risk factors, with more than 50% of respondents in 2022 identifying each as impactful unhealthy behaviors. Approximately 39% of respondents felt that the lack of recreational facilities and the availability of healthy food choices impacted the well-being of Person County residents. More than half of respondents indicated that they do not get the recommended amount of weekly physical activity.

Also as noted previously, diabetes, a chronic disease closely related to obesity, was the sixth leading cause of death overall in Person County in 2016-2020, with a mortality rate that surpassed the state rate by 25% and had increased 12% since 2001-2005. As previously cited, CDC data estimated the prevalence of diagnosed diabetes among adults aged 20 and older in Person County at 8% in 2019, with an average prevalence of 9% over the period from 2006 through 2019. Sixteen percent of the respondents to the 2022 Person County Community Health Survey reported having received a medical diagnosis of diabetes, and 25% had been diagnosed with pre/borderline diabetes.

### Specific Populations at Risk

The poor and uninsured. Obesity is sometimes, but not exclusively, associated with poverty, as the economically disadvantaged often do not have the same access to healthy food and lifestyle choices as wealthier persons. Members of the community who lack health insurance are always at-risk for poor health outcomes. According to 2020 estimates, 16% of the Person County population lives below the federal poverty level, with higher proportions of children and Black, Indigenous, People of Color (BIPOC) residents living in poverty. Fourteen percent of adults (aged 18-64) in Person County lacked health insurance in 2020.

Children. As a behavior-related health outcome, obesity affects all cross-sections of society, but we do know that habits—good and bad—learned and practiced at a young age can make a difference, which would point to children as perhaps the population most vulnerable to obesity and its life-long effects. Over three years of assessments, a consistent 30% of Person County 2 to 4-year olds were overweight or obese. Food insecurity rates tend to be higher among children, with 24% of Person County children estimated to lack access to enough food for an active, healthy life in 2020.

Adults. While the public is clearly aware of both the prevalence of and risk factors for overweight and obesity, actually addressing the condition continues to be a challenge. While more than half of community health survey respondents having been diagnosed as overweight or obese, more than half also do not get the recommended minimum

amount of weekly physical activity. Adulthood is when the impact of chronic conditions related to overweight and obesity, like high blood pressure, high cholesterol, diabetes, and heart disease begin to have a greater impact on daily life.

# Health Resources Available Addressing Overweight/Obesity

The following is a list of some of the prevention and health promotion resources in Person County. It is by no means an exhaustive list of everything available. These resources are primarily those with which public health has been involved.

Person County Health Department. PCHD collaborates with various community and regional partners to offer evidence-based interventions addressing chronic disease in general and more specifically diabetes and prediabetes. The department delivers the Living Healthy with Diabetes Self-Management Program. In 2017, a Diabetes Prevention Program, focusing on preventing or delaying the onset of diabetes through weight loss and physical activity, was implemented. PCHD continues to take advantage of resources as they become available to partner with other organizations to offer education and outreach around health priorities. Additionally, priorities are addressed through the Healthy Communities Program and several personal health programs.

NC Cooperative Extension - Person County Center. Family and Consumer Science programs offer many educational opportunities to Person County around healthy eating, physical activity, heart disease, cancer, diabetes, prediabetes, weight loss, etc. The Family and Consumer Science Agent co-facilitates both the Living Healthy with Diabetes Self-Management Program and the Diabetes Prevention Program with the Health Department.

Healthy Personians Partnership. Healthy Personians is a community-based partnership that strives to assist the residents of Person County with establishing and maintaining healthy lifestyles. This partnership is committed to being a resource for Person County and helping to link Personians to programs and services that will help them to be productive citizens and live long, healthy lives.

Person County Senior Center. PCSC offers a wide variety of health/wellness programs and resources to the community. Numerous fitness classes are offered daily along with a fully equipped fitness facility. They also recruit assistance from healthcare facilities to offer health screenings periodically. The Senior Center partners with other agencies to offer educational series around healthy eating and chronic disease prevention and management.

Person County Recreation, Arts and Parks. This county department provides opportunities for Personians of all ages and capabilities to be physically active. They offer group fitness classes, yoga, athletic programs, and Special Olympics, just to

name a few. Recreation facilities are available all around the county and include paved walking tracks, playgrounds, gymnasiums, ball fields, etc.

**Local Farmers Markets.** There are two farmers markets in the county. Both are centrally located in the city limits of Roxboro.

Person Memorial Hospital. PMH provides inpatient and outpatient services. Some of the services they offer as related to Person County's health priorities include: cardiology and cardiac rehabilitation services; nutrition therapy; radiology services; surgical services; etc. The county is fortunate to have local mammography and colorectal cancer screening services. PMH offers community education and outreach about chronic disease.

**Person Family Medical Center, Inc.** PFMC is a Federally Qualified Health Center that offers affordable and high-quality health services including primary care, dental services, nutrition counseling, diabetes education, behavioral health, and community outreach.

**Private Medical Practices.** There are several private medical practices in Person County that collaborate with the Health Department to help promote public health services and programs. Local providers participate in community outreach events and serve as guest speakers for educational programs.

Person County Resource Guide. The Health Department makes available a comprehensive resource guide of many services and programs in the county. A plethora of health and human services resources for all ages are listed in the guide. It is available via hard copy at the Health Department and is posted on the department's website.

# **PRIORITY 2: SUBSTANCE ABUSE**

#### Health Indicators

As mentioned earlier, the unintentional poisoning mortality rate in Person County more than doubled from a low of 10.7 in 2011-2015 to 27.6 in 2016-2020. Between 2011 and 2020 there were 63 deaths, 238 hospitalizations, and 971 ED visits due to unintentional poisoning in Person County. Despite the decreasing number of opioids being prescribed and dispensed, opioids were a common substance contributing to these ED visits, hospitalizations, and deaths in Person County. An increasing proportion of opioid deaths across the state, including Person County, involve illicit opioids like heroin and fentanyl.

Administrations of naloxone by community-based agencies or law enforcement agencies were rare in Person County, according to the NC Opioid Action Plan Data Dashboard. The number of patients being treated with buprenorphine increased between 2016 and 2020; the number of uninsured individuals and Medicaid beneficiaries with an opioid use disorder who were served by treatment programs also increased between 2013 and 2021. Substance Use Disorder (SUD) treatment services became available only recently at the FQHC in Person County: in 2021 Person Family Medical Center, Inc. saw 440 SUD patients.

While opioids garner much of the attention and funding, alcohol and other illicit drugs remain an issue. Nineteen percent of survey respondents reported binge drinking one or more times in the past month. Among Person Memorial Hospital emergency department discharges due to psychoactive substance use, alcohol was the most common substance involved: 56% of the 418 discharges in 2019-2022 were for alcohol use, dependence, or abuse.

As of September 2022, two agencies located in Person County were licensed by the state to provide substance abuse treatment. Both agencies provide intensive and comprehensive outpatient treatment. As described previously, respondents to the 2022 Person County Community Health Survey were asked where they would refer someone who sought help for a mental health or drug/alcohol problem: 43% would suggest a crisis hotline, 42% a doctor, and 35% a private counselor or therapist.

# Specific Populations at Risk

The poor and uninsured. The uninsured and those in poverty are always at risk for poor outcomes to their mental health and substance abuse problems because of access issues. In addition, it is not uncommon for persons of any age burdened by economic and other life stressors to seek "relief" in alcohol or drugs. Access to mental health/substance abuse services in this group may be poor; the stigma of being poor or uninsured compounds the already prevalent stigma of addiction disorders.

Youth and the elderly. Youth may initially experiment with drugs or alcohol for other reasons, including peer pressure, risk-taking, and escapism. Youth suffering from depression and other mental health problems may be especially apprehensive to share and discuss their problems with anyone, despite an increased societal awareness of mental health issues. Consequently, youth are especially likely to suffer from undiagnosed and untreated mental health problems. The elderly may fall into prescription drug abuse accidentally, resulting in severe illness or death.

Caucasians. Neither African Americans nor Hispanics comprised large percentages of the ED admissions for substance abuse at Person Memorial Hospital in 2019-2021; the vast majority were white non-Hispanic patients. The overdose death rate is much higher among white non-Hispanic residents (29.5) in Person County compared to Black (7.4) residents.<sup>107</sup>

# Health Resources Available Addressing Substance Abuse

The following is a list of some of the prevention and health promotion resources in Person County. It is by no means an exhaustive list of everything available. These resources are primarily those with which public health has been involved.

Person County Health Department. PCHD collaborates with various community and regional partners to offer evidence-based interventions addressing substance use, primarily relative to tobacco use and tobacco cessation. PCHD continues to take advantage of resources as they become available to partner with other organizations to offer education and outreach around health priorities. Additionally, priorities are addressed through the Healthy Communities Program and several personal health programs.

Person Family Medical Center, Inc. PFMDC is a Federally Qualified Health Center that offers affordable and high-quality health services including primary care, dental services, nutrition counseling, diabetes education, behavioral health, and community outreach.

Freedom House Recovery Center. Freedom House Recovery Center is a non-profit behavioral health care agency that provides a broad continuum of person-centered, comprehensive services for adults and children, who suffer from behavioral issues, mental illness, or addiction.

Insight Human Services. Insight Human Services (IHS) works with community organizations (law enforcement, school systems, health departments, community coalitions, etc.) to reduce the negative impacts of substance misuse. IHS provides evidence-based prevention programming and strategies to prevent the early onset of substance misuse.

Community Impact North Carolina. Community Impact North Carolina (CINC) is committed to preventing alcohol and other drug harms in North Carolina communities. CINC promotes community-centered substance misuse prevention through collaboration, education, community and environmental strategies, and policy advocacy.

Healthy Personians Partnership. Healthy Personians is a community-based partnership that strives to assist the residents of Person County with establishing and maintaining healthy lifestyles. This partnership is committed to being a resource for Person County and helping to link Personians to programs and services that will help them to be productive citizens and live long, healthy lives.

**Opioid Settlement Advisory Committee.** This committee, appointed by the Board of Commissioners, is charged with discussing opioid-related health concerns and issues

impacting the residents of Person County. They are also responsible for advising the Board of Commissioners on options to expend funds to remedy opioid impacts. Additionally, this committee is tasked with planning and hosting an annual meeting, open to the public, to receive input on proposed uses of the settlement funds and to encourage collaboration between local governments.

**Person County First Responders.** Public health's partnerships with local first responders (law enforcement, fire services, and emergency management) extends beyond preparing for and responding to emergencies. Partners also collaborate on prevention and health promotion efforts.

Person County Resource Guide. The Health Department makes available a comprehensive resource guide of many services and programs in the county. A plethora of health and human services resources for all ages are listed in the guide. It is available via hard copy at the Health Department and is posted on the department's website.

### HEALTH RESOURCES NEEDED TO ADDRESS PRIORITIES

While Person County agencies do a tremendous job of pooling resources to make things happen, there is a continuous need for resources (funding, staffing, etc.) to support initiatives addressing priorities.

In previous assessments, it has been noted that there is a need for community-based nutrition and dietitian services. Unfortunately, this has not changed. Existing services are more clinic and in-house based. As chronic diseases and associated risk factors continue to be issues for many Personians, the need for dietary and nutrition consultation is imperative.

For its size, Person County has a substantial number of recreational facilities. However, there is no indoor recreational facility in the county. This has been an ongoing need for many years. A facility of this nature would make provisions for more fitness classes, an aquatics program, etc. An aquatics program would be an asset to the community especially as Person County has an aging population. Alternative fitness programs offering non-weight bearing activities will allow residents with physical limitations to be more active. More recreational programs will not only foster better physical health but mental health also.

# **NEXT STEPS**

Within six months of the completion of Person County's Community Health Assessment, a workgroup, consisting of community leaders, providers, and partners, will collaborate to develop a Community Health Improvement Plan (CHIP) for each of the two selected health priorities. CHIPs will focus on meeting the unmet needs of atrisk groups. CHIPs will be aligned with Healthy North Carolina 2030 focus areas, as well as standards set forth by NC Local Health Department Accreditation and the Department of Health and Human Services/Division of Public Health Consolidated Agreement. They will include evidence-based multilevel interventions targeting health behavior, the physical environment, social and economic factors, and/or clinical care and be both short-term and long-term in nature.

Community Health Improvement Plans for both priorities, demonstrating key characteristics of Results-Based Accountability, will be established and documented in Clear Impact Scorecard (online tool).

# REFERENCES

- 1 "Business Advantages." Person County Economic Development.

  www.personcountyedc.com/business-advantages/raleigh-regional-airport/.

  Accessed 4 January 2023.
- 2 "Transportation: Person Area Transportation System (PATS)." Person County Government. <a href="www.personcountync.gov/government/departments-i-z/transportation-pats">www.personcountync.gov/government/departments-i-z/transportation-pats</a>. Accessed 4 January 2023.
- 3 Person County 2011 Community Health Assessment, Volume One. October 2011. Person County Health Department.
- "Annual County Projections (2020-2029, 2030-2039, 2040-2050)." North Carolina Office of State Budget and Management, County/State Population Projections, <a href="https://www.osbm.nc.gov/demog/county-projections">www.osbm.nc.gov/demog/county-projections</a>. Accessed 13 August 2022.
- Table DP05: ACS Demographic and Housing Estimates." 2016-2020 American Community Survey 5-Year Estimates, US Census Bureau, data.census.gov/. Accessed 13 August 2022.
- 6 "Table S0101: Age and Sex." 2016-2020 American Community Survey 5-Year Estimates, US Census Bureau, data.census.gov/. Accessed 14 August 2022.
- 7 "Sex and Single Years of Age (2000-2050)." North Carolina Office of State Budget and Management, County/State Population Projections, <a href="https://www.osbm.nc.gov/demog/county-projections">www.osbm.nc.gov/demog/county-projections</a>. Accessed 14 August 2022.
- Table C16002: Household Language by Household Limited English-Speaking Status." 2016-2020 American Community Survey 5-Year Estimates, US Census Bureau, data.census.gov/. Accessed 14 August 2022.
- 9 "Table S2101: Veteran Status." 2016-2020 American Community Survey 5-Year Estimates, US Census Bureau, data.census.gov/. Accessed 14 August 2022.
- "Table S1810: Disability Characteristics." 2016-2020 American Community Survey 5-Year Estimates, US Census Bureau, data.census.gov/. Accessed 15 August 2022.
- "Table B01001I: Sex by Age (Hispanic or Latino)." 2016-2020 American Community Survey 5-Year Estimates, US Census Bureau, data.census.gov/. Accessed 15 August 2022.
- "County Distress Rankings (Tiers) 2023." *NC Department of Commerce*, Grants and Incentives, November 2022, <a href="www.nccommerce.com/grants-incentives/county-distress-rankings-tiers">www.nccommerce.com/grants-incentives/county-distress-rankings-tiers</a>. Accessed 16 August 2022.
- "Table DP03: Selected Economic Characteristics." 2016-2020 American Community Survey 5-Year Estimates, US Census Bureau, data.census.gov/. Accessed 16 August 2022.
- "Quarterly Census Employment and Wages (QCEW), 2021." NC Department of Commerce, Demand Driven Data Delivery, <a href="dd-nccommerce.com/QCEWSelection.aspx">dd-nccommerce.com/QCEWSelection.aspx</a>. Accessed 16 August 2022.

- "Labor Force/Local Area Unemployment Statistics (LAUS)." *NC Department of Commerce*, Demand Driven Data Delivery, <a href="databases">d4.nccommerce.com/LausSelection.aspx</a>. Accessed 16 August 2022.
- "About the Living Wage Calculator." Living Wage Calculator. 2022.
  Massachusetts Institute of Technology. <u>livingwage.mit.edu.</u> Accessed 31 August 2022
- 17 Glasmeier, Amy K. Living Wage Calculator. 2022. Massachusetts Institute of Technology. <u>livingwage.mit.edu</u>. Accessed 17 August 2022.
- "Table DP03: Selected Economic Characteristics."

  [Years as noted] American Community Survey 5-Year Estimates, US Census Bureau, data.census.gov/. Accessed 17 August 2022.
- "Table S1701: Poverty Status in the Past 12 Months." [Years as noted] American Community Survey 5-Year Estimates, US Census Bureau, data.census.gov/.
  Accessed 17 August 2022.
- "Table DP04: Selected Housing Characteristics." [Years as noted] American Community Survey 5-Year Estimates, US Census Bureau, data.census.gov/. Accessed 31 August 2022.
- "Table S2504: Physical Housing Characteristics for Occupied Housing Units." [Years as noted] American Community Survey 5-Year Estimates, US Census Bureau, data.census.gov/. Accessed 31 August 2022.
- 22 Ibid.
- 23 2022 Person County Community Health Survey Results.
- 24 "Table S2801: Types of Computers and Internet Subscriptions." 2016-2020 American Community Survey 5-Year Estimates, US Census Bureau, data.census.gov/. Accessed 23 August 2022.
- 25 "Table S1501: Educational Attainment." 2016-2020 American Community Survey 5-Year Estimates, US Census Bureau, data.census.gov/. Accessed 1 September 2022.
- "PIAAC US Skills Map: State and County Indicators of Adult Literacy and Numeracy." National Center for Education Statistics, <a href="https://nces.ed.gov/surveys/piaac/skillsmap/">nces.ed.gov/surveys/piaac/skillsmap/</a>. Accessed 1 September 2022.
- "Child Care Statistical Report, July 2022." NC DHHS, Division of Child Development and Early Education, Child Care Snapshot, <a href="https://ncchild-care-snapshot/child-care-statistical-report">ncchildcare.ncdhhs.gov/County/Child-Care-Snapshot/Child-Care-Statistical-Report</a>. Accessed 1 September 2022.
- 28 "NC School Report Cards, by School District." *NC Department of Public Instruction*, <u>ncreports.ondemand.sas.com/src/</u>. Accessed 1 September 2022.
- 29 "2020-2021 Directory of Schools by County." *NC Department of Administration*, Private School Information, <u>ncadmin.nc.gov/public/private-school-information/nc-directory-private-schools</u>. Accessed 1 September 2022.
- 30 "High School Dropout Counts and Rates (Table D5)." [Years as Noted] Annual Reports Consolidated Data Reports, NC Department of Public Instruction, www.dpi.nc.gov/data-reports/dropout-and-discipline-data/discipline-alp-and-dropout-annual-reports. Accessed 1 September 2022.

- 31 "4-Year Cohort Graduation Rate Report, 2017-18 Entering 9th Graders Graduating in 2020-21 or Earlier LEA Results." NC Department of Public Instruction <a href="www.dpi.nc.gov/districts-schools/testing-and-school-accountability/school-accountability-and-reporting/cohort-graduation-rates.">www.dpi.nc.gov/districts-schools/testing-and-school-accountability-and-reporting/cohort-graduation-rates.</a>
  Accessed 1 September 2022.
- "Crime in North Carolina Annual Summaries [Years as noted]." *NC State Bureau of Investigation*, <a href="ncsbi.gov/Services/Crime-Statistics/Crime-in-North-Carolina-Annual-Summaries">ncsbi.gov/Services/Crime-Statistics/Crime-in-North-Carolina-Annual-Summaries</a>. Accessed 2 September 2022.
- "County Rates, Ten Year Trend." 2017, NC State Bureau of Investigation, Crime Reporting, crimereporting.ncsbi.gov/. Accessed 2 September 2022.
- "Arrests and Clearance County Arrests by Offense by Age." 2017, *NC State Bureau of Investigation*, Crime Reporting, <u>crimereporting.ncsbi.gov/</u>. Accessed 2 September 2022.
- 35 "2018 and 2019 Maps of Clandestine Lab Responses." *NC State Bureau of Investigation*, <a href="www.ncsbi.gov/Divisions/Field-Operations/Clandestine-Labs/Meth-Lab-Busts">www.ncsbi.gov/Divisions/Field-Operations/Clandestine-Labs/Meth-Lab-Busts</a>. Accessed 2 September 2022.
- "County Databooks" [Years as noted], NC Department of Public Safety, Juvenile Justice, ncdps.gov/Juvenile-Justice/Community-Programs/Juvenile-Crime-Prevention-Councils/JCPC-Planning-Process/County-Databooks. Accessed 2 September 2022.
- 37 FY20-21 System Flow, FY20-21 JCPC Risk by County and SBOs, and FY20-21 6-month Distinct Needs VLOOKUP Version. Personal communication from Walter Crews, JCPC Central Area Consultant to LeighAnn Creson, Quality Assurance Specialist, Person County Health Department. 17 May 2022.
- "County Statistics [Years as noted]." *NC Department of Administration*, Council for Women Domestic Violence Commission, <u>ncadmin.nc.gov/about-doa/divisions/council-for-women/women-statistics</u>. Accessed 3 September 2022.
- "Domestic Violence Homicide Report [Years as noted]." *NC State Bureau of Investigation*, <a href="www.ncsbi.gov/Services/SBI-Statistics/Domestic-Violence-Report">www.ncsbi.gov/Services/SBI-Statistics/Domestic-Violence-Report</a>. Accessed 3 September 2022.
- Duncan, D.F., Stewart, C.J., Vaughn, J.S., Guest, S., Rose, R.A., Malley, K., and Gwaltney, A.Y. (2018). "Reports of Abuse and Neglect Type of Finding/Decision." *Management Assistance for Child Welfare, Work First and Food & Nutrition Services in North Carolina* (V3.21), <a href="mailto:ssw.unc.edu/ma/">ssw.unc.edu/ma/</a>. Accessed 3 September 2022.
- 41 "Fast Facts: Preventing Adverse Childhood Experiences." *CDC*, Violence Prevention, <a href="www.cdc.gov/violenceprevention/aces/fastfact.html">www.cdc.gov/violenceprevention/aces/fastfact.html</a>. Retrieved 7 January 2023.
- 42 "Table S1101: Households and Families." 2016-2020 American Community Survey 5-Year Estimates, US Census Bureau, data.census.gov/. Accessed 23 August 2022.
- 43 "Table 1002: Grandparents." 2016-2020 American Community Survey 5-Year Estimates, US Census Bureau, data.census.gov/. Accessed 23 August 2022.

- "Air Quality Index Reports, 2021." *US EPA*, Air Data, <u>www.epa.gov/outdoor-air-quality-index-report</u>. Accessed 6 September 2022.
- 45 "TRI Release Reports: Geography Reports, 2020." *US EPA,* TRI Explorer, enviro.epa.gov/triexplorer/tri\_release.geography. Accessed 6 September 2022.
- "Public Health Statement for Zinc." *Agency for Toxic Substances and Disease Registry*, 18 March 2014, <a href="https://wwwn.cdc.gov/TSP/PHS/PHS.aspx?phsid=300&toxid=54">https://wwwn.cdc.gov/TSP/PHS/PHS.aspx?phsid=300&toxid=54</a>. Accessed 8 January 2023.
- 47 "Safe Drinking Water (SDWIS) Search, by geography." *US EPA*, <a href="https://www.epa.gov/enviro/sdwis-search">https://www.epa.gov/enviro/sdwis-search</a>. Accessed 6 September 2022.
- 48 "FY20-21 County Per Capita Report." North Carolina Department of Environment and Natural Resources, Solid Waste Management, deq.nc.gov/about/divisions/waste-management/solid-waste-section/resources-and-data/solid-waste-management-annual-reports. Accessed 8 September 2022.
- "FY20-21 County Waste Disposal Report." North Carolina Department of Environment and Natural Resources, Solid Waste Management, deq.nc.gov/about/divisions/waste-management/solid-waste-section/resources-and-data/solid-waste-management-annual-reports. Accessed 8 September 2022
- "Solid Waste Permitted Facilities." North Carolina Department of Environment and Natural Resources, Solid Waste Management, deq.nc.gov/about/divisions/waste-management/solid-waste-section/solid-waste-permitted-facility-information-and-guidance/solid-waste-facility-lists. Accessed 8 September 2022.
- Duncan, D.F., Stewart, C.J., Vaughn, J.S., Guest, S., Rose, R.A., Malley, K., and Gwaltney, A.Y. (2018). "Table of Summary Data: Race and Age Breakdown. Food and Nutrition Services." *Management Assistance for Child Welfare, Work First and Food & Nutrition Services in North Carolina* (V3.21), <a href="mailto:ssw.unc.edu/ma/">ssw.unc.edu/ma/</a>. Accessed 16 August 2022.
- "Economically Disadvantaged Student Data SY 2019-2020 (final)." *Public Schools of North Carolina*, Child Nutrition Division: <a href="mailto:childnutrition.ncpublicschools.gov/information-resources/eligibility/data-reports/data-reports.">childnutrition.ncpublicschools.gov/information-resources/eligibility/data-reports/data-reports.</a> Accessed 16 August 2022.
- "Food Insecurity among Overall (all ages) Population." *Feeding America*, Map the Meal Gap, <u>map.feedingamerica.org/</u>. Accessed 16 August 2022.
- "Table B25045: Tenure by Vehicles Available by Age of Householder." 2016-2020 American Community Survey 5-Year Estimates, US Census Bureau, data.census.gov/. Accessed 17 August 2022.
- Table S0801: Commuting Characteristics by Sex". 2016-2020 American Community Survey 5-Year Estimates, US Census Bureau, data.census.gov/. Accessed 17 August 2022.

- "Reported Pregnancies: Pregnancy Rates by Race/Ethnicity for Women by Age [Years as noted]. *NC Center for Health Statistics*, Vital Statistics, <a href="mailto:schs.dph.ncdhhs.gov/data/vital.cfm">schs.dph.ncdhhs.gov/data/vital.cfm</a>. Accessed 22 September 2022.
- 57 Ibid.
- "Reported Pregnancy Data [criteria as noted]." NC State Center for Health Statistics, Health Data Query System, <a href="mailto:schs.dph.ncdhhs.gov/interactive/query/preg/preg.cfm">schs.dph.ncdhhs.gov/interactive/query/preg/preg.cfm</a>. Accessed 22 September 2022.
- 59 "NC Live Births by County of Residence, Number with Interval from Last Delivery to Conception of Six Months or Less." NC State Center for Health Statistics, 2022 County Health Databook, <a href="mailto:schs.dph.ncdhhs.gov/data/databook/">schs.dph.ncdhhs.gov/data/databook/</a>. Accessed 22 September 2022.
- "Birth Indicator Tables by State and County [years as noted]." NC State Center for Health Statistics, 2022 County Health Data Book, <a href="mailto:schs.dph.ncdhhs.gov/data/databook/">schs.dph.ncdhhs.gov/data/databook/</a>. Accessed 22 September 2022.
- 61 Ibid.
- "Low birthweight." *March of Dimes*, June 2021, <u>www.marchofdimes.org/find-support/topics/birth/low-birthweight</u>. Accessed 9 January 2023.
- "Low (<2500 grams) and Very Low (<1500 grams) Weight Births by Race/Ethnicity." *NC State Center for Health Statistics*, 2022 County Health Data Book, <a href="mailto:schoolbo.com/schoolb
- "Infant Death Rates per 1,000 Live Births [Years as noted]." NC State Center for Health Statistics, 2022 County Health Data Book, <a href="mailto:schs.dph.ncdhhs.gov/data/databook/">schs.dph.ncdhhs.gov/data/databook/</a>. Accessed 22 September 2022.
- 65 Ibid.
- "Life Expectancy at Birth for State 2020 and County 2018-2020." NC State Center for Health Statistics, 2022 County Health Data Book, <a href="mailto:schs.dph.ncdhhs.gov/data/databook/">schs.dph.ncdhhs.gov/data/databook/</a>. Accessed 23 September 2022.
- 67 "2015-2019 Race-Specific and Sex-Specific Age-Adjusted Death Rates." NC State Center for Health Statistics, 2022 County Health Data Book, <a href="mailto:schs.dph.ncdhhs.gov/data/databook/">schs.dph.ncdhhs.gov/data/databook/</a>. Accessed 23 September 2022.
- Vital Statistics: Volume 2, Leading Causes of Death 2020 [for select causes of death as requested]. Personal communication from Zachary Schafer, Statistician, NC State Center for Health Statistics to Annika Pfaender, Public Health Consultant. 8 November 2022.
- 69 Ibid.
- "Death Counts and Crude Death Rates per 100,000 for Leading Causes of Death, by Age Groups, 2016-2020." NC State Center for Health Statistics, 2022 County Health Data Book, <a href="schoolsole-school-schoo
- "Cancer Mortality Rates" and "Cancer Incidence Rates." NC State Center for Health Statistics, Cancer Annual Reports, <a href="schoolsows-schoolsows-ncdhhs.gov/data/cancer.cfm">schs.dph.ncdhhs.gov/data/cancer.cfm</a>. Accessed 23 September 2022.
- 72 Ibid.

- "County-Level Data: Diagnosed Diabetes Prevalence." *CDC*, National Diabetes Surveillance System, <u>gis.cdc.gov/grasp/diabetes/diabetesatlas-surveillance.html.</u> Accessed 24 September 2022.
- "County-Level Data: Risk Factors for Diabetes: Obesity." *CDC*, National Diabetes Surveillance System, <u>gis.cdc.gov/grasp/diabetes/diabetesatlassurveillance.html.</u> Accessed 24 September 2022.
- 75 "2018 Obesity in Children 2 through 4 by County." North Carolina Pediatric Nutrition and Epidemiology Surveillance System (NC-PedNESS). Eat Smart Move More, 2022, <a href="www.eatsmartmovemorenc.com/facts/#facts-dataChildren">www.eatsmartmovemorenc.com/facts/#facts-dataChildren</a>. Accessed 24 September 2022.
- 76 Communicable Disease Reports (2015-2021). Personal communication from LeighAnn Creson, Health Educator, Person County Health Department, to Annika Pfaender, Public Health Consultant, 28 June 2022.
- "North Carolina 2020 STD Surveillance Report, Table 1." *NC Division of Public Health*, Epidemiology Section, October 2021, <a href="mailto:epi.dph.ncdhhs.gov/cd/stds/annualrpts.html">epi.dph.ncdhhs.gov/cd/stds/annualrpts.html</a>. Accessed 24 September 2022.
- 78 "North Carolina 2020 STD Surveillance Report, Table 2." *NC Division of Public Health*, Epidemiology Section, October 2021, <a href="mailto:epi.dph.ncdhhs.gov/cd/stds/annualrpts.html">epi.dph.ncdhhs.gov/cd/stds/annualrpts.html</a>. Accessed 24 September 2022.
- 79 "North Carolina 2020 HIV Surveillance Report, Table 3." NC Division of Public Health, Epidemiology Section, November 2021, <a href="mailto:epi.dph.ncdhhs.gov/cd/stds/annualrpts.html">epi.dph.ncdhhs.gov/cd/stds/annualrpts.html</a>. Accessed 24 September 2022.
- "LME Annual Report [Fiscal Year as noted]." *NC DHHS*, Division of MH/DD/SAS, www.ncdhhs.gov/divisions/mhddsas/reports/annual\_statistical\_reports.

  Accessed 24 September 2022.
- Person County Emergency Medical Services Call Response Summaries FY18-19 through FY21-22. Personal communication from LeighAnn Creson, Health Educator, Person County Health Department to Annika Pfaender, Public Health Consultant, 25 July 2022.
- "Unintentional Poisoning Mortality Rates per 100,000." NC State Center for Health Statistics, County Health Data Book. schs.dph.ncdhhs.gov/data/databook/. Accessed 30 September 2022.
- "County-Level Overdose Data Tables." *Injury and Violence Prevention Branch*, www.injuryfreenc.ncdhhs.gov/DataSurveillance/Poisoning.htm. Accessed 30 September 2022.
- "Metrics" [select indicator and place]. *NC Opioid and Substance Use Action Plan Data Dashboard*, <u>www.ncdhhs.gov/opioid-and-substance-use-action-plandata-dashboard</u>. Accessed 30 September 2022.
- "Medicare Part D Opioid Prescribing Rates By Geography." Centers for Medicaid and Medicare Services, data.cms.gov/summary-statistics-on-use-and-payments/medicare-medicaid-opioid-prescribing-rates/medicare-part-d-opioid-prescribing-rates-by-geography. Accessed 30 September 2022.

- "Small Area Health Insurance Estimates, [Years as noted]." *US Census Bureau*, SAHIE Interactive Data Tool, <a href="www.census.gov/data-tools/demo/sahie/#/">www.census.gov/data-tools/demo/sahie/#/</a>. Accessed 30 September 2022.
- "[Years as noted] Annual Unduplicated Enrollment Counts by County and Budget Groups." NC Medicaid, Medicaid and Health Choice Enrollment Reports, <a href="mailto:medicaid.ncdhhs.gov/medicaid-and-health-choice-enrollment-reports">medicaid.ncdhhs.gov/medicaid-and-health-choice-enrollment-reports</a>. Accessed 30 September 2022.
- "NC Health Professional Supply Data: Interactive Supply Visualization." *Cecil B Sheps Center for Health Services Research*, Program on Health Workforce Research and Policy, <a href="mailto:nchealthworkforce.unc.edu/interactive/supply/">nchealthworkforce.unc.edu/interactive/supply/</a>. Accessed 30 September 2022.
- 89 Ibid.
- 90 "Services." *Person Memorial Hospital*, <a href="https://www.personhospital.com/services">https://www.personhospital.com/services</a>. Accessed 9 January 2023.
- 91 "Department Services." Person County Health Department, www.personcountync.gov/government/departments-a-h/health-department/department-services. Accessed 9 January 2023.
- 92 "Services." *Person Family Medical Center, Inc.*, <u>www.personfamilymedical.com/services</u>. Accessed 9 January 2023.
- "Program Grantee Profiles: Person Family Medical Center Inc." *US Health Resources and Services Administration*, <a href="https://data.hrsa.gov/tools/data-reporting/program-data?grantNum=H80CS00483">https://data.hrsa.gov/tools/data-reporting/program-data?grantNum=H80CS00483</a>. Accessed October 1, 2022.
- "Emergency Medical Services." Person County Government, <u>www.personcountync.gov/government/departments-a-h/emergency-services/emergency-medical-services.</u> Accessed 10 January 2022.
- Person County Emergency Medical Services Call Response Summaries FY18-19 through FY21-22. Personal communication from LeighAnn Creson, Health Educator, Person County Health Department to Annika Pfaender, Public Health Consultant, 25 July 2022.
- "NC LEA School Nurse/Student Ratio Map." *NC DHHS*, School Nursing Support, www.dph.ncdhhs.gov/wch/doc/stats/schoolnursecolo2019 20EndYr.pdf.
  Accessed 6 September 2022.
- "School Nurse Contact List." *Person County Schools*, Student Support Services, www.pcsnc.org/Page/418. Accessed 10 January 2022.
- 98 2018-2019 School Health Services Report. Personal communication from LeighAnn Creson, Health Educator, Person County Health Department to Annika Pfaender, Public Health Consultant, 17 May 2022.
- "Licensed Facilities: Adult Care Homes, Family Care Homes, and Nursing Facilities." *NC DHHS*, Division of Health Services Regulation, September 2022, info.ncdhhs.gov/dhsr/reports.htm. Accessed 5 September 2022.
- "Table 10A: Inventory of Nursing Home and Hospital Nursing Care Beds" and "Table 10C: Nursing Care Bed Need Projections for 2025." 2022 State Medical Facilities Plan, 1 January 2022, info.ncdhhs.gov/dhsr/ncsmfp/2022/2022-SMFP.pdf. Accessed 5 September 2022.

- "Licensed Facilities: Home Care Only, Home Care with Hospice, Home Health Only, and Home Health with Hospice Facilities." *NC DHHS*, Division of Health Services Regulation, September 2022, <a href="mailto:info.ncdhhs.gov/dhsr/reports.htm">info.ncdhhs.gov/dhsr/reports.htm</a>. Accessed 5 September 2022.
- "Get Help." *Vaya Health*, <a href="https://www.vayahealth.com/get-help/">https://www.vayahealth.com/get-help/</a>. Accessed 5 September 2022.
- "Licensed Facilities: Mental Health Facilities." *NC DHHS*, Division of Health Services Regulation, September 2022, <u>info.ncdhhs.gov/dhsr/reports.htm</u>. Accessed 5 September 2022.
- "Licensed Facilities: Ambulatory Surgical Listing." *NC DHHS*, Division of Health Services Regulation, September 2022, <u>info.ncdhhs.gov/dhsr/reports.htm</u>. Accessed 5 September 2022.
- "Dialysis Facility Compare." *Medicare.gov*, <u>www.medicare.gov/care-compare/?providerType=DialysisFacility&redirect=true</u>. Accessed 5 September 2022.
- "Top Service Requests Categories." 211 Counts, North Carolina, <a href="https://nc.211counts.org/">https://nc.211counts.org/</a>. Accessed 10 January 2022.
- 107 "Metric: Equity [Deaths by racial group]." *NC Opioid and Substance Use Action Plan Data Dashboard*, <u>www.ncdhhs.gov/opioid-and-substance-use-action-plandata-dashboard</u>. Accessed 13 January 2022.

## APPENDIX 1 – GLOSSARY OF ABBREVIATIONS & HEALTH DATA DEFINITIONS

ACS American Community Survey, from the US Census Bureau NC OSBM North Carolina Office of State Budget and Management

NC SCHS North Carolina State Center for Health Statistics

BIPOC Black, Indigenous, People of Color AI/AN American Indian/Alaska Native

CY Calendar Year
FY Fiscal Year
SY School Year

PMH Person Memorial Hospital ED Emergency Department

IP Inpatient

LME Local Management Entity

IVP Injury and Violence Prevention Branch
BRFSS Behavioral Risk Factor Surveillance System

OUD Opioid Use Disorder

CHIP Children's Health Insurance Program

MCHIP Medicaid-Children's Health Insurance Program (expansion of CHIP)

TANF Temporary Aid to Needy Families

AFDC Aid to Families with Dependent Children

FQHC Federally Qualified Health Center

Routinely collected surveillance data can be used to describe—and compare—the health status of communities. These data, which are readily available in the public domain, typically use standardized definitions. Some of the important terms used in this section of the report are defined or explained below, as excerpted from the consultant's comprehensive CHNA report:

- Mortality rate The mortality rate, or the rate of death, is calculated by dividing the number of deaths in a target population in a given time period due to a specific cause by the total number of persons in the target population in the same period. Mortality rate typically is described as number of deaths per 100,000 persons.
- Age-adjustment Many factors can affect the risk of death, including race, gender, occupation, education and income. The most significant factor is age, because as a population ages, its collective risk of death increases. In order to compare mortality data from one community with the same kind of data from another, it is necessary first to control for differences in the age composition of the communities being compared. This is accomplished by age-adjusting the data, a statistical manipulation usually performed by the professionals responsible for collecting and cataloging health data.

- Aggregate data Aggregation of data combines annual data gathered over a
  multi-year period, usually three or five years. The practice of presenting data that
  are aggregated avoids the instability typically associated with using highly variable
  year-by-year data consisting of relatively few cases or deaths. Aggregating annual
  counts over a five-year period before calculating a rate is a method commonly
  used by the NC State Center for Health Statistics (NCSCHS). Sometimes even
  aggregating data is not sufficient, so the NCSCHS recommends that all rates based
  on fewer than 20 events—whether covering an aggregate period or not—be
  considered "unstable" and interpreted only with caution.
- Morbidity Morbidity as used in this report refers generally to the presence of injury, sickness or disease (and sometimes the symptoms and/or disability resulting from those conditions) among the living population. Morbidity data usually is presented as a percentage or a count, but not a rate.
- **Prevalence** Prevalence refers to the number of *existing* cases of a disease or health condition in a population at a defined point in time or during a defined period. Prevalence is usually expressed as a *proportion*, not a rate.
- Incidence Incidence is the population-based *rate* at which *new* cases of a disease occur and are diagnosed. It is calculated by dividing the number of newly diagnosed cases of a disease or condition during a given period by the population size during that period. Typically, the resultant value is multiplied by 100,000 and is expressed as cases per 100,000; sometimes the multiplier is a smaller number, such as 10,000.
- **Pregnancy rate** The pregnancy rate is the number of pregnancies per 1,000 women of target reproductive age. In this report, the target ages are "all women of reproductive age" (15-44 years) and "teen women" (15-19 years).

### Person County Community Health Survey

Person County Health Department and other agencies will use survey results to better understand and address community health needs. Answers will not be linked back to you. If you have already taken this survey on paper or electronically, **PLEASE DO NOT TAKE IT AGAIN.** 

We	e ask that you ONLY complete this	survey if you are 18 or older <u>AND</u> l	ive and/or work in Person County.
1.	Are you 18 or older? Yes (g	o to next question) No (pleas	e stop here)
<b>2</b> .	Do you live and/or work in Person (	County? Yes (go to next section)	No (please stop here)
3.		think are the <u>FIVE</u> (5) HEALTH PROE nmunity. Remember to check only F	
	_ Accidental injuries (e.g., falls, drowning, poisoning, gun accidents, etc.) _ Alzheimer's disease _ Cancer _ Dental health _ Diabetes _ Heart disease/heart attack _ HIV/AIDS _ Infant death _ Infectious/contagious diseases   (e.g., COVID, flu, pneumonia, etc.)	<ul> <li>Kidney disease</li> <li>Liver Disease</li> <li>Lung disease (e.g., asthma, emphysema, COPD, chronic bronchitis)</li> <li>Mental health (e.g., depression, anxiety, intellectual or cognitive disabilities, etc.)</li> <li>Motor vehicle accident injuries</li> <li>Obesity/overweight</li> <li>Pre-diabetes/Borderline</li> <li>Diabetes</li> </ul>	<ul> <li>Sexually transmitted infections (e.g., chlamydia, gonorrhea)</li> <li>Stroke</li> <li>Substance abuse (e.g., alcohol, prescription drugs, illegal drugs, tobacco, etc.)</li> <li>Teenage pregnancy</li> <li>Other (please specify):</li> </ul>
4.		think are the <u>FIVE</u> (5) UNHEALTHY E Person County community. <b>Remembe</b>	<del>_</del>
	Alcohol abuse Drug abuse (prescription drugs and illegal drugs) Having unsafe sex Lack of exercise/poor physical fitness Lack of parenting skills Not getting vaccines ("shots") to prevent disease	<ul> <li>Not using child safety seats</li> <li>Not using seatbelts</li> <li>Not going to a dentist for preventive checkups and cleanings</li> <li>Not going to the doctor for preventive check-ups and screenings</li> <li>Not getting prenatal (pregnancy) care</li> </ul>	Poor eating habits Poor preparation for disasters and emergencies Reckless/drunk driving Self-Harm (other than suicide) Smoking/tobacco use/vaping Suicide Violent, angry behavior Other (please specify):

5.	<ol> <li>Put a check mark next to what you think are the <u>FIVE</u> (5) SOCIAL ISS quality of life in the Person County community. Remember to check</li> </ol>	
	Gang activity Unsafe/unma Homelessness Unsafe school Human Trafficking bullying, etc.	on options ent/underemployment aintained roads ols (e.g., in/at-school crime, violence,
6.	6. Put a check mark next to what you think are the FIVE (5) SERVICE IS quality of life in the Person County community. Remember to check the second s	<del>-</del> -
	Affordability of health services Lack of emer Affordability of housing Lack of/inade Availability of healthy food choices in Lack of health restaurants and grocery stores Lack of access to high speed internet community empty acceptable to the community of the community o	ational facilities (e.g., parks, trails, centers, etc.) portation options
7.	7. Where do you get <b>most</b> of your health-related information or advice?	Choose <b>only one (1)</b> answer.
	<ul> <li>Friends and family</li> <li>Doctor/nurse</li> <li>Health Department</li> <li>Hospital</li> <li>Help lines</li> <li>Newspaper/magazine/TV</li> <li>Pharmacist</li> <li>School</li> </ul>	Church Internet Other
8.	8. Where do you go most often when you are sick? Choose only one (	1) answer.
	Health Department Other	ily Medical and Dental Centers ly get care when I'm sick

9.	Where do you go for health care (well care and/or sick care)? Choose only one (1) answer.
	Person County Outside Person County Both
10.	Was there a time in the past 12 months when you needed <b>medical care</b> <u>but could not get it</u> ? Choose <b>as many</b> answers as you need to.
	<ul> <li>No</li> <li>Yes, because I couldn't afford it.</li> <li>Yes, because I didn't have transportation to get there.</li> <li>Yes, because I was treated unfairly because of my race, ethnicity, or sexual orientation.</li> <li>Yes, because my health insurance didn't cover what I needed.</li> <li>Yes, because the provider (doctor, clinic or hospital) would not take my insurance or Medicaid.</li> <li>Yes, because it took too long to get an appointment.</li> <li>Yes, because the doctor wasn't taking new patients.</li> <li>Yes, because of COVID.</li> <li>Yes, because of a language barrier.</li> </ul>
11.	Was there a time in the past 12 months when you needed a <b>medically necessary prescription</b> <u>but could not get it</u> ? Choose <b>as many</b> answers as you need to.
	<ul> <li>No</li> <li>Yes, because I couldn't afford it</li> <li>Yes, because I didn't have transportation to get there.</li> <li>Yes, because I was treated unfairly because of my race, ethnicity, or sexual orientation.</li> <li>Yes, because I my health insurance didn't cover what I needed.</li> <li>Yes, because the pharmacy would not take my insurance or Medicaid.</li> <li>Yes, because the medication was not available.</li> <li>Yes, because of COVID.</li> <li>Yes, because of a language barrier.</li> </ul>
12.	Was there a time during the past 12 months when you needed <b>dental care</b> <u>but could not get it</u> ? Choose <b>as many</b> answers as you need to.
	<ul> <li>No</li> <li>Yes, because I couldn't afford it.</li> <li>Yes, because I didn't have transportation to get there.</li> <li>Yes, because I was treated unfairly because of my race, ethnicity, or sexual orientation.</li> <li>Yes, because I my dental insurance didn't cover what I needed.</li> <li>Yes, because the dentist would not take my insurance or Medicaid.</li> <li>Yes, because it took too long to get an appointment.</li> <li>Yes, because the dentist wasn't taking new patients.</li> <li>Yes, because of COVID.</li> <li>Yes, because of a language barrier.</li> </ul>

13.	•		e for a <b>mental health or a drug/alco</b> as many answers as you need to.	hol abuse problem, who
	Minister/religio	se Recovery Center ous official rial Hospital Emergency Ro	Person Family Medica Private counselor or t School counselor, nu Support group (e.g., A Not sure/don't know Other (please specify	herapist rse or social worker AA, Al-Anon)
14.		=	on how many days during the past rat one sitting? Choose <b>only one (1)</b>	
	None	One or two times	Three or four times	Five or more times
15.	How often do you si	moke cigarettes?		
	Every day	Some days	Not at all	
16.	How often do you u	use smokeless tobacco (che	ewing tobacco, dip, snuff, etc.)?	
	Every day	Some days	Not at all	
17.	How often do you us	se Electronic Nicotine Deliv	rery products (e-cigarettes, vaping pr	roducts, etc.)?
	Every day	Some days	Not at all	
18.	Where would you go answers as you nee	•	quit using any tobacco or vaping p	product? Choose as many
	products Not applicable Church/religio	e: I don't smoke or use any t e: I don't want to quit us leader e counselor/therapist	tobacco Health Department Pharmacy/over-the-co QuitLineNC Not sure/don't know	ounter product

19.	Have you ever been told by a <b>doctor</b> , <b>nur</b> in the following list? Please answer <b>every</b>		ealth profe	<b>ssional</b> that y	ou have any of the conditions
	Angina/heart disease Lung disease (emphysema, COPD, chronic br Cancer Depression or anxiety Diabetes (not during pregnancy) Pre-diabetes/borderline diabetes High blood pressure High cholesterol Overweight/obesity	· _	_ Yes _ Yes _ Yes _ Yes _ Yes _ Yes _ Yes _ Yes _ Yes	No No No No No No No No	Don't know
20.	In the past year, have you:				
	Had a routine/annual physical or check-up Been to the dentist/dental hygienist Had your blood pressure checked Had your cholesterol checked Had a mammogram Had a colonoscopy	Yes Yes Yes Yes Yes	No No No No No	N/A N/A	Delayed due to COVID
21.	During a normal week, other than in your of moderate physical activity a week OR 75 r	-			
	YesNo				
22.	During the past 30 days, have you or some was not prescribed to them?	eone you knov	wn used an	illegal drug or	taken a prescription drug that
	YesNoI	Don't know			
23.	Do you keep your medicine (whether over	-the-counter o	r prescriptio	n) in a locked	place?
	YesNoS	Some medicin	e is locked		

The following questions ask about events that happened during your childhood. Adverse childhood experiences affect children and families across all communities and can have long-term effects on adult health and wellness. This is a sensitive topic and some people may feel uncomfortable with these questions. At the end of this section, you will be provided phone numbers for organizations that can provide information and referral for these issues. Please keep in mind that you can skip any question you do not want to answer. All questions refer to the time period before you were 18 years of age.

24.	Before you were 18,	did you live with anyon	e who was depressed, men	tally ill, or suicidal?
	Yes	No	Don't know/Not sure	
25.	Before you were 18,	did you ever live with a	inyone who was a problem o	drinker or alcoholic?
	Yes	No	Don't know/Not sure	
26.	Before you were 18, medications?	did you live with anyon	e who used illegal street dru	ugs or who abused prescription
	Yes	No	Don't know/Not sure	
27.	Before you were 18, or other correctional	•	e who served time or was s	entenced to serve time in a prison, jail,
	Yes	No	Don't know/Not sure	
28.	Before you were 18,	were your parents sep	arated or divorced?	
	Yes	No	Don't know/Not sure	
29.	Before you were 18, other up?	how often did your par	ents or adults in your home	ever slap, hit, kick, punch, or beat each
	Never	Once	More than Once	Don't know/not sure
30.	Not including spankir any way before you	•	ent or adult in your home ev	er hit, beat, kick or physically hurt you in
	Never	Once	More than Once	Don't know/not sure
31.	Before you were 18, down?	how often did a parent	or adult in your home ever	swear at you, insult you, or put you
	Never	Once	More than Once	Don't know/not sure
32.	Before you were 18,	how often did anyone a	at least 5 years older than yo	ou, or an adult, ever touch you sexually?
	Never	Once	More than Once	Don't know/not sure

Before you were 18	3, now often did	anyone at least 5 years of	older than you,	or an adult, force you to have se	x?
Never	Once	More than Once	Don't kn	ow/not sure	
edom House Reco	very Center: 33	36-599-8366	39		
				• (	)
Yes	No	lf no, explain:			_
		•		, ,	ı St
Yes	No	If no, explain:			_
health, WIC, case is sexually transmitted registration, etc.). I	management for d infections, hea f you think there	r at-risk pregnancies and alth education, environme are other public health s	children, shots ntal health, em ervices that are	/vaccines, communicable diseas ergency preparedness, vital reco e needed to meet the needs of or	es, ord
•	•	ty Health Department sei	vices <b>within th</b>	ne past 5 years, please rate you	,
Very Satisfied	S	atisfied D	issatisfied	Very Dissatisfied	
I have not use	d any Person Co	ounty Health Department	services within	the past 5 years.	
If you were dissati	isfied with any o	f the Person County Hea	lth Department	services received in the past 5	
years, please brie	<u>fly</u> explain:				
	rson Family Medical Redom House Record Ya Health 24/7 Crist.  Are the hours of option convenient for your Yes.  Are the hours of option Roxboro) convenient for your Yes.  The Person County health, WIC, case is sexually transmitter registration, etc.). It community, please years and overall experience.  Wery Satisfied I have not used if you were dissatisfied.	NeverOnce  rson Family Medical Behavioral Heldom House Recovery Center: 33 ya Health 24/7 Crisis & Referral: 1  Are the hours of operation for Person Convenient for you? (Monday-Fridate) YesNo  Are the hours of operation for Person Roxboro) convenient for you? (Monday-Fridate) YesNo  The Person County Health Department health, WIC, case management for sexually transmitted infections, hear registration, etc.). If you think there community, please briefly mention  flyou have used any Person Count overall experience. Very SatisfiedS I have not used any Person Counter the property of the proper	NeverOnceMore than Once  rson Family Medical Behavioral Health: 336-599-9271 x 23 redom House Recovery Center: 336-599-8366 ya Health 24/7 Crisis & Referral: 1-800-849-6127  Are the hours of operation for Person County Health Depart convenient for you? (Monday-Friday from 8:00 a.m. to 4:30 YesNoIf no, explain:  Are the hours of operation for Person County Health Depart Roxboro) convenient for you? (Monday-Friday from 8:30 a.m. YesNoIf no, explain:  The Person County Health Department offers many services health, WIC, case management for at-risk pregnancies and sexually transmitted infections, health education, environme registration, etc.). If you think there are other public health s community, please briefly mention here. If there are none, g  If you have used any Person County Health Department ser overall experience.  Very Satisfied Satisfied D  I have not used any Person County Health Department  If you were dissatisfied with any of the Person County Health  If you were dissatisfied with any of the Person County Health	NeverOnceMore than OnceDon't knows aron Family Medical Behavioral Health: 336-599-9271 x 239 aredom House Recovery Center: 336-599-8366 and House Recovery Center: 336-599-8366 and Health 24/7 Crisis & Referral: 1-800-849-6127  Are the hours of operation for Person County Health Department's main facton convenient for you? (Monday-Friday from 8:00 a.m. to 4:30 p.m.) Choose ofYesNoIf no, explain:  Are the hours of operation for Person County Health Department's Environ Roxboro) convenient for you? (Monday-Friday from 8:30 a.m. – 5 p.m.) ChapterYesNoIf no, explain:  The Person County Health Department offers many services (i.e. services health, WIC, case management for at-risk pregnancies and children, shots sexually transmitted infections, health education, environmental health, erregistration, etc.). If you think there are other public health services that are community, please briefly mention here. If there are none, go to the next query strain and present county health Department services within the overall experience.  Very Satisfied Satisfied Dissatisfied Invave not used any Person County Health Department services within the present of the present county Health Department services within the present of the present county Health Department services within the present county Health Department servi	rson Family Medical Behavioral Health: 336-599-9271 x 239 Redom House Recovery Center: 336-599-8366 Are Health 24/7 Crisis & Referral: 1-800-849-6127  Are the hours of operation for Person County Health Department's main facility (on Madison Blvd., Roxboro convenient for you? (Monday-Friday from 8:00 a.m. to 4:30 p.m.) Choose only one (1) answer.  YesNoIf no, explain:  Are the hours of operation for Person County Health Department's Environmental Health facility (on Morgan Roxboro) convenient for you? (Monday-Friday from 8:30 a.m. – 5 p.m.) Choose only one (1) answer.  YesNoIf no, explain:  The Person County Health Department offers many services (i.e. services around family planning, maternal health, WIC, case management for at-risk pregnancies and children, shots/vaccines, communicable disease sexually transmitted infections, health education, environmental health, emergency preparedness, vital recorregistration, etc.). If you think there are other public health services that are needed to meet the needs of occommunity, please briefly mention here. If there are none, go to the next question.  If you have used any Person County Health Department services within the past 5 years, please rate your overall experience.  Yery SatisfiedSatisfiedDissatisfiedVery DissatisfiedVery Dissatisfi

We have a final set of questions about you. These are questions that help us understand how different types of people view different health issues.

38.	38. What is the ZIP code of your PRIMARY residence in Person County? CI	heck <b>only</b>	one (1).	
	27291	27583	27305	
	27541 27572 27574 I work in Persor	า County k	out live in another county.	
		•	•	
39.	<b>39.</b> How old are you?			
	18-19 40-49 65-69	{	85 or older	
	20-29	nale Other		
	30-39 60-64 80-85			
40.	<b>40</b> . How do you describe yourself? Male Fen	nale _	Other	
41.	41. Which of the following best describes you? Check only one (1).			
	Heterosexual (straight) I describe my sexual	identity se	ome other way.	
	Gay or lesbian I'm not sure about m			
	Bisexual I'd rather not say.			
42.	<b>42.</b> Are you of Hispanic, Latino, or Spanish origin? Yes	27583 27305 on County but live in another county.  85 or older  all identity some other way. ny sexual identity.  No  filipino/a) only only		
43.	<b>43.</b> What do you consider your race? Please check <b>only one (1)</b> answer.			
	White only			
	Black/African American only Hispanic or Latino			
	Native American/American Indian/Alaska Native only			
	Asian (Indian, Pakistani, Japanese, Chinese, Korean, Vietnamese, Fil		nly	
	Pacific Islander (Native Hawaiian, Samoan, Guamanian/Chamorro) or	nly		
	Other race not listed here Two or more races			
44.	44. What is the highest level of school, college or training that you have finish	ned? Cho	ose <b>only one (1)</b> answer.	
		• (	• ,	
		_		
	High school diploma (or GED/equivalent) Gradua Associate Degree or Vocational Training Other	ite or profe	essional degree	

45.	What was your <b>total household in</b> who lives in your house and has in	•	•	everybody age 15 or older
	Less than \$20,000 \$20,000 to \$29,999 \$30,000 to \$39,999	\$40,000 to \$49, \$50,000 to \$59, \$60,000 to \$69,	999	_ \$70,000 to \$79,999 _ \$80,000 to \$99,999 _ \$100,000 or more
46.	What is your employment status?	(Choose as many ans	wers as you need to des	scribe your situation.)
	Employed full-time Employed part-time Retired	Unemp Disable Studen	d	_ Homemaker _ Self-employed
47.	Do you have any kind of medical hethrough the Affordable Care Act)?	nealth insurance covera	ge (private insurance, M	ledicaid, Medicare, insurance
	Yes	No		
48.	Does your medical health insurance	ce cover prescription dr	ugs?	
	Yes	No	_ I don't know	
49.	How do you typically access the in	iternet?		
	Desktop or laptop computer	Smartphone	Tablet	Do not have a device with internet access

Thank you very much for completing the Community Health Survey!

# 2022 PERSON COUNTY COMMUNITY HEALTH ASSESSMENT

PRESENTATION OF SUMMARY DATA FINDINGS: SECONDARY DATA & COMMUNITY HEALTH SURVEY RESULTS

Prepared by Public Health Consultant Annika Pfaender, October 2022

PURPOSE OF THE COMMUNITY HEALTH ASSESSMENT

- Describe the health status of the community using:
  - Authoritative secondary data sources for demographic, socioeconomic, health, and environmental indicators.
  - Person Memorial Hospital data pertaining to emergency department discharges and inpatient discharges.
  - Community health survey of 600+ Person County residents conducted in Summer 2022.
  - Comparators North Carolina, Bladen County, and occasionally the US.
- Create a report that will serve as a resource for the Person County Health Department and other community organizations.
- Provide direction for the planning of disease prevention and health promotion services and activities.

FLOW OF THE PRESENTATION

In service of the planning step of the CHA, the data gathered as part of the process will be summarized in this presentation format:

- I. General Demographics
- 2. Health Status
- 3. Healthcare Resources
- 4. Economic Stability
- 5. Education Access & Quality
- 6. Social, Community & Environmental Context

We take special notice when:

- Person County statistics deviate from the comparators.
- Trend data shows significant changes over time.
- There are significant age, gender, or racial disparities.

ABOUT THE PRESENTATION

- Person County data appears in blue in all charts and graphs; peer county Bladen is turquoise, and NC is always green.
- Trend lines and bars are labeled when those labels can be read clearly. Bladen is not graphed when it impedes visibility of the Person trend line.
- In maps, generated by the US Census Bureau, darker colors represent larger numbers or percentages.
- Responses to the Community Health Survey are woven into the presentation where applicable and appropriate.
- The statistics presented here are support by a robust data workbook displaying data on these indicators and many more. Sources include the NC State Center for Health Statistics, Division of Public Health, NC Department of Health and Human Services, the US Census Bureau, NC Office of State Budget and Management, NC Department of Commerce, NC Department of Public Instruction, Department of Public Safety, among others.

**NEXT STEPS** 

- This presentation will be distributed electronically to members of the CHA Team.
- The prioritization process required as part of the CHA will begin next week as led by LeighAnn Creson.
- The final list of priorities will be discussed further in the full Community Health Assessment report that will be made available in March 2023.



POPULATION

According to the 2020 Census count Person County was home to 39,097 people, lower than the 2020 ACS estimate of 39,561 people. In 2022, the NC OSBM estimated 39,037 residents of the county.

The county was home to almost 1,500 more women than men in 2020.

The median age of 43.6 in 2020 was nearly 5 years older than the NC average (38.9).

The county population is expected to remain relatively unchanged over the next several decades, increasing to a projected 39,334 by 2050. The state of NC as a whole is expected to increase by about 10% over each of the next three decades.

In 2020, 4% of the county had moved there from another county, state, or country.

The birth rate has remained relatively steady at around 10.6 since 2009-2013. On average, 420 people are born each year in Person County.

Very little is available yet from the 2020 Census, so the bulk of the population-based statistics we will be discussing in this section come from the ACS (2020 and previous years).

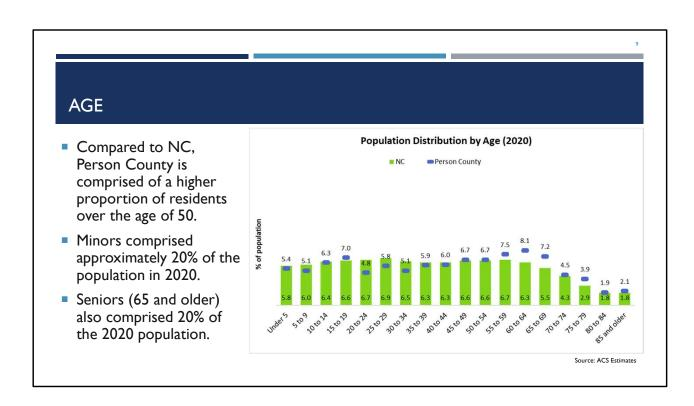
Sources: 2020 ACS estimates, projections from NC OSBM, birth rate from NC SCHS

BLACK, INDIGENOUS, AND PEOPLE OF COLOR

- Person County is similarly diverse to NC, with BIPOC residents comprising more than a quarter of the total county population.
- Compared to NC and Bladen County, Person County has a smaller Hispanic/Latino population.
- Person County is home to approximately 10,100 Black/African American residents and approximately 1,800 Hispanic/Latino residents.
  - The Hispanic/Latino population is significantly younger than the overall Person County population.

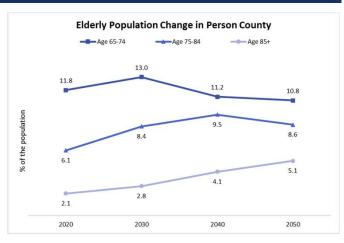
Racial Distribution	Percent of the Overall Population (2020 ACS Estimates)						
	White	Black	AI/AN	Asian	Other Race	Multiple Races	Hispanic/ Latino
Person County	67.0	25.5	0.6	0.5	2.3	4.1	4.4
Bladen County	57.9	34.7	2.6	0.2	4.0	0.6	7.6
North Carolina	67.6	21.4	1.2	3.1	3.2	3.6	9.5

Note that the figures in a row are not additive. Hispanicity is an ethnic category that overlaps with other racial groups.

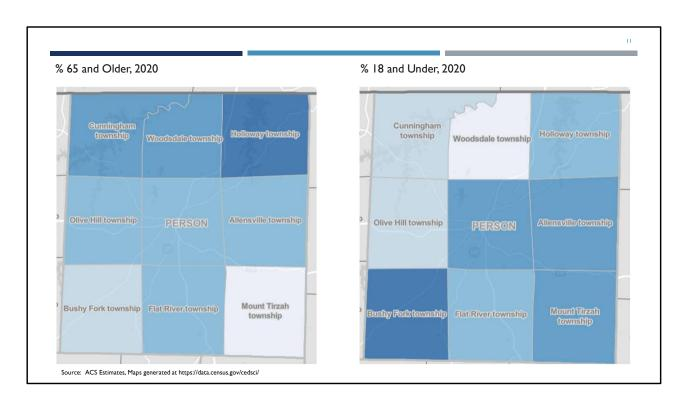


#### **ELDERLY POPULATION**

- The population over the age of 65 is expected to increase by 23% over the next three decades, from approximately 7,800 in 2020 to a projected 9,650 by 2050.
  - Population aged 65-74 is projected to decrease by 8%.
  - Population aged 75-84 is projected to increase by 41%.
  - Population aged 85+ is projected to increase by 143%.



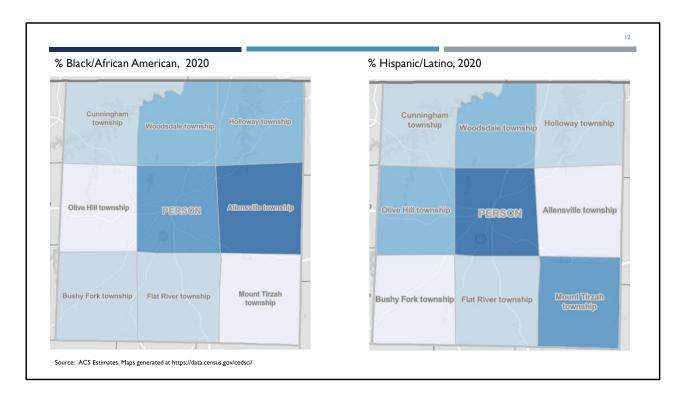
Source: NC OSBM



In these maps, the darker colors indicate higher numbers or percentages.

Roxboro (15,284) is by far the most populous township. Flat River is the second largest with 7,137 (2020).

Holloway (30%) is home to the highest proportion of elderly residents while Bushy Fork (28%) is home to the largest proportion of young residents.



In these maps, the darker colors indicate higher numbers or percentages.

Allensville (35%) and Roxboro (33%) townships have the highest proportion of Black/African American residents.

Roxboro (9%) and Mount Tirzah (7%) are home to the highest proportion of Hispanic/Latino residents.

13

#### OTHER POPULATIONS OF NOTE

- Approximately 8% of the population (2,555 people) was a military veteran in 2020.
- Approximately 4% of the population was non-English speaking, with Spanish being the most common language spoken. As of 2020, among non-English speakers, less than 1% were considered linguistically isolated (speaks English less than "very well).
- 20% of Person County residents had a disability in 2020, a higher proportion than Bladen County (18%) or NC (13%).
  - 10% have an ambulatory difficulty
  - o 9% have a cognitive difficulty
  - o 9% have an independent living difficulty
  - o 4% have a hearing difficulty
  - 4% have a vision difficulty
  - o 4% have a self-care difficulty

The disability % listed are out of the total Person County population.

Source: 2020 ACS Estimates

Hearing difficulty: deaf or having serious difficult hearing

Vision difficulty: blind or having serious difficulty seeing, even when wearing glasses Cognitive difficulty: Because of a physical, mental, or emotional problem, having difficulty

remembering, concentrating, or making decisions

Ambulatory difficulty: Having serious difficulty walking or climbing stairs

Self-care difficulty: Having difficulty bathing or dressing

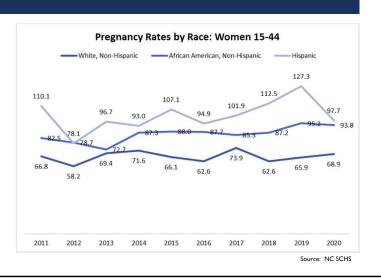
Independent living difficulty: Because of a physical, mental, or emotional problem, having

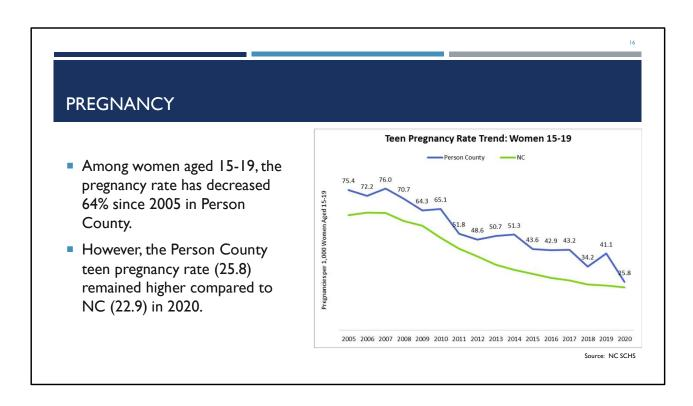
difficulty doing errands alone such as visiting a doctor's office or shopping



### PREGNANCY

- The pregnancy rate among women of childbearing age in Person County has increased from a low of 65.1 in 2012 to 78.2 in 2020 and has been higher compared to NC since 2013.
- The pregnancy rate among African American women has risen gradually over the past decade.
- The pregnancy rate among Hispanic women, typically the highest, decreased in 2020 after rising steadily for four years.





Pregnancies among women 15-19 in 2020: 44 in Person

32 in Bladen

PREGNANCY RISK FACTORS

In 2020 Person County mothers were:

- more likely to have high parity births and short interval births
- more likely to have smoked during pregnancy
- less likely to have received prenatal care in the first trimester
- more likely to have delivered pre-term (less than 37 weeks gestation)
- similarly likely to have been diagnosed with gestational diabetes
- more likely to have a BMI in the Obese category
- similarly likely to deliver by C-section

compared to NC in 2020.

A high parity birth means that mother has had a large number of births for her age; short interval means conception occurred within 6 months of the last birth.

11.3% of Person births were to mothers who reported smoking during pregnancy in 2020, compared to less than 7% in NC and 12.5% in Bladen.

68.5% of Person mothers received prenatal care in the first trimester compared to 73.1% in NC in 2020.

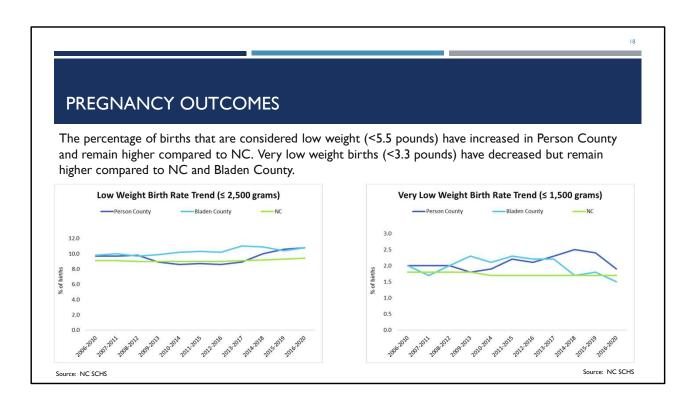
7.5% of births were pre-term vs. 5.7 in NC and 13% in Bladen in 2020

6.0% with gestational diabetes vs 5.7% in NC

38% obese vs. 27% in NC

Person mothers tend to fare better than Bladen County mothers during pregnancy and delivery.

Source: NC SCHS

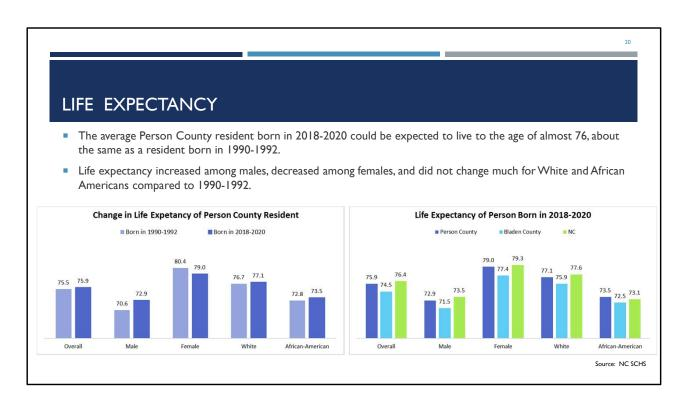


Low and very low weight births occur at higher rates among African American and Hispanic mothers in Person County, though some rates are based on low numbers.

INFANT MORTALITY ■ The Person County infant mortality rate has been higher compared to NC since 2010-2014.

- The average number of infant deaths over the period shown was 19 per 5-year period.
- Most infant deaths in Person County occur among Black non-Hispanic residents.





Person County residents have similar life expectancies compared to NC and fare better compared to Bladen County residents.

TALITY: LEADING CAUSES	S OF DEATH		
2016-2020 Leading Causes of Death, in descending order	% change since 2001-2005	% change since last CHA	Difference from NC Rate in 2016-2020
Diseases of the Heart	-28%	3%	10%
Cancer	-21%	-12%	11%
All Other Unintentional Injuries	62%	85%	11%
Chronic Lower Respiratory Disease	-17%	14%	9%
Cerebrovascular Disease	-68%	-31%	-22%
Diabetes Mellitus	12%	-4%	25%
Alzheimer's Disease	70%	7%	-34%
Nephritis, Nephrotic Syndrome and Nephrosis	10%	58%	38%
Septicemia	20%	27%	60%
Suicide	-6%	13%	25%
Unintentional Motor Vehicle Injuries	-41%	-26%	8%
Pneumonia and Influenza	-52%	-41%	-20%
Chronic Liver Disease and Cirrhosis	6%	20%	12%
Homicide	n/a	n/a	n/a
		n/a	1

Source: NC SCHS

Note that COVID-19 was added to the list of Leading Causes of Death in the 2016-2020 aggregate period but is not discussed here since there are no other years for comparison. Also note that due a delay in the publication of Vital Statistics for 2020, we don't have a mortality rate for Homicide and AIDS.

The last CHA was conducted in 2018 and included mortality rates from 2012-2016.

Red (positive number) indicates a rise in rates, green (negative number) indicates a decrease in the rate.

ALITY: DISPARITIES  2016-2020 Leading Causes of Death, in descending order	Difference between Male and Female rates	African-American and
Diseases of the Heart	75%	White rates
	45%	11%
Cancer	110%	-37%
All Other Unintentional Injuries	11111	
Chronic Lower Respiratory Disease	34%	
Cerebrovascular Disease	20%	13%
Diabetes Mellitus	48%	181%
Alzheimer's Disease		59%
Nephritis, Nephrotic Syndrome, and Nephrosis	67%	240%
Septicemia	6%	
Suicide		
Unintentional Motor Vehicle Injuries		
Pneumonia and Influenza		
Chronic Liver Disease and Cirrhosis		
COVID-19		
Homicide		

Source: NC SCHS

All available mortality rates for males were higher compared to females.

All available mortality rates, except for Unint. Injuries, were higher among African Americans compared to White rates.

Hospital Discharges of Person County Residents from Person Memorial Hospital	2016-2020	CY2019 through CY2021			
	# of deaths	Total ED Discharges	Average Yearly ED Discharges	Total IP Discharges	Average IP Discharges
Diseases of the Heart	478	988	329	308	103
Cancer	495	46	15	14	5
All Other Unintentional Injuries	107	9,218	3,073	71	24
Chronic Lower Respiratory Disease	134	1,061	354	101	34
Cerebrovascular Disease	93	116	39	33	11
Diabetes Mellitus	85	463	154	111	37
Alzheimer's Disease	68	10	3	0	0
Nephritis, Nephrotic Syndrome, and Nephrosis	63	154	51	96	32
Septicemia	54	381	127	338	113
Pneumonia and Influenza	35	799	266	102	34
Chronic Liver Disease and Cirrhosis	30	21	7	7	2
COVID-19	26	622	311	113	57
Acquired Immune Deficiency Syndrome	3	0	0	0	0

Source: data provided to Annika Pfaender, Public Health Consultant, from Person Memorial Hospital

ED/IP is All injuries regardless of intent and would include UMVI

CER			
2016-2020 Cancer Mortality Rate Trend	% change since 2001-2005	% change since last CHA	Difference from NC Rate in 2016-2020
Cancer	-21%	-12%	11%
Trachea, Bronchus, and Lung	-35%	-31%	-2%
Colon, Rectum and Anus	-12%	-12%	49%
Prostate	-59%	11%	-6%
Breast	-4%	-15%	-11%
2016-2020 Cancer Incidence Rate Trend	% change since 2001-2005	% change since last CHA	Difference from NC Rate in 2016-2020
Cancer	-2%	4%	5%
Trachea, Bronchus, and Lung	-11%	-13%	1%
Breast	20%	12%	8%
Prostate	-49%	7%	-15%
Colon, Rectum and Anus	-18%	-21%	5%

Source: NC SCHS

#### **MORBIDITY**

As a general long-term trend, chlamydia and gonorrhea incidence rates are on the rise in Person County.

The prevalence of adult diabetes has decreased overall since 2004, though rates rose between 2017 and 2019. An estimated 8% of Person County adults (more than 3,000 people) have diabetes.

Although it has fluctuated up and down on a yearly basis, the estimated prevalence of adult obesity declined overall since 2006. Approximately 22% of Person County adults (nearly 7,000 people) would be considered obese.

According to 2018 estimates, 29% of 2 to 4-year-olds assessed by NC PedNESS were overweight (12%) or obese (17%), a slight decrease compared to the previous two years.

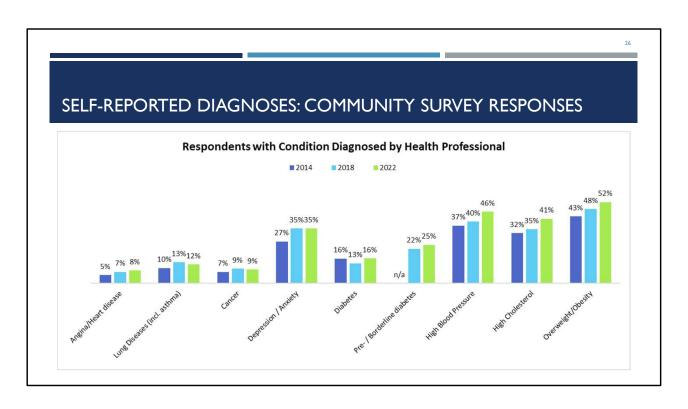
The number of patients with diabetes seen by Person Family Medical Center increased, from 524 in FY17-18 to 602 in FY20-21.

Among survey respondents, Diabetes ranked as the 3rd most important health problem (60%) and Obesity/Overweight ranked 6<sup>th</sup> (51%).

Incidence = newly reported cases

Prevalence = the number of people sick with something, not just those newly diagnosed

Sources: NC SCHS, DPH Communicable Diseases Branch, CDC for diabetes and obesity, youth obesity is from Eat Smart Move More NC



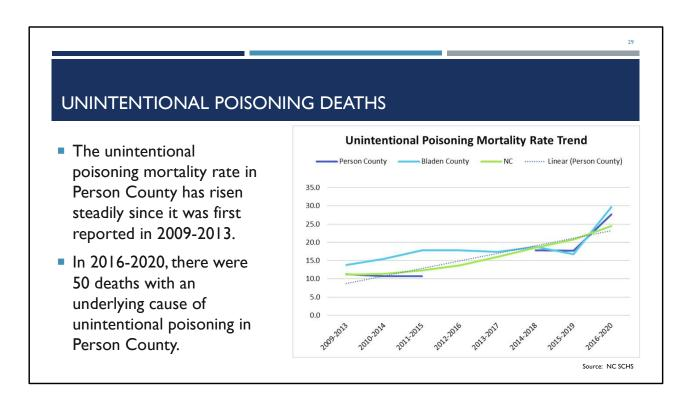
Note: the 2022 survey sample skews female, middle aged, white, educated, with an income over \$50,000 a year.

## **MENTAL HEALTH**

- An average of 1,424 Person County residents were served each year by the LME for Person County (Cardinal Innovations at the time, now Vaya) in SFY2016 through SFY2020.
- More than 1,150 individuals were discharged from the PMH emergency department for mental, behavioral and neurodevelopmental disorders in CY19-CY21, an average of 386 per year.
- In CY19-CY21, PMH saw 86 ED discharges due to suicidal ideation.
- According to data supplied by Person County EMS for FY19-FY22, emergency responders handled an average of 71 calls a year related to "psychiatric" issues.
- As noted earlier, the suicide mortality rate in Person County was 13% higher in 2016-2020 compared to the rate in 2012-2016.

#### MENTAL HEATH: COMMUNITY SURVEY RESPONSES

- Among 2022 Community Health Survey respondents:
  - o 35% reported being diagnosed with depression or anxiety.
  - 61% felt Mental Health was a health problem having a great impact on the wellbeing of Person County residents.
  - o 53% felt Substance Abuse was a critical health issue.
  - Drug Abuse (81%) and Alcohol Abuse (67%) were the most commonly identified impactful unhealthy behaviors.
  - The lack of counseling, mental health services and support groups was the second most commonly identified service issue in Person County (54%).



This is the closest we have to a standardized, comparable drug overdose mortality rate.

Note that rates were based on small numbers for several periods and were thus suppressed at the source.

UNINTENTIONAL POISONINGS

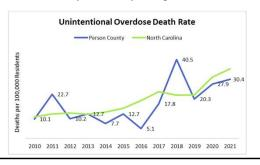
- According to data from the IVP Branch of NC DPH, between 2011 and 2020 among Person County residents, there were:
  - o 63 unintentional poisoning-related deaths
  - o 238 unintentional poisoning-related hospitalizations
  - o 971 unintentional poisoning-related ED visits
  - Opioids were the most common substance contributing to these ED visits, hospitalizations, and deaths.
  - Stimulants and benzodiazepines were the other most contributing common substances.
- In CY2019-CY21, PMH had 183 ED discharges related to poisonings and adverse affects of drugs, medicaments and biological substances.
- Among the 418 PMH ED discharges related to substance use disorders, alcohol was the most common substance involved, followed by "other psychoactive substances".

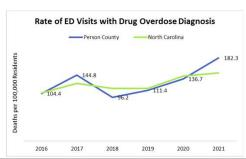
This is according to data provided by the Injury and Violence Prevention Branch of Department of Public Health, not data provided to the consultant by PMH. There may be more than one substance involved in a death.

"Other psychoactive substances" includes: caffeine, ecstasy, mescaline, psilocybin mushrooms, LSD

OPIOIDS (NC OPIOID DASHBOARD)

- The rate of unintentional overdose deaths rose overall between 2016 and 2020.
- The rate of ED visits with a drug overdose diagnosis was higher in Person County in 2021 (182.3) compared to Bladen (140.6) and NC (149.9).
- The percentage of residents receiving prescribed opioid pills fell steadily from 25.3% in 2015 to 13.3% (5,266 patients) in 2021.
- An increasing proportion of overdose deaths in Person County, Bladen County, and across NC involved illicit opioids like heroin, fentanyl and fentanyl analogues.





## OPIOIDS (NC OPIOID DASHBOARD)

- Between 2015 and 2021, an average of 60% of children in foster care in Person County were there due to parental substance use, higher compared to Bladen County (34%) and NC (42%).
- Naloxone reversals by community members or law enforcement appear rare in Person County.
- The percentage of residents dispensed buprenorphine is higher compared to Bladen County and NC.
- The rate at which Medicaid beneficiaries and the uninsured are served by treatment providers for OUD is higher in Person County than in NC but has remained relatively level since 2016 while it has risen in NC and Bladen County.

#### HEALTH BEHAVIORS: COMMUNITY SURVEY RESPONSES

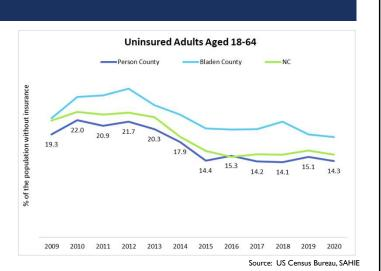
- 11% reported smoking tobacco either every day (7.4%) or some days (3.9%).
- 7% reported current e-cigarette use: 3.3% every day and 3.5% some days.
- 3% reported using smokeless tobacco, either every day (1.2%) or some days (2.0%).
- 19% reported binge drinking at least one or two times in the past month.
- 48% reported getting the recommended amount of exercise in a normal week.
- 13% reported that they or someone they know used an illegal drug or misused a prescription drug.

Recommended exercise amount asked about: **150 minutes of moderate physical activity a** week OR **75 minutes of vigorous physical activity** 



**UNINSURED POPULATION** 

- The percentage of uninsured adults has fallen in Person County and it remains lower compared to NC.
- In 2020, an estimated 3,300 adults aged 18-64 were without health insurance.
- 6% of individuals under 18 were uninsured, compared to 5% in NC.
- 18% of ED discharges and 6.5% of IP discharges in CY19-CY21 were "self-pay".



## **MEDICAID**

#### In SFY2021

- 10,700 residents, 27% of the Person County population, were Medicaid eligible.
  - o As of September 2022, I 1,300 individuals were enrolled in Medicaid.
- I,233 children were enrolled in CHIP or MCHIP.
  - o By September 2022, that number had increased to 1,268.
- The largest programs in Person County tend to be TANF (age 21 and under), Infants and Children, Family Planning, and Disabled.
- At PMH in CY19-CY21, an average of 28% of ED discharges and 10% of IP discharges, were patients on Medicaid.

Source: NC DHHS, Division of Health Benefits

#### **HEALTHCARE PROVIDERS**

Active, licensed providers practicing in Person County in 2021:

34 physicians10 dentists23% were over the age of 65.40% were over the age of 65.

39 pharmacists15% were over 65.

169 registered nurses
 < 10% were older than 65.</li>

II physician assistants and 21 nurse practitioners

The provider-to-population ratios were lower for Person County (often by around half) compared to NC for the above four provider types. Meaning that in Person County there are fewer providers serving the population compared to NC as a whole.

It is exceedingly difficult to get an accurate count of medical providers.

Another way to think of the ratios is that each provider needs to see more people than the average NC provider.

_	N.O.
Person	NC

RN= 42 : 10,000 vs. 99 : 10,000 DDS = 2.5 : 10,000 vs. 5 : 10,000 MD = 8 : 10,000 vs. 28 : 10,000 Pharm = 10 : 10,000 vs. 11 : 10,000 PA's = 3 : 10,000 vs. 7.5 : 10,000 NP's = 5 : 10,000 vs. 10 : 10,000 LICENSED HEALTHCARE FACILITIES

Person Memorial Hospital: 38 Acute Care Beds, 60 nursing home beds.

I dialysis facility: 37 stations and no shifts after 5pm (operated by Davita).

I cardiac rehabilitation facility (operated by Duke LifePoint).

A total of 200 skilled nursing beds, 60 of those in PMH.

3 Adult Care Homes with 214 beds total and 8 Family Care Homes with 43 beds total.

6 agencies providing a variety of home health, home care, and hospice-related services.

31 mental health-related facilities; 4 of those facilities offer substance use disorder treatment services.

Person Family Medical and Dental Center, a FQHC, served 7,522 patients in 2021, an increase from 5,473 in 2020.

Various sources, including NC Division of Health Service Regulation

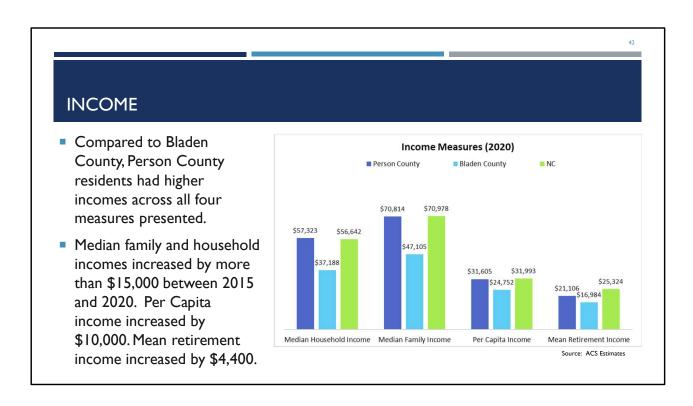
## HEALTHCARE UTILIZATION: COMMUNITY SURVEY RESPONSES

- Respondents to the Community Health Survey reported that, in the past year:
  - o 84% had a routine physical or check-up.
  - o 73% had been to the dentist or hygienist.
  - o 94% had their blood pressure checked.
  - o 82% had their cholesterol checked.
  - 24% indicated that there was a time when they needed medical care but could not get it. The most common reason cited was that
    it took too long to get an appointment (43%).
  - 17% reported a time when they could not get a medically necessary prescription, with inability to afford it cited as the primary reason (57%).
  - o 23% said there was a time when they could not get needed dental care; "I couldn't afford it" was the most common reason (62%).
  - 22% said they didn't get needed medical care, I 1% said they did not get needed dental care, and 4% said they didn't get a necessary
    prescription "because of COVID". COVID was not commonly cited as a reason respondents delayed preventive healthcare.

HEALTHCARE ACCESS: COMMUNITY SURVEY RESPONSES

- The affordability of health services was identified as a service issue by 50% of survey respondents.
- 34% selected lack of/inadequate health insurance as an impactful service issue.
- Lack of senior living facilities was selected as a service issue by 27% of respondents.
- Lack of healthcare providers was identified as a service issue by 24% of respondents.
- 6% felt the lack of emergency services as a service issue.
- Not going to the doctor for preventive checkups was seen as an important unhealthy behavior by 49% of respondents.
- 7% felt not going to the dentist for checkups was an impactful unhealthy behavior
- 6% selected not getting immunizations as an important unhealthy behavior





Household income describes all people aged 15 and older living in the same housing unit regardless of relationship (e.g. roommates are a household)

Family income describes all related (through bloodline or marriage) people aged 15 and older living in the same housing unit.

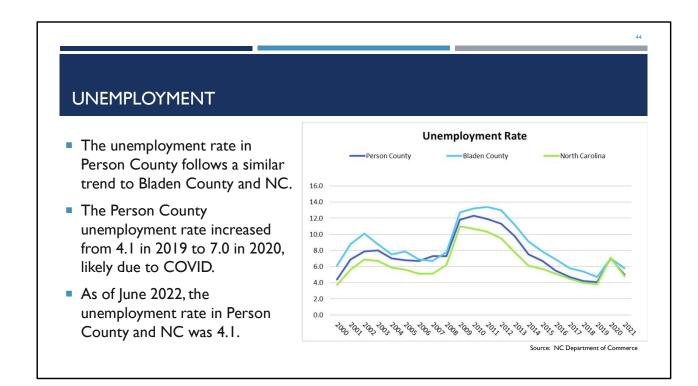
**EMPLOYMENT** 

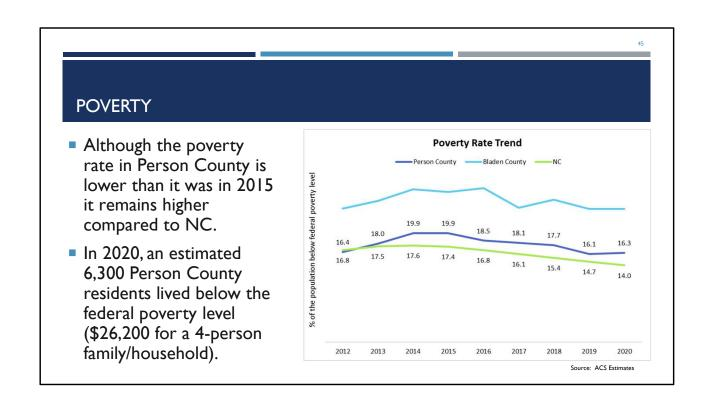
Largest employment sectors in Person County in 2021:

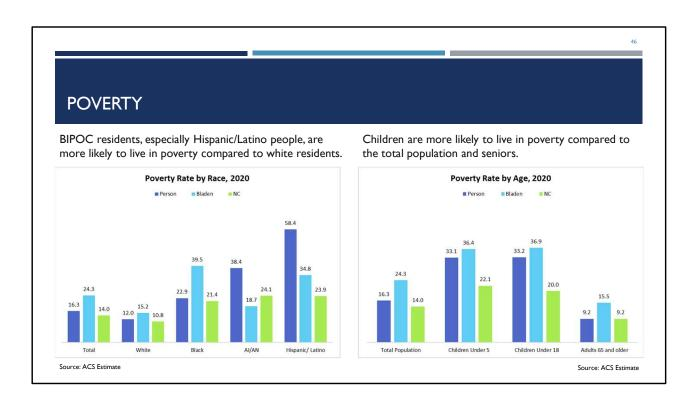
```
    Retail Trade 18% $533 average weekly wage ($147 less than the NC average)
    Manufacturing 15% $1,131 average weekly wage ($136 less than the NC average)
    Health Care & Social Assistance 12% $963 average weekly wage ($172 less than the NC average)
    Educational Services 10% $938 average weekly wage ($92 less than the NC average)
```

- The average weekly wage across all sectors in Person County was \$930, \$352 less than the NC average of \$1,282.
- The highest average weekly wage in Person County was Utilities (\$2,152) and the lowest was Arts, Entertainment & Recreation (\$255).

Source: NC Department of Commerce







HOUSING

According to 2020 estimates, 78% of Person County housing units were owned and 22% were rented units. 13% of housing units were vacant.

In 2020 the average gross rent was \$709 per month, higher than it was in 2010 (\$620) but still lower than the NC average of \$932.

Among rented units in 2020, 56% cost more than 30% of the renter's monthly income. Statewide, the figure is 47%.

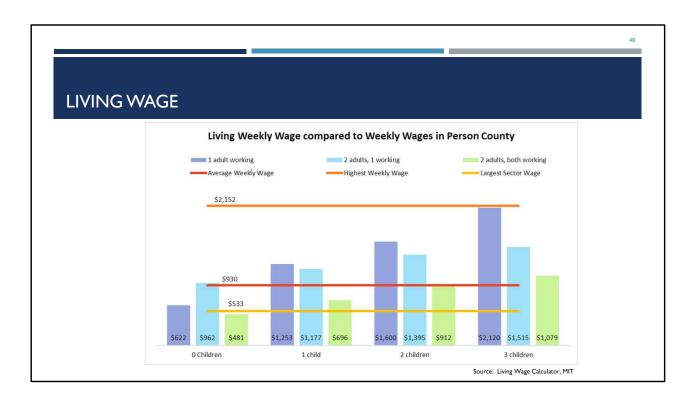
The average monthly mortgage cost has also risen in Person County, from \$1,070 in 2010 to \$1,143 in 2020. The average mortgage cost in NC was \$1,328 in 2020.

Among owned units, 24% cost more than 30% of the owner's monthly income (compared to 24% in NC), a decrease from 34% in 2016.

Source: ACS Estimates

It's worth noting that these figures likely do not reflect the recent and sometimes dramatic increases in housing and rental costs.

Compared to NC, Person County has more owners and fewer renters. Bladen has a vacancy rate of 26% in 2020.



MIT has produced a Living Wage Calculator. "The living wage is the minimum income standard that, if met, draws a very fine line between the financial independence of the working poor and the need to seek out public assistance or suffer consistent and severe housing and food insecurity. In light of this fact, the living wage is perhaps better defined as a minimum subsistence wage for persons living in the United States."

The bars in the chart represent the estimated living wage for Person County, based on the number of adults bringing in income and the number of children in the family. So, looking at the first three bars, the blue bar indicated that one working adult with no children to support would need to make \$622 a week to earn what would be considered a living wage. Then in turquoise, if there are two adults in a household, one of them working and with no children to support, that working adult would need to earn \$962 a week to earn a living wage. And in green is a household with two working adults and no children, each adult would need to earn \$481 to hit the living wage threshold.

The red line in the chart represents the average weekly wage earned by Person County employees in 2021: \$930. The orange line is the highest weekly wage (earned by the 3% who are in the utilities sector): \$2,152

The largest employment sector, Manufacturing, has a weekly wage of \$829 which was similar enough to the average wage that I decided not to graph it.

# COST OF LIVING (BASED ON 2020 DATA) To achieve a modest, adequate standard of living and pay for housing food children transportation health care other.

To achieve a modest, adequate standard of living and pay for housing, food, childcare, transportation, health care, other necessities, and taxes, Person County individuals and families would need to earn:

Person County	Monthly Total	Annual Total
I adult, no children	\$2,881	\$34,569
I adult, I child	\$4,247	\$50,969
I adult, 2 children	\$5,139	\$61,670
I adult, 3 children	\$6,243	\$74,921
2 adults, no children	\$3,752	\$45,026
2 adults, I child	\$5,186	\$62,231
2 adults, 2 children	\$6,014	\$72,170
2 adults, 3 children	\$7,069	\$84,828

Average monthly income (2021) = \$3,720 (based on average weekly wage)

Average annual income (2021) = \$48,360 (based on average hourly wage for 2080 hours per year)

Median Family Income (2020) = \$70,814 (The average family size was 3 in 2020)

Median Household Income (2020) = \$57,323

Source: Family Budget Calculator from the Economic Policy Institute. https://www.epi.org/resources/budget/
Income data from NC Dept of Commerce and ACS Estimates.

The source does a lot of fiddling (though methodical and thorough and they can explain why they did what they did) and combining of data and looking at percentiles and making some assumptions. And at this point it doesn't take inflation into consideration.

**FOOD INSECURITY** 

- In SY19-20 (the last year for which data is available) 71% of Person County Schools students were determined to be needy and qualified for free- or reduced-cost school meals.
- As of January 2022, nearly 4,000 households comprised of more than 7,600 individuals (36.5% of them under the age of 18) were receiving Food and Nutrition Services.
- Feeding America estimates that approximately 14% of the Person County population was food insecure in 2020; the rate is higher among children, 24% of whom were estimated to be food insecure in 2020.
- Compared to NC, Person County demonstrates higher proportions of food insecurity (both overall and among children) but lower proportions compared to Bladen County.

Food insecurity refers to <u>USDA's measure</u> of lack of access, at times, to enough food for an active, healthy life for all household members and limited or uncertain availability of nutritionally adequate foods. Food insecure children are those children living in households experiencing food insecurity. Food insecure households are not necessarily food insecure all the time. Food insecurity may reflect a household's need to make trade-offs between important basic needs, such as housing or medical bills, and purchasing nutritionally adequate foods.

Sources: Department of Public Instruction; DSS Management Assistance/UNC-CH School of Social Work

## SOCIAL AND SERVICE ISSUES: COMMUNITY SURVEY RESPONSES

- Low income/poverty ranked I<sup>st</sup> on the list of Social Issues that had the greatest impact on quality of life in Person County, as identified ty 78% of respondents.
- Unemployment/Underemployment ranked 3<sup>rd</sup>, with 57% of respondents choosing it.
- 28% identified homelessness as an important social issue, a notable increase from 10% in 2018.
- The affordability of housing ranked 1<sup>st</sup> among the list of service issues that had the greatest impact on Person County. 58% people selected it in 2022, compared to 24% in 2018.
- The lack of emergency housing shelters was selected by 31% of respondents.

EDUCATIONAL ATTAINMENT
LITERACY
EARLY CHILDHOOD ACCESS & QUALITY
SCHOOLS

EDUCATIONAL ATTAINMENT

12% of the Person County population over the age of 25 has less than a high school education, the same compared to NC in 2020.

36% graduated from high school (or equivalency) and sought no further education, compared to 26% across NC in 2020.

16% of the population has a bachelor's degree or higher, compared to 32% in NC.

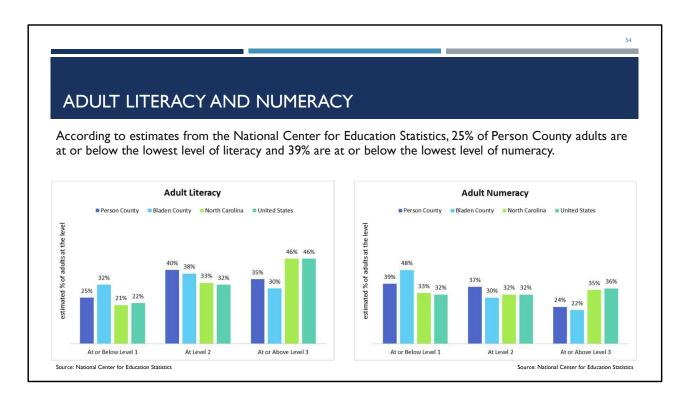
The high school drop-out rate decreased from a high of 5.20 in SY14-15 to 1.66 in SY20-21. In SY20-21, 22 students dropped out of high school.

81% of Person County high school seniors graduating in SY2021-22 did so on time or earlier: graduation rates are highest among AG students (>95%) and lowest among those of two or more races (68%).

Bladen County demonstrate similar educational attainment, with a slightly higher proportion of bachelor's degree or higher.

Note that SY19-20 through SY20-21 numbers were likely impacted by COVID. In SY18-19, there were 39 HS drop-outs.

Graduation rates were lower among females (79%) than males (73%) in SY2021-22. In my experience, the opposite is usually true.



Data is from the Program for the International Assessment of Adult Competencies (based on 2021, 2014 and 2017 surveys) at the National Center for Education Statistics.

#### **LITERACY**

Below level 1 requires only basic vocabulary knowledge, and the reader is not required to understand the structure of sentences or paragraphs. Can read brief continuous texts on familiar topics to locate a single piece of information without competing information and the requested information is identical to the information in the question or directive. Tasks below level 1 do not make use of any features specific to digital texts.

Level 1 requires the adult to read relatively short digital or print texts (continuous, non-continuous or mixed) to locate a single piece of information that is identical or synonymous with the information given in the question or directive. Little competing information is present. Knowledge in recognizing basic vocabulary to determine the meaning of sentences and paragraphs.

#### **NUMERACY**

- Below Level 1: requires simple processes of counting, sorting, performing basic arithmetic operations with whole numbers or money; recognize common spatial representations in concrete, familiar contexts with explicit mathematical content.
- Level 1: basic mathematical processes in common concrete contexts, one step processing involve counting, sorting, basic arithmetic, simple percents, simple or common graphical or spatial representations.

55

## **CAREGIVING**

- As of July 2022, there were 19 licensed Child Care Centers in Person County with a total enrollment of 716 out of 1,333 licensed slots.
- 15 licensed Family Child Care Homes were operational as of July 2022, with 96 children enrolled out of 256 licensed slots. Family Care Homes are the only option in Person County for parents who need 2<sup>nd</sup> or 3<sup>rd</sup> shift childcare.
- According to 2020 estimates, 965 Grandparents in Person County live with their own grandchildren under the age of 18: 30% (nearly 300) are responsible for those grandchildren.
  - o 71% are White and 29% are Black/African American
  - o 56% are female
  - 38% are still in the labor force
  - o 31% have a disability
  - 33% live below the poverty level
  - o 47% have no parent of the grandchild(ren) present

Source: NC Division of Child Development, ACS Estimates

Responsible means they are financial responsible for the child(ren)'s basic needs: food, shelter, clothing, day care.

The availability of childcare was identified as a service issue by 36% of respondents.

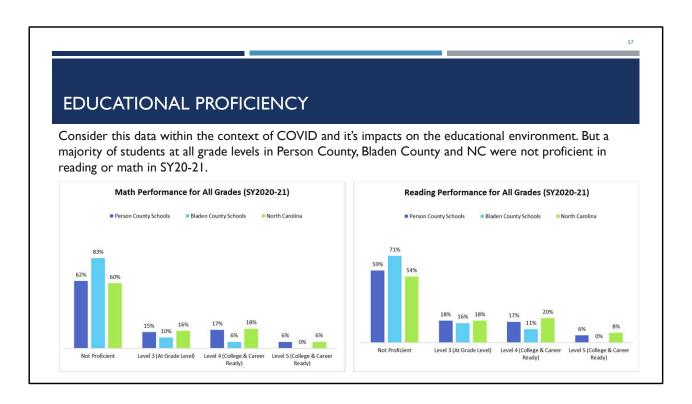
56

## **SCHOOLS**

- There are 11 public schools in Person County: 7 elementary schools, 2 middle schools, 2 high schools
  - 4,407 students were enrolled in the SY20-21 school year, a decrease from 4,447 in SY18-19 which could be a result of the COVID-necessitated educational closures and changes.
- There are two charter schools in Person County, with 1,086 students enrolled in SY20-21.
- There are two religiously affiliated private schools in Person County, with approximately 110 students enrolled.
- The Person County School system is the largest employer in the county.
- In SY19-20,71% of students enrolled in Person County Schools were determined to be needy.
- The average per pupil expenditure \$10,907 was higher in Person County in SY20-21 compared to NC (\$10,737) and lower compared to Bladen County (\$12,639) where outcomes tend to be worse.

End of Grade testing was not conducted in SY19-20 and results from SY20-21 are not yet publicly available; also the DPI decommissioned the source where EOG scores were reported. So we don't have a current or recent measure of student proficiency.

Expenditures are not reported for Charter Schools.



Sources: Department of Public Instruction, mostly the Report Cards

In Person County, females were more likely than males to be grade level proficient or above in math and reading.

Black students were more likely than other racial groups to be not-proficient in math and reading.

SCHOOL DISCIPLINE AND SAFETY

- In SY2020-21, 56 students were given short-term suspensions, significantly lower compared to the previous years: 845 in SY18-19 and 425 in SY19-20.
- Long-term suspensions and expulsions are rare in Person County.
- The number of violent or criminal acts that occur on school property fluctuates on a yearly basis in Person County and was similar to the state rate in SY20-21.
- In SY19-20, 19 reportable acts were committed: possession of a controlled substance (13) and possession of a weapon (6). In SY20-21, 5 reportable acts were committed: possession of a controlled substance (3), assault on school personnel (1) and possession of a firearm (1).

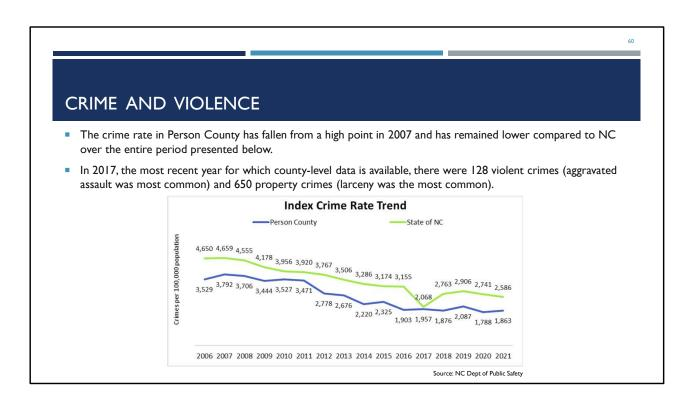
Note that SY19-20 numbers were likely impacted by the COVID-related closure.

Short term = up to 10 days Long term = 11 or more days

Sources: Department of Public Instruction

CRIME & VIOLENCE
TRANSPORTATION
VOTING
RECREATION
ENVIRONMENTAL
QUALITY

SOCIAL,
ENVIRONMENTAL &
COMMUNITY
CONTEXT



More detailed County-level crime data is really lagging at the source, the SBI. I think it has to do with the migration over to a national reporting system, which is not currently available to the public.

Larceny = theft of property without the use of force.

**CRIMINAL ACTIVITIES** 

- In 2017, the most recent year for which statistics are available, there were 191 arrests related to the sale/manufacture or possession of drugs in Person County.
  - o 26% were related to the sale, manufacture or possession of opium or cocaine.
  - o 61% were related to the sale, manufacture, or possession of marijuana.
  - 119 arrests were made in 2017 for driving under the influence
  - 100 registered sex offenders resided in Person County, as of August 30, 2022.
  - Between 2005 and 2021, no clandestine methamphetamine lab busts occurred in Person County.

County-level crime data is really lagging at the source, the SBI. It's not clear why it hasn't been published since 2017; the site just says "not available at this time" and published state-level data.

Source: Dept of Public Safety: State Bureau of Investigation

DOMESTIC VIOLENCE AND SEXUAL ASSAULT

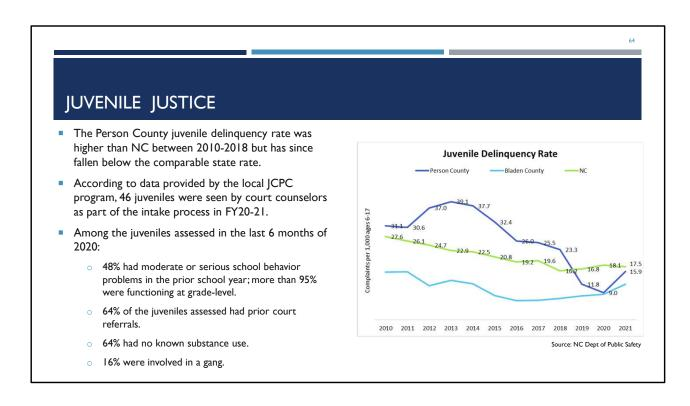
- In FY20-21, 39 individuals filed domestic violence complaints with Safe Haven of Person County Inc., a notable decrease from more than 130 clients in FY18-19 and FY19-20.
  - Those clients were provided a wide range of services; the most frequent of which were information, advocacy, referrals, and "court".
  - o The local domestic violence shelter was full on 265 days of FY20-21.
- Between 2009 and 2020 there were 9 domestic violence-related homicides in Person County.
- In FY20-21,5 individuals filed sexual assault complaints with Safe Haven of Person County Inc.
   7 clients filed complaints in FY18-19 and FY19-20.
  - The majority of reported assaults were classified as rape and the most common type of offender was acquaintance.

Source: NC Council for Women, data submitted by grantees of the program: Safe Haven of Person County.

CHILD ABUSE

- In FY20-21, 261 reports of child abuse or neglect were investigated, higher than the previous three fiscal years.
  - 12 (5% of investigated reports) were substantiated (lower than the previous three fiscal years): 4 were determined to be abuse and neglect, 2 were substantiated as abuse, 6 were substantiated as neglect.
  - o 26 needed services, another 35 had services recommended.
  - o 49 were unsubstantiated and 131 were not recommended services.
- Among the substantiated cases:
  - 50% were white
  - o 75% were female
  - o 75% were aged 13-17

DSS Management Assistance data portal from UNC-CH School of Social Work.



Delinquent = Any juvenile between 6 and not yet 16 who commits an offense that would be a crime under state or local law if committed by an adult.

The most recent comparable data I have for Person is FY15-16, when 110 juveniles were seen at intake.

Local data source: JCPC Person County 2019-2020 Risk and Needs Assessment Data

ADVERSE CHILDHOOD EXPERIENCES: COMMUNITY SURVEY RESPONSES Before the age of 18: 23% lived with a depressed, mentally ill, or suicidal person 2022 28% lived with a problem drinker or alcoholic **Total Number of ACEs** # % 11% lived with a drug user No ACEs 43.9% 266 6% lived with an incarcerated person I to 3 ACEs 240 39.6% 26% had separated or divorced parents 100 4 or more ACEs 16.5% 12% witnessed domestic violence at home more than once 606 **Total Responses** 10% experienced physical abuse at home more than once 27% experience verbal abuse at home more than once 8% experienced sexual abuse at home more than once 4% experienced sexual assault at home more than once

This module was added to the survey in 2022, using the BRFSS version of the questions as a model.

Drug user = illegal street drugs or abused Rx medication

**ENVIRONMENT** 

- Person County ranked 7<sup>th</sup> out of 84 reporting counties in NC in 2020 for total pounds of toxic chemical releases.
  - 3.3 million pounds of toxic chemicals were disposed of by Person County releasers; Bladen County ranked first with nearly 5.4 millions pounds released.
  - o The primary permitted releasers in Person County are Duke Energy and CPI USA.
- Approximately 30% of the county population is served by Community Water Systems, which are monitored for health-violations (there have been none in the past decade). But nearly more than two-thirds of the population gets their water from some other source.
- Person County disposed of more than 52,000 tons of trash in FY20-21, equating to a percapita rate of 1.30, lower than NC (1.32) and higher than the county rate in FY91-92 (0.80).
- Pollution was identified as an issue impacting quality of life in Person County by 14% of survey respondents.

Sources: EPA TRI Explorer, Safe Drinking Water Information System, NC Division of Waste Management

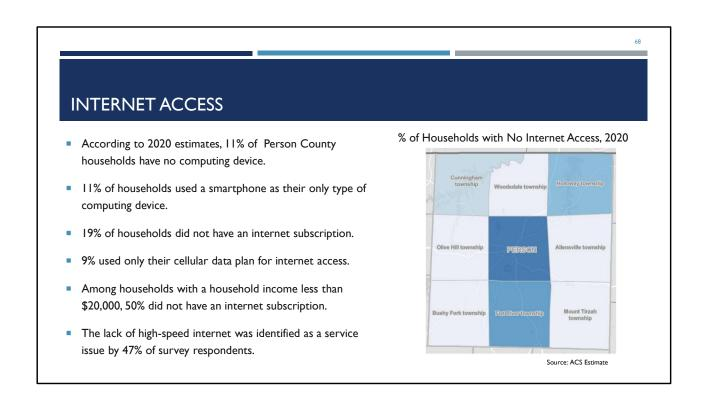
HOUSING ADEQUACY	
Among occupied housing units, both rented and own	ned, in 2020:
22% of were mobile homes.	Allensville township had the highest proportion (38%).
<ul><li>20% had been built before 1959.</li></ul>	Roxboro township had the highest proportion (30%).
I.2% had no telephone service.	Cunningham township had the highest proportion (5%).
<ul> <li>5% were heated with fuel oil, kerosene, coal, coke or other fuels</li> </ul>	Allensville township had the highest proportion (14%).
• 0.1% lacked complete plumbing or kitchen facilities.	Holloway township had the only unit without plumbing
	Flat River township had the only units without kitchen facilities.

Source: 2020 ACS Estimates

As noted earlier, housing was identified as in need of improvement by 21% of respondents, ranking 5<sup>th</sup> among 13 issues.

**Complete plumbing facilities**: Complete plumbing facilities include: (1) hot and cold piped water; (2) a flush toilet; and (3) a bathtub or shower. All three facilities must be located in the housing unit

**Complete kitchen facilities**: A unit has complete kitchen facilities when it has all of the following facilities: (a) cooking facilities (b) refrigerator; and (c) a sink with piped water.

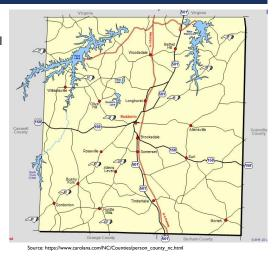



In this map, the darker colors indicate higher percentages.

Among Community Health Survey respondents, only 1.5% reported having no internet access. 50% reported using a smartphone as their primary means of accessing the internet.

TRANSPORTATION

- 44% of workers aged 16 and older traveled outside of Person County for work in 2020; an additional 2.3% travel outside of NC for work.
  - 82% drove alone to work, 8% carpooled
  - o 6% worked from home
  - 3% walked or used a taxi, motorcycle or other form of transportation
- The lack of transportation options was identified as an important service issue impacting quality of life in Person County by 30% of survey respondents in 2022.
- Unsafe, unmaintained roads were identified as an issue by 15% of respondents.





The darker the colors on the maps, the higher the numbers.

VOTING

As of August 2022, there were 27,581 registered voters in Person County:

36% registered Democrat

29% registered Republican

35% registered Unaffiliated

Males comprise 48% of the population and 43% of registered voters.

Black/African American residents comprise 26% of the population and 35% of registered voters.

79% of registered voters voted in the 2020 general election, higher than in Bladen County or NC as a whole (75%).

Source: NC State Board of Elections

## 2022 PERSON COUNTY COMMUNITY HEALTH ASSESSMENT PRIORITY SETTING SURVEY

By taking this short survey you will learn what residents identified earlier this year (through a community health survey) as the leading health problems, unhealthy behaviors, social issues, and service issues in our county. You will also be informed about the leading causes of death for Person Co. according to the most recent state data. Your input will help us narrow down the top 2-3 health priorities for the county for the next 4 years. The Community Health Assessment Team (consisting of community volunteers, as well as representatives from Cooperative Extension, the Health Dept., Person Family Medical Center, PCC, Roxboro Housing Authority, Person Co. Schools, Person Memorial Hospital, Person Co. Partnership for Children, Long Memorial UMC, and Vaya Health) appreciates your input! If you would like to get involved in helping address the priorities identified, call (336) 597-2204 x2277.

You <u>must be 18 or older</u> to complete the survey. You <u>must also live and/or work in Person County</u>. PLEASE ANSWER ALL OF THE QUESTIONS. IT IS THE ONLY WAY WE CAN USE THE SURVEY. THANKS!

* 1. Are you 18 or older?			
Yes (go to the next question)	No (please stop here)		
* 2. Do you live and/or work in Person County?			
Yes (go to the next question)	No (please stop here)		
* 3. In a recent survey, Person County residents identified what they felt were the <u>leading</u> <u>health problems</u> in the county. Those problems are listed below alphabetically (instead of according to how they ranked). Please let us know which <u>5</u> you think should be the county's highest priorities to address. <u>You must choose exactly 5 responses before you can move to the next question.</u>			
Accidental injuries NOT involving vehicles	Lung Disease		
Alzheimer's Disease	Mental Health		
Cancer	Obesity/Overweight		
Diabetes	Pre/Borderline Diabetes		
Heart Disease/Heart Attack	Stroke		
Infectious/Contagious Diseases	Substance Abuse		
Kidney Disease			

* 4. The recent survey also identified what residents felt were the county's <u>leading unhealthy</u>						
$\underline{\text{behaviors}}$ . These behaviors are listed alphabetically (instead of how they ranked). Which $\underline{5}$						
of these behaviors listed are of the most concern to you? You must choose exactly 5 responses						
before you can move to the next question.						
Alcohol abuse	Not going to the doctor for preventive check- ups/screenings					
Drug abuse	_					
Having unsafe sex	Poor eating habits					
Lack of exercise/poor physical fitness	Reckless/drunk driving					
Lack of parenting skills	Smoking/tobacco use					
Not getting immunizations to prevent disease	Suicide					
Not going to the dentist for a check-up/cleaning	Violent/angry behavior					
* 5. The survey also revealed <u>social issues</u> that were of concern to county residents. Those issues are listed below alphabetically (instead of how they ranked). Which $\underline{5}$ of these issues are of the most concern to you? <u>You must choose exactly 5 responses before you can move to the next question.</u>						
Animal control issues/rabies	Neglect and abuse					
Crime	Pollution (air, water, land)					
Disaster preparedness	Racism/discrimination					
Dropping out of school	Transportation options					
Gang activity	Unemployment/underemployment					
Homelessness	Unsafe schools					
Low income/poverty	Unsafe/unmaintained roads					
* 6. The survey also revealed <u>service issues</u> that were of concern to county residents. Those issues are listed below alphabetically (instead of how they ranked). Which <u>5</u> of these issues are of the most concern to you? <u>You must choose exactly 5 responses before you can move to the next question.</u>						
Affordability of health services	Lack of emergency housing (shelters)					
Affordability of housing	Lack of health care providers					
Availability of child care	Lack of/inadequate health insurance					
Availability of healthy food choices	Lack of recreational facilities					
Lack of access to high speed internet	Lack of senior living facilities					
Lack of counseling/mental health services/support groups	Lack of transportation options					
Lack of culturally appropriate services for minorities						

* 7. Listed here are Person County's <u>leading causes of death</u> for 2016-2020 according to the NC State Center for Health Statistics. They are listed alphabetically and not according to how						
		•				
they ranked (i.e. #1 cause, #2 c						
think should be of greatest concern and addressed in the county? You must choose exactly 5 responses before you can move to the next question.						
responses before you can move	to the next question.					
	All Other Unintentional Injuries (death due to falls, burns, choking, animal bites, drowning, occupational or recreational injuries, suffocation, or poisoning - this may include but is not limited to drug overdose deaths)					
Alzheimer's Disease	Alzheimer's Disease					
Cancer						
Chronic Liver Disease and Cirrho	Chronic Liver Disease and Cirrhosis					
Chronic Lower Respiratory Disease (emphysema, chronic bronchitis, asthma)						
Diabetes	Diabetes					
Heart Disease	Heart Disease					
Kidney Disease	Kidney Disease					
Pneumonia and Flu						
Septicemia (infection in the blood; sepsis)						
Stroke						
Suicide						
Unintentional Motor Vehicle Injury						
* 8. How do you describe yourself?						
Male	Female	Other				
* 9. How old are you?						
<u> </u>	50-59	80-85				
20-29	60-64	86 or older				
30-39	65-69					
<u>40-49</u>	70-79					
* 10. Are you an						
Elected Official	Appointed Official	Neither				

* 11. What do you consider your race? Please check only 1 answer.				
Asian (Indian, Pakistani, Japanese, Chinese, Korean, Vietnamese, Filipino/a) only				
Black/African American only				
Hispanic/Latino only				
Native American/American Indian/Alaska Native only				
Other race not listed here				
Pacific Islander (Native Hawaiian, Samoan, Guamanian/Chamorro) only				
Two or more races				
White only				
* 12. Are you of Hispanic, Latino, or Spanish origin?				
○ Yes ○ No				